
Over 40 Years of Manufacturing Excellence











CLASSIC HEADQUARTERS PRODUCTS - All products listed in this catalog are manufactured with our own proprietary tooling to ensure accurate, high quality products. All Classic Headquarters products are warranted for at least one year. Each is protectively and attractively packaged, most in color logo boxes, bagged with color header cards or color logo poly bag. Each is part number and description labeled with custom and logo labeling available. Classic Headquarters address or phone number are not included on any packaging. Authorized Dealers enjoy fast shipment of superior quality products, competitive pricing with volume discounts and free freight on shipped orders of \$2,000 or more.



A select line of high quality, faithful reproduction restoration and repair products for classic GM cars and trucks. Packaged in a color logo box or high print quality header card of distinctive design and colors. Pro Shop Series products display the GM Restoration Parts emblem and carry at least a full one year manufacturer warranty from your customer's date of purchase.



Numerous Classic Headquarters manufactured restoration products are Officially Licensed GM Restoration Parts. The GM Restoration Parts logo is printed on all licensed product packaging.

The GM Restoration Parts emblem is a registered trademark of General Motors and used under license to Classic Headquarters, Inc.



Classic Templates - Offering digitally generated full size GM Classic body, emblem, trim, and conversion mounting & placement templates and restoration appliques for dash instrument carriers.





Classic Suspension - A select Officially Licensed GM Restoration Parts line of high quality front end and suspension rebuild products from QS-9000 and ISO/TS-16944 certified OE manufacturers. Offering GM classic restorers an original appearance and exact fit replacement of the originals, all produced to modern safety and technical specifications.



WARNING - Products in this catalog can potentially expose you to chemicals including but not limited to lead, sulfer, nickel, chromium, vanadium, titainium, polyvinyl chloride and/or 4,4' methylenebis, (2 chloroanaline) which are known to the State of California to cause cancer and birth defects or other reproductive harm.

For more information go to www.P65Warnings.ca.gov

410 Athena Drive Athens, Georgia 30601 800-441-3866 • 800-220-8340 Fax sales@classicHQ.com www.classicHQ.com







63 GALAXIE OUARTER PANEL "FISHBONE" EMBLEMS, PAIR W/HARDWARE A

FIRST TIME AVAILABLE. NEW PROPRIETARY TOOLING FOR 2020. HIGHLY ACCURATE, CLEAN CASTING IN HIGH PURITY ALUMINUM AS USED BY ORIGINAL FORD OEM. NOT CHEAPER DIE-CAST "POT METAL", PURITY ALUMINUM'S CURRENT USES ARE IN AEROSPACE AND ELECTRONICS WHERE RESISTANCE TO CORROSION, AND HIGH STRENGTH ARE REQUIRED. TECHNICALLY CORRECT WITH BONDED MATTE BLACK COATING INSERTS. OFTEN CALLED CHEVRONS OR ORNAMENTS, EACH RH AND LH SET INCLUDES REQUIRED CORRECT TUBULAR TYPE RETAINERS FOR CORRECT STUD MOUNTING ATTACHMENT. SECURELY PACKAGED IN A COLOR LOGO BOX WITH FOAM. 63 GALAXIE ALL (EXC. WAGON)

FORD PART#: C3AZ-62290A76-A RH, C3AZ-62290A77- A LH, TUBULAR NUT 375480-S





63 FORD GALAXIE TRUNK MOLDING KIT, 3 PIECES AND HARDWARE△

FIRST TIME AVAILABLE. NEW PROPRIETARY TOOLING FOR 2019. ACCURATE REPRODUCTION ANODIZED ALUMINUM TRUNK LID MOLDING AND BOTH DIE CAST FILLER PIECES BETWEEN TRUNK LID AND TAIL LIGHT. ALL THREE PIECES HAVE MATCHED OF FINISH AS ORIGINAL. INCLUDES ALL MOUNTING HARDWARE: 6 TRUNK LID MOLDING CLIPS AND 6 CORRECT NUTS; 4 BARREL CLIPS FOR SIDE MOLDINGS.

63 GALAXIE ALL (EXC. WAGON)

FORD PART#: TRUNK MOLDING C3AZ-624512-A, RH FILLER C3AZ-6229312-A, LH FILLER C3AZ-6229313-A TRUNK LID CLIP C3AZ-6242527-A, NUT 376792-S, BARREL CLIP 373528-S

F-13363 Galaxie Trunk Molding Kit, 3 Pieces and Hardware 16 Pieces

Over 40 Years of Man<mark>u</mark>facturing Exce<mark>ll</mark>ence





63 FORD GALAXIE BACKBELT MOLDING SET, 3 PIECES A

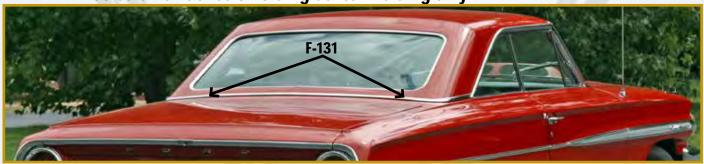
FIRST TIME AVAILABLE AS A COMPLETE SET. NEW PROPRIETARY TOOLING FOR 2020. SHOW QUALITY RH & LH DIE CAST HEAVY CHROME PLATED AS ORIGINAL. SUPERIOR FIT AND FINISH FROM ALL NEW TOOLING. ACCURATE CENTER MOLDING IN ORIGINAL THICKNESS POLISHED STAINLESS STEEL, TECHNICALLY CORRECT STAMPING. EXCELLENT FIT.
63 GALAXIE ALL FASTBACK

FORD PART#: RH SIDE C3AZ-63423A18, LH SIDE C3AZ-63423A19, CENTER 63AZ-63423A20

F-12963 Galaxie Backbelt Molding Set, 3 Pieces

F-129A 63 Galaxie Backbelt Side Moldings RH & LH, 2 Pieces

F-129B 63 Galaxie Backbelt Molding Center Molding Only





64 FORD GALAXIE BACKBELT MOLDING SET, RH &LH WITH HARDWARE ▲

FIRST TIME AVAILABLE. NEW PROPRIETARY TOOLING FOR 2019. ORIGINAL THICKNESS POLISHED STAINLESS STEEL GIVES THAT FACTORY ORIGINAL APPEARANCE ONLY HEAVYWEIGHT STAINLESS CAN ACHIEVE. TECHNICALLY CORRECT STAMPING. EXCELLENT FIT. USED ON ALL FASTBACKS, THE REAR BACKBELT MOLDING SEPARATES THE ROOF FROM THE QUARTER PANELS. ALL NEEDED MOUNTING HARDWARE INCLUDED.(AVAILABLE SEPARATELY).

64 GALAXIE ALL FASTBACK

FORD PART#: RIGHT BACKBELT MOLDING C4AZ-63423A20-A, LEFT BACKBELT MOLDING C4AZ-6423A21-A, CLIP C4AZ-6242527B, NUT 359606-S, WIRE CLIP C4AZ-63423A22

F-131..... 64 Galaxie Backbelt Molding Set, RH & LH With Mount Hardware F-134......64 Galaxie Backbelt Molding Molding Hardware (Only), 20 Pieces

FAX TOLL FREE 800-220-8340



Over 40 Years of Manufacturing Excellence





63 FORD GALAXIE BODY SIDE MOLDING KIT, 14 PIECES

FIRST TIME AVAILABLE. NEW PROPRIETARY TOOLING. FULL BODY MOLDING SET FOR FENDER, DOOR, AND QUARTER PANEL; BOTH SIDES. ACCURATE REPRODUCTION ANODIZED ALUMINUM, TECHNICALLY CORRECT WITH BONDED MATTE BLACK COATING INSERTS. ALL PIECES HAVE MATCHED OF FINISH AS ORIGINAL.

63 GALAXIE 2 DOOR

FORD PART#: FENDER RH C3AZ-6216003-A, LH C3AZ-6216004-A, UPPER DOOR RH C3AZ-6220932-A, LH C3AZ-6220933-A, DOOR HANDLE GUARD RH C3AZ-6220965-A, LH C3AZ-6220966-A, UPPER QUARTER PANEL RH C3AZ-6229068-A, LH C3AZ-6229069-A, QUARTER PANEL "C" MOLDING RH C3AZ-62291A24-A, LH C3AZ-62291A25-A, QUARTER PANEL LOWER RH C3AZ-6229076-A, LH C3AZ-6229077-A, LOWER DOOR RH C3AZ-6220878-A, LH C3AZ-6220879-A.

COMPLETE CLIP SET FOR BODY SIDE MOLDING KIT INSTALLATION. INCLUDES ALL CLIPS NEEDED AND REQUIRED NUTS AND SCREWS.

F-121 63 Galaxie Body side Molding Clip Kit, 100 Pieces



63-64 FORD GALAXIE BACK WINDOW MOLDING SET, 4 PIECES 🛦

NEW PROPRIETARY TOOLING FOR 2020, ORIGINAL THICKNESS POLISHED STAINLESS STEEL GIVES THAT FACTORY ORIGINAL APPEARANCE ONLY HEAVYWEIGHT STAINLESS CAN ACHIEVE. TECHNICALLY CORRECT STAMPING, EXCELLENT FIT.

63-64 GALAXIE ALL FASTBACK

FORD PART#: RH UPPER C3AZ-6342430-A, LH UPPER C3AZ-6342431-A, RH LOWER C3AZ-6342404-A, LH LOWER C3AZ-634205-A

F-12863-64 Galaxie Rear Window Molding Set, 4 Pieces

Over 40 Years of Manufacturing Excellence



63-64 "GALAXIE" GLOVE BOX DOOR EMBLEMA

ACCURATE, SUPERIOR QUALITY DIE-CAST AS ORIGINAL. SHOW QUALITY APPEARANCE WITH EXACTING SCRIPT DUPLICATION OF ORIGINAL. BRIGHTLY CHROMED SCRIPT ON BONDED BLACK DETAIL BACKGROUND. MOUNTS EASILY WITH CORRECT MOUNTING STUDS AND PLACEMENT. 63-64 GALAXIE ALL

FORD PART#: C3AZ-6204460-C

F-13563-64 Galaxie "Galaxie" Glove Box Door Emblem



63-64 GALAXIE "500 XL" GLOVE BOX DOOR EMBLEM▲

ACCURATE, SUPERIOR QUALITY DIE-CAST AS ORIGINAL. SHOW QUALITY APPEARANCE, HIGH POLISH HARD CHROME WITH CORRECT ORIGINAL COLOR INSERT BONDED DETAILS. MOUNTS EASILY WITH CORRECT MOUNTING STUDS AND PLACEMENT.

63-64 GALAXIE 500XL ALL

FORD PART#: C3AZ-6204460-A

F-13663-64 Galaxie "500 XL" Glove Box Door Emblem



63-64 GALAXIE "500" GLOVE BOX DOOR EMBLEM▲

FIRST TIME AVAILABLE. ACCURATE, SUPERIOR QUALITY DIE-CAST AS ORIGINAL. SHOW QUALITY APPEARANCE WITH HIGH POLISH HARD CHROME WITH CORRECT BONDED BLACK DETAILS. MOUNTS EASILY WITH CORRECT MOUNTING STUDS AND PLACEMENT.

63-64 GALAXIE 500 ALL

FORD PART#: C3AZ-6204460-B

F-13763-64 Galaxie "500" Glove Box Door Emblem



63 FORD GALAXIE "500" FUEL DOOR EMBLEM, SHOW QUALITY A

ACCURATE, SUPERIOR QUALITY DIE-CAST AS ORIGINAL, SHOW QUALITY APPEARANCE WITH HIGH POLISH CHROME AND CORRECT COLOR BONDED BLACK DETAILS. MOUNTS EASILY WITH CORRECT MOUNTING STUDS AND PLACEMENT.

63 GALAXIE ALL (EXC. WAGON) **FORD PART#: C3AZ-6405A72-A**

F-12563 Galaxie "500" Fuel Door Emblem, Show Quality



63 FORD GALAXIE "500 XL" FUEL DOOR EMBLEM, SHOW QUALITY A

ACCURATE, SUPERIOR QUALITY DIE-CAST AS ORIGINAL, SHOW QUALITY APPEARANCE WITH HIGH POLISH CHROME AND CORRECT ORIGINAL COLORS WITH BONDED BLACK DETAILS. MOUNTS EASILY WITH CORRECT MOUNTING STUDS AND PLACEMENT. 63 GALAXIE ALL (EXC. WAGON)

FORD PART#: C3AZ-6405A86-A

F-12663 Galaxie "500" Fuel Door Emblem, Show Quality



F-126



Over 40 Years of Manufacturing Excellence







69 FAIRLANE/TORINO SAIL PANEL EMBLEM/GILLS, 6 PIECE SET A

ALL NEW TOOLING FOR 2020. ACCURATE CLEAN CASTING WITH HEAVY CHROME AND BONDED MATTE BLACK COATING. PACKAGED IN A COLOR LOGO BOX.

69 FAIRLANE FASTBACK, 69 TORINO FASTBACK

FORD PARTS #: RH - C90B63517A56B, C90B63517A58B, C90B635276B, LH - C90B63517A57B, C90B63517A59B, C90B635277B.

F-190 69 Fairlane/Torino Sail Panel Emblem/Gills, 6 Piece Set



MORE PARTS TO COME FOR: FORD FAIRLANE, TORINO, GALAXIE, TRUCK AND MORE



Over 40 Years of Manufacturing Excellence



67-72 FORD TAILGATE LOWER MOLDING CLIP WITH RIVETA

ACCURATE REPRODUCTION INJECTION MOLDED PLASTIC CLIP, INCLUDES MOUNTING RIVET. SEVEN CLIPS REQUIRED PER MOLDING.

PACKAGED WITH A COLOR LOGO HEADER CARD.

67-72 FORD F-100, F-250

FORD PART: C7TZ-99407A12-C

F-14067-72 Ford Tailgate Lower Molding Clip With Rivet, Each

F-141......67-72 Ford Tailgate Lower Molding Clips W/ Rivets, Set (7)



67-68 FORD TRUCK BODY SIDE MOLDING CLIP WITH RIVET△

ACCURATE REPRODUCTION INJECTION MOLDED PLASTIC CLIP FOR 1-1/2" BODY SIDE MOLDINGS, INCLUDES MOUNTING RIVET. SHORT BEDS REQUIRES 28 CLIPS, LONG BEDS 32 CLIPS.

PACKAGED WITH A COLOR LOGO HEADER CARD.

67-68 FORD F-100, F-250 FORD PART : C7TZ-129318-A

F-14267-68 Ford Truck Side Molding Clip W/ Rivet, Each

F-14367-68 Short Bed Side Molding Clips W/ Rivets, Set (28)

F-143A 67-68 Long Bed Side Molding Clips W/ Rivets, Set (32)



67-72 FORD TRUCK REAR CAB MOLDING CLIP WITH RIVET 🛆

ACCURATE REPRODUCTION INJECTION MOLDED PLASTIC CLIP REAR CAB MOLDINGS, INCLUDES 1/8" RIVET.

PACKAGED WITH A COLOR LOGO HEADER CARD.

67-72 FORD F-100, F-250, F-350 FORD PART : C8TZ-8140248-A

F-14467-72 Ford Truck Rear Cab Molding Clip W/ Rivet, Each

F-14567-72 Ford Truck Rear Cab Molding Clips W/ Rivets, Set (7)



73-79 FORD LOWER SIDE MOLDING CLIP WITH RIVET A

ACCURATE REPRODUCTION INJECTION MOLDED PLASTIC CLIP FOR RACE TRACK LOWER BODY SIDE MOLDINGS, INCLUDES 1/8" RIVET.

PACKAGED WITH A COLOR LOGO HEADER CARD.

73-79 FORD F-100, F-250, F-350, E-100, 78-79 BRONCO

FORD PART: D2SZ-6520818-A

F-14673-79 Ford Truck Body Side Molding Clip W/ Rivet, Each

F-147......73-79 Ford Truck Body Side Molding Clip W/ Rivet, Set (20)









Over 40 Years of Manufacturing Excellence

69 CAMARO TACHOMETERS FOR ALL MODERN **IGNITION SYSTEMS INCLUDING LS MOTORS**











R-150

PRO SHOP



R-151 Restoration Parts

Series

PRO SHOP

Restoration Parts

R-153

PRO SHOP Series

R-152



Restoration Parts







69 CAMARO TACHOMETERS- ALL IGNITION SYSTEMS (EXC. MSD) 🛕

NEW PROPRIETARY TOOLING. ACCURATE REPRODUCTIONS. COLORS, FONTS AND SPACING ON DIALS ARE FACTORY CORRECT, UNLIKE OTHERS. DOES NOT HAVE A VISABLE NEEDLE STOP LIKE OTHERS. INCLUDES STEEL FACE PLATE SUPPORT UNLIKE OE AND OTHERS. THESE ALL NEW TACHOMETERS ARE MADE FOR ALL IGNITIONS: POINTS, HEI OR ELECTRONIC CONVERSION. (MSD REQUIRES A FILTER). LS MOTOR CONVERSION NO PROBLEM THIS TACH WILL WORK FOR THAT TOO JUST, FLIP THE SWITCH UNDER THE FACE PLATE BEFORE INSTALLATION OF TACHOMETER. PACKAGED IN A COLOR LOGO BOX.

Officially Licensed GM Restoration Parts.

69 CAMARO 30<mark>7, 327,</mark> 350, LS CONVERSION

GM PART #: 6469381

R-150 69 Camaro 5,000 Redline 7,000 Tachometer

69 CAMARO 3<mark>96/3</mark>2<mark>5HP,</mark> 39<mark>6/35</mark>0HP, LS CONVERSION

GM PART #: 6469382

R-151......<mark>.. 69 Camaro 5</mark>,500 **Redline 7,000 Ta<mark>chome</mark>ter**

69 CAMARO EARLY 302, 396/375HP, LS CONVERSION

GM PART #: 6469383

R-152 69 Camaro 6,000 Redline 7,000 Tachometer

69 CAMARO LATE 302, LS CONVERSION

GM PART #: 6469384

R-153 69 Camaro 6,000 Redline 8,000 Tachometer

Over 40 Years of Manufacturing Excellence



Restoration Parts

PRO SHOP

R-801

66-72 ROUND BOW-TIE MIRROR, WITH MOUNT KITA

OUTSTANDING NEW TOOLING REPRODUCTION. BRIGHT HARD SHOW QUALITY CHROME WITH DEEPLY EMBOSSED BOW-TIE EMBLEM AS ORIGINAL. CORRECT RIBBED BASE. SUPERIOR QUALITY MATERIALS AND CAREFUL CONSTRUCTION TO PRECLUDE MIRROR 'FLOP'. TWO YEAR WARRANTY. INCLUDES MOUNTING BRACKET, GASKET AND MOUNTING SCREWS (PICTURE NOT TO SCALE) LH OR RH, SOLD EACH. PACKAGED IN A LOGO BOX.



67 CAMARO, 66-72 NOVA, 66-68 CHEVELLE, 66-68 EL CAMINO, 66-68 FULL SIZE CHEVY, 66-72 CHEVY TRUCK

GM PART #: 674501

R-801 66-72 Round Bow-Tie Mirror with Mount Kit



NEW PROPRIETARY TOOLING FOR 2019. CORRECT DAY/NIGHT MIRROR WITH POLISHED STAINLESS STEEL BACK. INCLUDES "GUIDE" STAMPING AND CORRECT GRAY SURROUND.

PACKAGED IN A COLOR LOGO BOX.

69 CAMARO, 70-72 NOVA, 64 CHEVELLE, 62-67 FULL SIZE CHEVY, 67-69 FIREBIRD, 61-69 FULL SIZE PONTIAC.

GM PART #: 911366

R-721...... 61-72 GM 10" Inner Rear View Mirror



68-72 GM INNER REAR VIEW MIRROR BRACKET 1

NEW FOR 2019 PROPRIETARY TOOLING. MIRROR SUPPORT MATTE FINISH AS ORIGINAL WITH CORRECT MOUNTING HOLES. PACKAGED WITH A COLOR LOGO HEADER CARD. 68-69 CAMARO, 68-70 CHEVELLE 2 DOOR (EXC. EL CAMINO & WAGON), 68-69 CHEVELLE SEDAN, 71-72 MALIBU, 71-72 MONTE CARLO,

68-70 NOVA SEDAN, 71-72 NOVA 4 DOOR, 68-69 FIREBIRD.

GM PART #: 8752692

R-722 68-72 GM Inner Rear View Mirror Bracket



69 CAMARO DASH CLUSTER BULB HOLDER PLATES, PAIRA

PROPRIETARY TOOLING. ACCURATE STAMPED STEEL REPRODUCTION, PLATED AND PAINTED SEMI-GLOSS BLACK.

PACKAGED PAIR WITH A COLOR LOGO HEADER CARD.

GM PART #: 6482854

R-155 69 Camaro Dash Bulb Holder Plates, Pair

69 CAMARO DASH CLUSTER LAMP LENS PLATES, PAIRA

PROPRIETARY TOOLING. ACCURATE REPRODUCTION STAMPED STEEL WITH CORRECT BLACK AND WHITE PAINT. INCLUDES GREEN LENS.
PACKAGED PAIR WITH A COLOR LOGO HEADER CARD.
69 CAMARO

GM PART #: 6482855

R-156 69 Camaro Dash Lamp Lens Plates, Pair







Over 40 Years of Manufacturing Excellence





67-71 MANUAL SHIFTER BOOT, WITH CONSOLE, 2ND DESIGN 🗥

EXCELLENT QUALITY HEAVY RUBBER REPRODUCTION. FOR ALL 4 SPEED WITH CONSOLE OPTION. THE 2ND DESIGN WAS INTRODUCED IN 1969, PRIMARILY FOR NOVA AND WAS USED AS THE GM SERVICE REPLACEMENT FOR THE 67-68 CAMARO EVER SINCE.

PACKAGED WITH A COLOR LOGO HEADER CARD.

68-71 NOVA, 67-68 CAMARO, 67 FIREBIRD

GM PART #: 3974526

R-241 67-71 Manual Shifter Boot, With Console, 2nd Design



67-68 CAMARO 3 & 4 SPEED SHIFT BOOT WITH CONSOLE, OE ...

FIRST TIME AVAILABLE. NEW REPRODUCTION OF THE ORIGINAL GM FACTORY INSTALLED MANUAL SHIFTER BOOT FOR WITH CONSOLE APPLICATIONS. THIS IS THE STYLE INSTALLED ON THE ASSEMBLY LINE, NOT THE SERVICE REPLACEMENT BOOT (NOVA). OE QUALITY, NEW TOOLING, HEAVY MOLDED RUBBER REPRODUCTION FOR 67-68 3 & 4 SPEED WITH CONSOLE OPTION. PACKAGED WITH A COLOR LOGO HEADER CARD.

GM PART #: 3893873

R-242 67-68 Camaro 3 & 4 Speed Shifter Boot With Console, OE Design



R-242

67-71 MANUAL SHIFT BOOT RETAINER, WITH CONSOLE A

HEAVY GAUGE STAMPED STEEL SHIFTER BOOT RETAINER. ACCURATE PLATED REPRODUCTION. PACKAGED WITH A COLOR LOGO HEADER CARD. 67-68 CAMARO, 68-71 NOVA, 67 FIREBIRD

GM PART #: 3893877

W-256 67-71 Manual Shift Boot Retainer, With Console



67-71 MANUAL SHIFT BOOT, WITHOUT CONSOLE 🗘

OE QUALITY TEXTURED HEAVY RUBBER REPRODUCTION AS ORIGINAL. FOR ALL 4 SPEED WITHOUT CONSOLE CARS. SHOW QUALITY

PACKAGED WITH A COLOR LOGO HEADER CARD. 67-68 CAMARO, 68-71 NOVA, **GM PART #: 3893853**

R-240..... 67-71 4 Speed Shifter Boot, Show Quality



67-74 FLOOR SHIFTER REINFORCEMENT RING

HEAVY STAMPED STEEL RING REINFORCES FLOOR FOR MOUNTING AUTOMATIC SHIFTER OR 3&4 SPEED SHIFT BOOT RETAINER (THESE RINGS ARE NOT INSTALLED ON ANY MANUFACTURERS REPRODUCTION FLOOR PAN). RING WELDS TO BOTTOM SIDE OF FLOOR. PACKAGED WITH A COLOR LOGO HEADER CARD. 67 CAMARO WITH FLOOR SHIFT.

67-68 CAMARO 4 SPEED, 68-74 NOVA WITH FLOOR SHIFT, 67-69 FIREBIRD WITH FLOOR SHIFT.

GM PART #: N/A

W-48267-74 Floor Shifter Reinforcement Ring

Over 40 Years of Manufacturing Excellence



60-69 BUCKET SEAT BACK RUBBER STOPPER, OE▲

TECHNICALY CORRECT FOR THE MOST DEMANDING RESTORATION. ORIGINAL HARD COMPOUND SEAT STOPPERS WITH STEEL TAB INSERTS. EACH INCLUDE CORRECT GM PART NUMBER AS ORIGINAL. SCREWS INCLUDED. EVEN THE SMALLEST DETAILS ARE JUDGED. PACKAGED AS A PAIR WITH A COLOR LOGO HEADER CARD.

Officially Licensed GM Restoration Parts.

67-69 CAMARO, 64-68 CHEVELLE, 62-68 CHEVY II, 64-65 EL CAMINO, 60-68 CORVAIR, 67-69 FIREBIRD.

GM PART #: 4406843, 7712535

W-387A..... 60-69 With Steel Inserts, Screws, OE Pair

60-69 BUCKET SEAT BACK RUBBER STOPPER▲

CORRECT HEIGHT HARD COMPOUND BUMPERS WITH STEEL TAB INSERTS. SCREWS INCLUDED.

PACKAGED AS A PAIR WITH A COLOR LOGO HEADER CARD. 67-69 CAMARO, 64-68 CHEVELLE, 62-68 CHEVY II, 64-65 EL CAMINO, 60-68 CORVAIR, 67-69 FIREBIRD.

GM PART #: 4406843, 7712535

W-387 60-69 With Steel Inserts, Screws, Pair



67-69 F-BODY DOOR BUMPERS, CORRECT WITH TEXT, PAIR▲

ACCURATE REPRODUCTION. INJECTION MOLDED DOOR BUMPER, CORRECT HOLE DIAMETER, SIZE AND TEXT "7192 DH".600" X 1.070", .800 TALL. VERY HARD TO FIND GOOD ORIGINALS, ADD THAT LAST LITTLE DETAIL TO MAKE THE CAR CONCOURSE CORRECT.

PACKAGED WITH A COLOR LOGO HEADER CARD.

67-69 CAMARO, 67-69 FIREBIRD

GM PART #: 7637192

R-530...... 67-69 F-Body Door Bumpers, Correct with Text, Pair R-530-1..... 67-69 F-Body Door Bumper, Correct with Text, Bulk

GM GLOVE BOX DOOR STOP BUMPER

ACCURATE REPRODUCTION OF ORIGINAL BUMPER ATTACHES TO END OF GLOVE BOX DOOR ARM. PACKAGED WITH A COLOR LOGO HEADER CARD. 67-69 CAMARO, 62-68 CHEVY II, 69-79 NOVA, 65-68 CORVAIR, 64-65 CHEVELLE, 67-76 FULLSIZE CHEVY, 70-77 VEGA, MONZA, 55-57 CHEVY, 61-63 CUTLASS, 70-77 ASTRE, 76-78 SUNBIRD, 67-69 FIREBIRD.

GM PART #: 4566397

R-280...... GM Glove Box Door Stop Bumper

67-69 F-BODY DOOR JAMB WELT RETAINERS, PAIR

CORRECT REPRODUCTION OF ORIGINAL DOOR JAMB EDGE WELTING CLIPS, REPLACES MISSING OR BROKEN ORIGINALS. PACKAGED WITH A COLOR LOGO HEADER CARD.

67-69 CAMARO, 67-69 FIREBIRD.

GM PART #: FISHER BODY SUPPLIED

R-319 67-69 F-Body Door Jamb Welt Retainers, Pair, Correct









Over 40 Years of Manufacturing Excellence

arters Inc.



67-68 F-BODY PEDAL SUPPORT

OUR PROPRIETARY TOOLING. AUTHENTIC REPRODUCTION PEDAL SUPPORT FOR AUTOMATIC OR MANUAL PEDALS. HEAVY GAUGE STEEL STAMPING AS ORIGINAL.

PACKAGED WITH A COLOR LOGO HEADER CARD. 67-68 CAMARO, 67-68 FIREBIRD GM PART #: 3918739

W-010 67-68 F-Body Pedal Support

69 F-BODY / 69-74 X - BODY PEDAL SUPPORT 🗘

OUR PROPRIETARY TOOLING. AUTHENTIC REPRODUCTION PEDAL SUPPORT FOR AUTOMATIC OR MANUAL PEDALS. HEAVY GAUGE STEEL STAMPING AS ORIGINAL.

PACKAGED WITH A COLOR LOGO HEADER CARD.

69 CAMARO, 69-74 NOVA, 71-74 VENTURA GM PART #: 3950064 / 3972008 / 3999496

W-011...... 69 F-Body / 69-74 X - Body Pedal Support



67-69 F-BODY PEDAL SUPPORT ROD SET▲

FAITHFUL REPRODUCTION PEDAL SUPPORT RODS FOR AUTOMATIC OR MANUAL PEDAL SUPPORT.

PACKAGED WITH A COLOR LOGO HEADER CARD.

67-68 CAMARO, 67-68 FIREBIRD

GM PART #: OUTER 3893813, INNER FRONT 3893811,

INNER REAR 3909149



W-010A 67-68 F-Body Pedal Support Rod Set W-011A 69 F-Body Pedal Support Rod Set, Weld in, Pair



STOP LIGHT SWITCH RETAINER A

ACCURATE REPRODUCTION. CLIP IS CORRECT DIAMETER FOR PROPER AND EASY INSTALLATION OF BRAKE LIGHT SWITCH. FOR ALL 1/2" DIAMETER SWITCHES. PACKAGED WITH A COLOR LOGO HEADER CARD. 70-81 CAMARO, 71-77 CHEVELLE, 71-79 NOVA, 71-77 FULL SIZE CHEVY, 79-84 CHEVY TRUCK, 77-81 CORVETTE, 70-81 FIREBIRD. GM PART #: 1361699

R-203...... Stop Light Switch Retainer





67-69 F-BODY COUPE REAR ARMREST MOUNTING BRACKET SETA

OUR PROP<mark>RIET</mark>ARY TOOLING. ACCURATE REPROD<mark>UCTION OF ORIGINALS. USED ON COUPES WITH FOLD DOWN REAR SEAT AND 67 COUPE WITH DELUXE INTERIOR. WELD OR RIVET TO INNER QUARTER PANEL. TWO REQUIRED PER SIDE.</mark>

PACKAGED IN SET OF 4 WITH A COLOR LOGO HEADER CARD.

67-69 CAMARO, 67-69 FIREBIRD GM PART # N/A

R-740 67-69 Coupe Rear Armrest Mounting Bracket Set, (4)

Over 40 Years of Manufacturing Excellence



64-81 HEATER CORE SEALS WITHOUT A/CA

DENSE, FORM FITTING MOLDED REPRODUCTION AS ORIGINAL, SEALS HEATER CORE TUBES TO FIREWALL OPENING.

PACKAGED WITH A COLOR LOGO HEADER CARD.

68-69 CAMARO (EXC. 396), 70-81 CAMARO, 68-72 NOVA (EXC. 396), 73-79 NOVA, 73-79 X-BODY, 68-72 CHEVELLE, 68-72 EL CAMINO 68-81 FIREBIRD.

GM PART #: 3929024

R-320...... 68-81 Heater Core Seal Without A/C (2" Core)

67-68 CAMARO (EXC. 396), 64-67 CHEVELLE, 64-67 EL CAMINO, 64-70 FULLSIZE CHEVY, 68 NOVA (EXC. 396), 67-68 FIREBIRD, 64-67 A-BODY.

GM PART #: 9776917

R-321 64-68 Heater Core Seal Without A/C (2-1/2" Core)



NEW PROPRIETARY TOOLING FROM ORIGINAL NOS GM SAMPLE. CORRECT DENSE FOAM MOLDED REPRODUCTION AS ORIGINAL. SEALS UN-USED SMALL BLOCK HEATER CORE TUBE OPENING TO FIREWALL. PACKAGED WITH A COLOR LOGO HEADER CARD. 67-69 CAMARO 396, 427, 68-72 NOVA 396, 427.

GM PART #: 3906094

R-322 67-72 Heater Core Seal Big Block Camaro & X-Body W/O A/C





REAR FRONT

67-79 HEATER CORE SEAL WITH A/C 🗥

NEW PROPRIETARY TOOLING. MOLDED RUBBER FORM FITTING SEAL AS ORIGINAL. SEALS HEATER CORE TUBES TO FIREWALL OPENING.

PACKAGED WITH A COLOR LOGO HEADER CARD.

67-69 CAMARO, 68-79 NOVA, 67-69 FIREBIRD, 73-79 BUICK APOLLO, 76-79 BUICK SKYLARK, 73-79 OLDSMOBILE OMEGA, 71-79 PONTIAC VENTURA.

GM PART #: 3889484

R-323...... 67-79 Heater Core Seal With A/C

38-92 TRANSMISSION LINKAGE GROMMET / BUSHING A

ACCURATE REPRODUCTION. INJECTION MOLDED BUSHING, USED ON ALMOST ALL GM COLUMN SHIFT CARS AND TRUCKS ALSO USED ON 69 UP WITH LOCKING STEERING. I.D. .500", O.D. .625" THICKNESS .190": **GM PART #: 3975131**

W-913B..... 38-92 GM Transmission Linkage Grommet / Bushing





SHIFT CABLE INSTALLATION KIT, 3 PIECES

CORRECT CLIPS FOR MOUNTING SHIFTER CABLE. PACKAGED IN A COLOR LOGO POLY BAG. 68-72 CAMARO, 68-72 CHEVELLE, 68-72 ELCAMINO,

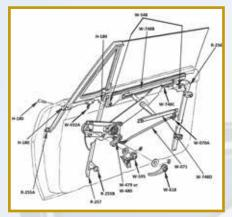
GM PART #: 3950176

H-177..... Shift Cable Instalation Kit, 3 Pieces













67 F-BODY DOOR FRONT VERTICAL WINDOW TRACKS

OUR OWN PROPRIETARY TOOLING. HEAVY GAUGE STAMPED STEEL WINDOW TRACKS WITH CORRECT PLATING. INCLUDES INNER AND OUTER POLISHED STAINLESS STEEL TRIM AS ORIGINAL. PACKAGED EACH WITH A COLOR LOGO HEADER CARD. 67 CAMARO, 67 FIREBIRD.

GM PART #: FRONT RH - 7653715, LH - 7653716

R-257L 67 F-Body Door Front Vertical Window Track, LH Front R-257R..... 67 F-Body Door Front Vertical Window Track, RH Front

67 F-BODY DOOR REAR VERTICAL WINDOW TRACKS

PROPRIETARY TOOLING. HEAVY GAUGE STAMPED STEEL WINDOW TRACKS WITH CORRECT PLATING. FIT AND FUNCTION AS ORIGINAL. INCLUDES ADJUSTABLE MOUNTING BRACKETS AS ORIGINAL. PACKAGED EACH WITH A COLOR LOGO HEADER CARD. 67 CAMARO, 67 FIREBIRD.

GM PART #: REAR RH - 7653715, LH - 7653716

R-256L..... 67 F-Body Door Rear Vertical Window Track, LH Rear R-256R 67 F-Body Door Rear Vertical Window Track, RH Rear



70-73 CAMARO TAIL LIGHT WIRING SMALL CLIP, PAIR 1

SPRING STEEL CLIP ATTACHES TO TAIL LIGHT HOUSING TO HOLD BULB WIRING. WILL WORK ON MANY GM CARS KEEPING WIRING OUT OF HARMS WAY. ACCURATE REPRODUCTION, PLATED. PACKAGED WITH A COLOR LOGO HEADER CARD.

70-73 CAMARO, MANY GM CARS AFTER 70

GM PART #: N/A

W-017...... 70-73 Camaro Tail Light Wiring Clip, Pair (Small)



70-81 REAR SPRING SHACKLE BOLT AND NUT A

ACCURATE REPRODUCTION IN ORIGINAL HIGH GRADE STEEL, HEAT TREATED FOR HARDNESS. CORRECT LENGTH AND SHOULDER DESIGN. INCUDES NUT. BLACK OIL FINISH. 70-81 CAMARO, 70-81 FIREBIRD.

GM PART #: 3886997

W-269 70-81 Rear Spring Shackle Bolt and Nut

Over 40 Years of Manufacturing Excellence



67 F-BODY VENT WINDOW HARDWARE KIT A

CORRECT HARDWARE TO MOUNT VENT GLASS ASSEMBLY TO DOOR. KIT INCLUDES: LONG & SHORT SCREWS, CHROME NUT WITH LARGE WASHER, PLASTIC WASHER, CHROME BOLT AND LOWER STUD NUT. 6 PIECES, ONE REQUIRED PER DOOR, FITS EITHER LH OR RH. PACKAGED EACH WITH A COLOR LOGO HEADER CARD. 67 CAMARO, 67 FIREBIRD.

GM PART #: N/A

H-180 67 Vent Window Frame Assembly Hardware Kit



OUR OWN PROPRIETARY TOOLING. CORRECT HARDWARE LONG SCREWS, CHROME PLATED ONE REQUIRED PER DOOR. REPLACE OFTEN RUSTY OR DIS-COLORED FOR BOTH DOORS. PACKAGED PAIR WITH A COLOR LOGO HEADER CARD. 67 CAMARO, 67 FIREBIRD.

GM PART #: N/A

H-180A..... 67 Vent Window Frame Screws, Pair



H-180

62-67 CHEVY II CLUTCH FRAME SIDE BRACKET 🛕

ACCURATE, QUALITY REPRODUCTION OF ORIGINAL. CORRECT GAUGE STAMPED STEEL WITH CORRECT WELDED NUTS. BLACK EDP COATED FINISH.

PACKAGED WITH A COLOR LOGO HEADER CARD. 62-67 CHEVY II / NOVA.

GM PART #: 3792365

R-454 62-67 Chevy II Clutch Frame Side Bracket



70-81 WINDSHIELD WASHER SPRAY NOZZLESA

SUPERIOR REPRODUCTION WASHER NOZZLES WITH CORRECTLY POSITIONED MOUNTING TAB AND FINISH. PACKAGED AS A PAIR WITH A COLOR LOGO HEADER CARD. 70-81 CAMARO.

GM PART #: 3976377

R-405...... 70-81 Camaro Washer Spray Nozzle, Pair


AIR CONDITIONING RELAY WITH "DELCO REMY" TEXT

SUPERIOR REPRODUCTION. CORRECT STYLE ROUNDED CASE WITH STAMPED SCRIPT "DELCO REMY". MOUNTING BRACKET INCLUDES STAMPED "858" NUMERALS. ACCURATE FINISH PLATING. PACKAGED EACH IN A COLOR LOGO CHIPBOARD BOX. 73-75 CAMARO, 69-70 FULLSIZE WITH AUTO TEMP, 71-74 FULLSIZE W/O AUTO TEMP, 73-75 CHEVELLE, 75 NOVA, 70-72 & 77-78 CORVETTE, 76-77 BLAZER.

Officially Licensed GM Restoration Parts.

GM PART #: 1115858

W-784A Air Conditioning Relay With "Delco Remy" Text







Over 40 Years of Manufacturing Excellence





SMALL BLOCK CHEVROLET ENGINE OIL DIPSTICKS

EXACT REPRODUCTION. STAMPED STEEL ZINC PLATED DIPSTICK CORRECT CURVED HANDLE, TEXT AND FILL LINES AS OEM.

PACKAGED WITH A COLOR LOGO HEADER CARD.

 $69\text{-}75~\mathsf{CAMARO},\, 69\text{-}75~\mathsf{CHEVELLE},\, 69\text{-}75~\mathsf{NOVA}\,\, 69\text{-}75~\mathsf{FULL}\,\, \mathsf{SIZE},\, 69\text{-}72~\mathsf{TRUCK}.$

GM PART #: 3951576

R-654...... 69-75 Small Block Oil Dipstick, OE 1st Design

EXACT REPRODUCTION. STAMPED STEEL ZINC PLATED DIPSTICK CORRECT CURVED HANDLE WITH GREEN PLASTIC TIP, TEXT AND FILL LINES AS OEM. NO DIMPLE IN HANDLE AS GM SERVICE REPLACEMENT.

PACKAGED WITH A COLOR LOGO HEADER CARD.

69-75 CAMARO, 69-75 CHEVELLE, 69-75 NOVA 69-75 FULL SIZE, 69-72 TRUCK.

GM PART #: 3951576

R-655...... 69-75 Small Block Oil Dipstick, OE 2nd Design, Green Tip



SMALL BLOCK CHEVROLET ENGINE OIL DIPSTICK TUBES **A**

EXACT REPRODUCTION. STAMPED STEEL ZINC PLATED UPPER DIPSTICK TUBE. 6 1/2" FROM SHOULDER TO TOP.

PACKAGED WITH A COLOR LOGO HEADER CARD.

67-79 CAMARO, 65-79 CHEVELLE, 65-79 NOVA, 75-79 FULLSIZE CHEVY, 75-76 CORVETTE 1ST DESIGN, 68-72 CHEVY/GMC TRUCK.

GM PART #: 3876870

R-672 65-79 Small Block Oil Upper Dipstick Tube

EXACT REPRODUCTION. STAMPED STEEL EDP PLATED LOWER DIPSTICK TUBE. PACKAGED WITH A COLOR LOGO HEADER CARD. 69-79 CAMARO, 65-79 CHEVELLE, 65-79 NOVA, 56-79 CORVETTE, 68-70 CHEVY/GMC TRUCK.

GM PART #: 3951600

R-673 56-79 Small Block Oil Lower Dipstick Tube



SMALL BLOCK ENGINE OIL DIPSTICKS & TUBE KITSA

QUALITY KIT CONTAINING ALL 3 EXACT REPRODUCTIONS: STAMPED STEEL ZINC PLATED DIPSTICK CORRECT CURVED HANDLE, TEXT AND FILL LINES AS OE. STAMPED STEEL ZINC PLATED UPPER DIPSTICK TUBE. 6-1/2" FROM SHOULDER TO TOP, CORRECT ORIGINAL CONTOUR, TRANSITION FROM THICK TO THIN IN MIDDLE OF TUBE. STAMPED STEEL EDP PLATED LOWER DIPSTICK TUBE.

PACKAGED WITH A COLOR LOGO HEADER CARD.

69-75 CAMARO, 69-75 CHEVELLE, 69-75 NOVA 69-75 FULL SIZE, 69-72 TRUCK.

GM PART #: DIPSTICK 3951576, UPPER TUBE 3876870, LOWER TUBE 3951600

R-680...... 69-75 Small Block Oil Dipstick Kit, 1st Design, 3 Pieces R-681...... 69-75 Small Block Oil Dipstick Kit, 2nd Design, 3 Pieces

Over 40 Years of Man<mark>u</mark>facturing Exce<mark>ll</mark>ence



CORRECT IGNITION COIL BRACKETS, OE ...

PROPRIETARY TOOLING. OEM THICKNESS STAMPED STEEL. EXACT FIT, SUPERIOR WORKMANSHIP. COIL BRACKETS INCLUDES CORRECT SHOULDERED RETAINING SCREW AS ORIGINAL. EACH BRACKET HAS CORRECT ANGLE TO ENSURE PROPER FITMENT, CLEAR ZINC PLATED. ALL APPLICATIONS ARE FROM PRE 1972 GM PARTS MANUALS. LATER GM BOOKS ADD OLDER APPLICATIONS DUE TO SUPPERSEDED PART NUMBERS.

PACKAGED WITH A COLOR LOGO HEADER CARD.

67-68 CORVETTE 427, 69 CORVETTE 427 WITH T. IGN., 70-72 CORVETTE 454, 67 CAMARO 327 2BBL., 68-69 CAMARO 307, 327, 350, 396 EXC. COWL HOOD, 70-72 CAMARO EXC. Z-28, 68 CHEVY II 327 EXC. HP, 69-74 NOVA V-8, 68 CHEVELLE 327 EXC HP., 69-72 CHEVELLE, 71-72 MONTE CARLO, 68-70 FULLSIZE CHEVY EXC PG, 71-72 FULLSIZE CHEVY EXC 400 & 454, 68-72 CHEVY TRUCK EXC TILT.

GM PART #: 1970344

R-145 Coil Bracket 25 Degree With Bolt, Correct

67 CAMARO 327 4BBL., 69 CAMARO 302 & 350 WITH COWL HOOD, 70-72 CAMARO Z-28, 68 CORVETTE EXC 427, 69 CORVETTE EXC T IGN. & 427, 70-72 CORVETTE 350, 66-67 CHEVY II & CHEVELLE 327 EXC HP.

GM PART #: 1966876

R-146 Coil Bracket 35 Degree With Bolt, Correct

68 CAMARO 302, 69 CAMARO 302 WITHOUT COWL HOOD, 68 NOVA & CHEVELLE 327 SP H/PERF.

GM PART #: 1971011

R-147..... Coil Bracket 30 Degree With Bolt, Correct

67 F-BODY FAN SHROUD BRACKET, OE▲

NEW PROPRIETARY TOOLING FOR 2020. CORRECT SQUARE WELD IN 5/16-18 NUT, EPOXY PAINTED BRACKET INCLUDES MOUNTING HARDWARE CLIPS AND TWO PLATED REPLACEMENT STYLE (REPLACES GM 3899880) LOWER SHROUD CLIPS.

PACKAGED WITH A COLOR LOGO HEADER CARD. 67 CAMARO, 67 FIREBIRD

GM PART #: 3893831

R-302....... 67 F-Body Fan Shroud Bracket, OE With/J-Nuts, Clips

68-69 F-BODY FAN SHROUD BRACKET, OEA

CORRECT EPOXY PAINTED BRACKET INCLUDES MOUNTING HARDWARE NUTS AND TWO PLATED REPLACEMENT STYLE (REPLACES GM 3899880) LOWER SHROUD CLIPS. PACKAGED WITH A COLOR LOGO HEADER CARD. 68-69 CAMARO, 68-69 FIREBIRD. GM PART #: (68-69) 3938612

W-112 68-69 Except 69 BB Camaro, With/J-Nuts, Clips











Over 40 Years of Manufacturing Excellence

55-67 SMALL BLOCK CRANKCASE VENT TUBE ASSEMBLY 🛦

PROPRIETARY TOOLING. OEM THICKNESS STAMPED STEEL. EXACT FIT, SUPERIOR WORKMANSHIP. CRANKCASE VENT ASSEMBLY INCLUDES: VENT CAP WITH WASHER & SEAL, GASKET AND BOLT. PACKAGED WITH A COLOR LOGO HEADER CARD.


GM PART #: PART OF ENGINE ASSEMBLY

R-140 55-67 SB Crankcase Vent Tube with Gasket and Bolt

HARD TO FIND CORRECT OIL RESISTANT FIBER CRANKCASE VENT ASSEMBLY GASKET, FOR ALL SMALL BLOCK ENGINES 55-67. PACKAGED IN COLOR LOGO POLY BAG.

R-141..... 55-67 SB Crankcase Vent Tube Gasket Only







CORRECT 11 BLADE ALTERNATOR FANS A

PROPRIETARY TOOLING. OEM THICKNESS STAMPED STEEL. EXACT FIT, SUPERIOR WORKMANSHIP. BOTH FANS WERE FACTORY INSTALLED FROM 1968 TO 1970 PLEASE RESEARCH FOR CORRECT APPLICATION. THERE ARE MANY OPINIONS AS TO WHICH IS CORRECT FOR SPECIFIC NEED. PACKAGED WITH A COLOR LOGO HEADER CARD, 68-69 ALL GM

GM PART #: 1969488

R-301 68-69 Correct Alternator Fan With Hook

69-70 ALL GM

GM PART #: 1966990

R-300...... 69-70 Correct Alternator Fan Without Hook



SB VALVE COVER TWO SLOT PLUG WIRE RETAINER SET 🛦

FIRST TIME AVAILABLE! HIGH QUALITY AUTHENTIC TWO SLOT PLUG WIRE RETAINER AS ORIG<mark>INAL. (LATER REP</mark>LACEMENTS ARE 3 SLOT). SET INCLUDES FOUR RETAINERS, WITH STAMPED "AR" TEXT, SILVER CAD PLATING WITH BLACK COATED ENDS AS ORIGINAL.

PACKAGED WITH A COLOR LOGO HEADER CARD. 67 CAMARO, 64-67 CHEVELLE, AND OTHER EARLY SB CHEVY APPLICATIONS PRIOR TO 1969 **GM PART #: 3900494**

W-972 Small Block Valve Cover Plug Wire Retainer Set (4)

Over 40 Years of Manufacturing Excellence



69-70 302/350 TIMING CHAIN COVER 8" BALANCER▲

FAITHFUL REPRODUCTION IN OEM THICKNESS STAMPED STEEL INCLUDES CORRECT TIMING TAB WITH "A O R" MARKINGS WELDED TO COVER AS ORIGINAL. NOT A LOW QUALITY GENERIC AFTERMARKET COVER. EDP COATED BLACK.

PACKAGED IN A LOGO BOX.

69-70 CAMARO, 69-70 NOVA 69-70 CHEVELLE, 69-70 FULLSIZE CHEVY, 69-70 CORVETTE.

GM PART #: 3946870

R-260...... 69-70 302/350 Timing Chain Cover, 8" Balancer



66-70 BIG BLOCK TIMING CHAIN COVER 7" BALANCER 4

FAITHFUL REPRODUCTION IN OEM THICKNESS STAMPED STEEL INCLUDES CORRECT TIMING TAB WITH "A O R" MARKINGS WELDED TO COVER AS ORIGINAL. THERE ARE SMALL, BUT IMPORTANT DIFFERANCES BETWEEN THE YEARS. ONLY THE 66 COVER HAS A PROVISION FOR A BOLT TO GO THROUGH THE OIL PAN TO TIMING COVER. 66 & 67-68 HAVE NO PROVISION FOR LOCATING DOWL PINS. 69-70 HAS DOWL PIN HOLES. NOT A LOW QUALITY GENERIC AFTERMARKET COVER. EDP COATED BLACK. PACKAGED IN A LOGO BOX.

67-70 CAMARO, 68-70 NOVA 66-70 CHEVELLE, 66-70 FULLSIZE CHEVY, 65-70 CORVETTE.

GM PART #: 3882820, 3935443

R-263...... 66 Big Block Timing Chain Cover, 7" Balancer R-264..... 67-68 Big Block Timing Chain Cover, 7" Balancer R-265..... 69-70 Big Block Timing Chain Cover, 7" Balancer



66-70 BIG BLOCK TIMING CHAIN COVER 8" BALANCER▲

FAITHFUL REPRODUCTION IN OEM THICKNESS STAMPED STEEL INCLUDES CORRECT TIMING TAB WITH "A O R" MARKINGS WELDED TO COVER AS ORIGINAL. THERE ARE SMALL, BUT IMPORTANT DIFFERANCES BETWEEN THE YEARS. ONLY THE 66 COVER HAS A PROVISION FOR A BOLT TO GO THROUGH THE OIL PAN TO TIMING COVER. 66 & 67-68 HAVE NO PROVISION FOR LOCATING DOWL PINS. 69-70 HAS DOWL PIN HOLES. NOT A LOW QUALITY GENERIC AFTERMARKET COVER. EDP COATED BLACK. PACKAGED IN A LOGO BOX.

67-70 CAMARO, 68-70 NOVA 66-70 CHEVELLE, 66-70 FULLSIZE CHEVY, 65-70 CORVETTE.

GM PART #: 3885054, 3935444

R-266...... 66 Big Block Timing Chain Cover, 8" Balancer R-267...... 67-68 Big Block Timing Chain Cover, 8" Balancer

R-268...... 69-70 Big Block Timing Chain Cover, 8" Balancer





<u>Classic Headquarters</u>

Over 40 Years of Manufacturing Excellence



67 STANDARD CAMARO HEADLAMP BEZELS 🗥

HIGH QUALITY ACCURATE REPRODUCTIONS. POLISHED ANODIZED OF GAUGE ALUMINUM WITH BLACK. PACKAGED IN A COLOR LOGO BOX.

Officially Licensed GM Restoration Parts.

GM PART #: RH - 3886613, LH - 3886614

W-151A..... Camaro Standard Bezel, RH W-151B Camaro Standard Bezel, LH

W-151 Camaro Standard Bezels, Pair







67-68 CAMARO HEADLAMP BEZEL SCREW SET 🛦

CORRECT BLACK OXIDE SCREW FOR MOUNTING HEADLAMP BEZELS. KIT MOUNTS BOTH SIDES.

GM PART #: N/A

H-120 67-68 Camaro Std. Headlamp bezel Screw Set (6) Pcs. H-121..... 67-68 Camaro RS Headlamp bezel Screw Set (8) Pcs.

67 STANDARD CAMARO UPPER GRILLE MOLDING 🛦

SUPERIOR QUALITY REPRODUCTION. CORRECT ORIGINAL THICKNESS POLISHED ANODIZED ALUMINUM STAMPING WITH QUALITY BONDED MATTE BLACK COATING. PACKAGED, BUBBLE SLEEVED AND COLOR LOGO BOXED.

Officially Licensed GM Restoration Parts.



GM PART #: 3891691

W-489 67 Camaro Standard Upper Grille Molding

67 STANDARD CAMARO LOWER GRILLE MOLDING A

SUPERIOR QUALITY REPRODUCTION, CORRECT ORIGINAL THICKNESS POLISHED ALUMINUM STAMPING WITH QUALITY BONDED MATTE BLACK COATING. PACKAGED, BUBBLE SLEEVED AND COLOR LOGO BOXED.

Officially Licensed GM Restoration Parts.





GM PART #: 3891692

......67 Camaro Standard Lower Grille Molding W-490

<u>Classic Headquarters</u>





PRO SHOP



68 CAMARO STANDARD HEADLAMP BEZELS 🗥

SUPERIOR QUALITY, ACCURATE REPRODUCTIONS, POLISHED STAMPED OF GAUGE ALUMINUM WITH MATTE BLACK AS Restoration Parts ORIGINAL. PACKAGED IN A COLOR LOGO BOX. Officially Licensed GM Restoration Parts.

GM PART #: RH - 3914770, LH - 3914769

W-569A 68 Camaro Standard Headlamp Bezel, RH W-569B 68 Camaro Standard Headlamp Bezel, LH W-569 68 Camaro Standard Headlamp Bezel, Pair

67-68 CAMARO HEADLAMP BEZEL NUT SET

WHITE PLASTIC, BARREL TYPE NUTS.

FOR STANDARD OR RALLYSPORT, 68 CHEVELLE.

GM PART #: 3899847

W-560 Headlamp Bezel Nut Set (8) Pieces







68 CAMARO STANDARD GRILLE MOLDINGS A

SUPERIOR QUALITY REPRODUCTIONS. CORRECT ORIGINAL THICKNESS POLISHED ALUMINUM STAMPINGS WITH QUALITY BONDED BLACK-OUT COATING, CORRECTLY SPACED AND PLATED MOUNTING STUD CLIPS. PACKAGED, BUBBLE SLEEVED AND COLOR LOGO BOXED.

Officially Licensed GM Restoration Parts. **GM PART #: UPPER, 3914771, LOWER, 3914773**

W-48768 Camaro Standard Upper Grille Molding W-48868 Camaro Standard Lower Grille Molding

GM Restoration Parts PRO SHOP

68 CAMARO STANDARD GRILLE MOUNTING KIT A

ALL FUNCTIONAL HARDWARE TO MOUNT A 68 STANDARD GRILLE.

GM PART #: 3899847

H-15268 Camaro Standard Grille Mounting Kit



68 CAMARO STANDARD GRILLE MOUNT BRACKETS

ACCURATE REPRODUCTION OF ORIGINAL SIDE BRACKETS NEVER INCLUDED WITH GM SERVICE PART GRILLE. STAMPED COATED STEEL. PACKAGED AS PAIR WITH NEEDED RIVETS.

GM PART #: 3919180

W-695......68 Camaro Standard Grille Brackets, Pr.



67-68 RALLYSPORT CAMARO UPPER GRILLE MOLDING

SUPERIOR QUALITY REPRODUCTION. CORRECT, ORIGINAL THICKNESS POLISHED ANODIZED ALUMINUM STAMPING, QUALITY BONDED MATTE BLACK COATING AND CORRECTLY SPACED AND PLATED MOUNTING STUD CLIPS. PACKAGED BUBBLE SLEEVED AND COLOR LOGO BOXED. Officially Licensed GM Restoration Parts.





GM PART #: 3898139

W-413 67-68 RS Upper Grille Molding

67-68 RALLYSPORT CAMARO LOWER GRILLE MOLDING

ACCURATE, QUALITY REPRODUCTION. CORRECT, ORIGINAL THICKNESS POLISHED ANODIZED ALUMINUM STAMPING WITH QUALITY BONDED MATTE BLACK COATING. PACKAGED BUBBLE SLEEVED AND COLOR LOGO BOXED. **Officially Licensed GM Restoration Parts**.





GM PART #: 3898420

W-414 67-68 RS Lower Grille Molding



W-150A W-150B

67-68 RS CAMARO HEADLAMP BEZELA

HIGH QUALITY, ACCURATE REPRODUCTIONS.
POLISHED ANODIZED OE GAUGE ALUMINUM WITH
BONDED MATTE BLACK AS ORIGINAL.
PACKAGED IN A COLOR LOGO BOX.

Officially Licensed GM Restoration Parts.

GM PART #: RH - 3898150, LH - 3898149

W-150 67-68 RS Headlight Bezels, Pair W-150A 67-68 RS Headlight Bezel, RH W-150B 67-68 RS Headlight Bezel, LH

Over 40 Years of Manufacturing Excellence



67-68 CAMARO RALLYSPORT HEADLAMP DOOR MOLDINGS

ORIGINAL THICKNESS AND MATERIAL.
BRIGHT POLISHED ANODIZED ALUMINUM EDGE
WITH QUALITY BONDED MATTE BLACK ACCENT.
PLASTIC SLEEVED AND COLOR LOGO BOXED.

Officially Licensed GM Restoration Parts.

GM PART #: RH - 3919156, LH - 3919155

W-424 67-68 RH RS Headlamp Door Molding W-425 67-68 LH RS Headlamp Door Molding



67 CAMARO RS HEADLAMP DOOR COVERSA

NOT AVAILABLE ELSEWHERE. HIGH QUALITY REPRODUCTION 67 ONLY RS HEADLAMP DOOR COVER WITH EQUAL HEIGHT HORIZONTAL AND VERTICAL EGGCRATE DESIGN. (68 RS DOORS AND CENTER GRILLES HAVE RAISED HORIZONTAL EDGES TO ALLOW THE 68 STYLE CHROME ACCENT TRIM APPLICATION.) CLEAN INJECTION MOLDING, ORIGINAL HEAVY WEIGHT. QUALITY WORKMANSHIP. PACKAGED WITH A COLOR LOGO HEADER CARD.

GM PART #: RH - 3919064, LH - 3919063

W-925 67 RS Door Cover, LH Black W-924 67 RS Door Cover, RH Black



68 CAMARO RS HEADLAMP DOOR COVERS

ACCURATE REPRODUCTION 68 ONLY RS HEADLAMP DOOR COVERS WITH HORIZONTAL RIBS HIGHER THAN VERTICALS. AVAILABLE WITH OR WITHOUT TECHNICALLY CORRECT GILDED CHROME ACCENT APPLIED TO TRIM. CLEAN INJECTION MOLDING, ORIGINAL HEAVY WEIGHT. QUALITY WORKMANSHIP IN THE USA.

PACKAGED WITH A COLOR LOGO HEADER CARD.

W-923 68 RS Door Cover, LH Black PRO SHOP

W-922 68 RS Door Cover, RH Black

W-921 68 RS Door Covers, Pair, Chrome

H-178..... 67-68 RS Door Mounting Screw Set, 8 Pieces



67-68 CAMARO RS DOOR BUMPERS, PAIR A

CORRECT MOLDED FOAM RS DOOR CUSHIONS INCLUDES CORRECT RIBBED APPEARANCE. INCLUDED WITH CLASSIC HEADQUAARTERS RS DOOR ASSEMBLIES AND RS SYSTEM KITS. PACKAGED WITH A COLOR LOGO HEADER CARD. 67-68 CAMARO RS

GM PART #: 3903461

W-537 67-68 RS Door Bumpers, Pair





Camaro Grilles

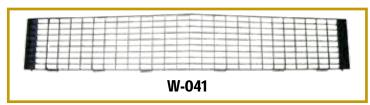
67 CAMARO STANDARD CENTER GRILLEA

ACCURATE, INJECTION MOLDED REPRODUCTION FROM PROPRIETARY TOOLING. FLAT EGG CRATE DESIGN AS ORIGINAL. 67 CAMARO.

GM PART #: 3891693

W-040 67 Standard Center Grille

W-040



67 CAMARO RALLYSPORT CENTER GRILLEA

NEVER BEFORE AVAILABLE! ALL 67 RALLYSPORT CAMARO USED THIS STYLE FRONT GRILLE WITH HORIZONTAL AND VERTICAL RIBS OF EQUAL HEIGHT. (EGG CRATE) (MATCHING RS HEADLAMP DOOR COVERS AVAILABLE W-924 RH, W-925 LH).

GM PART #: 3919060

W-041 67 RS Center Grille

68 CAMARO STANDARD CENTER GRILLE▲

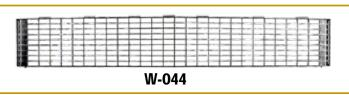
ACCURATE, INJECTION MOLDED REPRODUCTION FROM PROPRIETARY TOOLING.

68 STD CAMARO.

GM PART #: 3914772

W-042 68 Standard Center Grille





68 CAMARO RALLYSPORT CENTER GRILLE (WITH CHROME)

ACCURATE, INJECTION MOLDED REPRODUCTION FROM PROPRIETARY TOOLING. TECHNICALLY CORRECT. ALL 68 RALLYSPORT OPTIONED CAMARO USED THIS STYLE FRONT GRILLE FEATURING A GILDED SILVER EDGE ON THE HORIZONTAL RIBS. (UNLIKE THE 67 RS FLAT EGGCRATE, THE HORIZONTAL RIBS ARE HIGHER THAN THE VERTICALS TO ALLOWAPPLICATION OF THE CHROME EDGE). (MATCHING CHROME EDGED RS HEADLAMP DOOR COVERS AVAILABLE [W-921PAIR]. 68 RS CAMARO.

GM PART #: 3919060

W-044 68 RS Center Grille With Chrome

W-043

68 CAMARO RALLYSPORT CENTER GRILLE (BLACK)▲

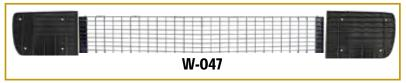
ACCURATE, INJECTION MOLDED REPRODUCTION FROM PROPRIETARY TOOLING. SAME AS W-044 BUT WITHOUT GILDED SILVER HORIZONTAL RIBS. MATCHES GM REPLACEMENT 67-68 RS GRILLE 3919060. (MATCHING BLACK RS HEADLAMP DOOR COVERS [W/O CHROME EDGE] AVAILABLE [W-922 RH, W-923 LH]. 68 RS CAMARO.

GM PART #: 3919060

W-043 68 RS Center Grille, Black, Without Chrome

Over 40 Years of Manufacturing Excellence

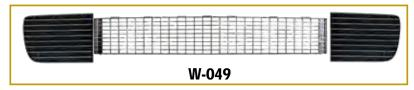




67 RS CAMARO GRILLE & HEADLAMP DOOR SET 🛦

FIRST TIME AVAILABLE. TRUE FACTORY 67 RS GRILLE AND RS DOOR SET FAITHFULLY REPRODUCED WITH EQUAL HEIGHT HORIZONTAL AND VERTICAL RIBS (EGG CRATE). SET INCLUDES A CENTER GRILLE WITH RH AND LH HEADLAMP DOOR COVERS.

W-047 67 RS Camaro Grille & Door Cover Set (3 pcs)



68 RS CAMARO GRILLE & HEADLAMP DOOR SET \Lambda

ACCURATE REPRODUCTIONS. 68 ONLY RS WITH HORIZONTAL RIBS HIGHER THAN VERTICALS. AVAILABLE WITH OR WITHOUT CORRECT GILDED CHROME ACCENT APPLIED TO HORIZONTAL RIBS. INCLUDES A CENTER GRILLE WITH MATCHING RH AND LH HEADLAMP DOOR COVERS.

W-049 68 RS Camaro Grille & Door Cover Set, Chrome (3 pcs)

W-048 68 RS Camaro Grille & Door Cover Set, Black (3 pcs)

69 CAMARO RALLYSPORT CENTER GRILLE MOLDING

MANUFACTURED UNDER LICENSE ENTIRELY IN THE USA BY THE ORIGINAL OE MANUFACTURER FROM THE ORIGINAL GM TOOLING REFURBISHED IN 2019. CLEAN ONE PIECE DIE CAST INCLUDES

333333

W-691

PRO SHOP

ORIGINAL CAST GM PART # WITH SHOW QUALITY HEAVY CHROME. INSTALLATION NUTS INCLUDED. PACKAGED IN A LOGO DOUBLE WALL BOX.

GM Restoration Parts

PRO SHOP

Officially Licensed GM Restoration Parts.

GM PART #: 3958637



70 CHEVELLE GRILLE MOLDING KIT, 8 OR10 PIECES 🗥

COMPLETE SUPERIOR QUALITY REPRODUCTION SET OF ALL POLISHED STAINLESS TRIM PIECES FROM OUR OWN PROPRIETARY TOOLING. USE (10) PIECES FOR MALIBU OR (8) FOR SS GRILLES. EXPERT STAMPING ELIMINATES THE WRINKLES AND RELIEF CUTS FOUND IN OTHER REPRODUCTIONS, ORIGINAL THICKNESS. HIGHLY POLISHED EXACT SHAPE AND DIMENSIONALLY CORRECT. PACKAGED IN PLAIN BOX WITH LOGO LABEL.

70 CHEVELLE, 70 EL CAMINO


W-038 **GM PART #: PART OF ASSEMBLY** W-038 70 Chevelle, El Camino, Grille Molding Kit, (10 pieces)





<u>Classic Headquarters</u>

Over 40 Years of Manufacturing Excellence



69 CAMARO RS INNER HEADLAMP CHROME DOORS

HIGH QUALITY, EXCEPTIONALLY CLEAN, ACCURATE CASTINGS. CHROME PLATED AS ORIGINAL. PACKAGED SECURELY IN MOLDED STYRENE FOAM AND COLOR LOGO BOXED.

| Mestoration Parts | Pa Officially Licensed GM Restoration Parts.

GM PART #: RH - 3958006, LH - 3958005

PRO SHOP Series

W-579 RS Inner Headlamp Doors, Chrome Pair W-579A RH RS Inner Headlamp Door, Chrome W-579B LH RS Inner Headlamp Door, Chrome



69 RS OUTDOOR HEADLAMP DOOR COVERS

ACCURATE FIT, DIE CAST WITH BLACK PRIMER COATING FOR EASY FINISHING AND PAINTING. PACKAGED WITH STUD PROTECTING DENSE FOAM AND A COLOR LOGO HEADER CARD. 69 CAMARO RS.

GM PART #: RH - 3958004, LH - 3958003

W-102A 69 RH Outer Headlamp Door W-102B 69 LH Outer Headlamp Door



69 CAMARO OUTER RS DOOR HARDWARE, BOTH DOORS 🗥

CORRECT MOUNTING HARDWARE FOR ATTACHING OUTER RS DOOR TO INNER DOOR, PRIMERED BLACK FOR FINAL PAINT.

PRO SHOP

H-118..... 69 Camaro Outer RS Door Hardware, Both Doors

69 CAMARO STANDARD HEADLAMP BEZELS-WITH CHROME TRIMA

ACCURATE REPRODUCTION WITH CORRECT FINISH. BRIGHT CHROME & BLACK MATTE DIE-CAST TRIM. PACKAGED IN A COLOR LOGO BOX.

Officially Licensed GM Restoration Parts.

GM PART #: RH - 3962902, LH - 3962901

W-492 69 Camaro Standard With Chrome Trim, RH W-493 69 Camaro Standard With Chrome Trim, LH

W-755 69 Camaro Standard With Trim, Pair





69 CAMARO STANDARD HEADLAMP **BEZELS - WITHOUT CHROME TRIM**

ACCURATE REPRODUCTION WITH CORRECT FINISH.

PACKAGED IN A COLOR LOGO BOX.

Officially Licensed GM Restoration Parts. GM PART #: RH - 3935928, LH - 3935927

Restoration Parts PRO SHOP **

W-601 69 RH Standard Without Chrome Trim W-602 69 LH Standard Without Chrome Trim

www.ClassicHQ.com

Classic Headquarters

Over 40 Years of Manufacturing Excellence



69 CAMARO HEADLAMP BEZEL MOUNTING A

CORRECT HARDWARE FOR MOUNTING HEADLAMP BEZELS. ONE SET MOUNTS BOTH SIDES.

PACKAGED IN A COLOR LOGO POLY BAG.

GM PART #: N/A

H-122 69 Camaro Std. Headlamp Bezel Screw Set (6) Pcs.

H-123 69 Camaro Std. Headlamp Bezel U-Nut Set (6) Pcs.



69 CAMARO UPPER GRILLE STIFFENER A

UPPER GRILLE STIFFENER FOR ALL 69 STANDARD OR RS CAMARO REPLACES ORIGINAL EXACTLY, ORIGINAL HEAVYWEIGHT STAMPING,



EXACT DIMENSIONS AND HOLE SPACING. PLASTIC SLEEVED AND PACKAGED WITH A COLOR LOGO HEADER CARD. 69 CAMARO.

GM PART #: 3949707

W-107 69 Camaro Upper Grille Stiffener





69 CAMARO GRILLE MOUNTING A

CORRECT HARDWARE FOR MOUNTING COMPLETE (STANDARD OR RS) GRILLE OR UPPER STIFFENER ONLY. PACKAGED IN A COLOR LOGO POLY BAG. GM PART #: N/A

H-154 69 Camaro Grille Mounting Kit, (30) Pieces.

H-155 69 Camaro Upper Grille Stiffener Mounting Kit (18) Pcs.

70-73 CAMARO HEADLAMP BEZELS A

SUPERIOR QUALITY REPRODUCTIONS. CORRECT ORIGINALTHICKNESS, HIGHPOLISHANODIZEDALUMINUM OE GAUGE STAMPINGS. EXACT FIT. RH AND LH PAIR. PACKAGED IN A COLOR LOGO BOX.

Officially Licensed GM Restoration Parts.

GM PART #: RH - 3962944, LH - 3962943

W-746 70-73 Camaro Headlamp Bezels, Pair

W-746A 70-73 RH Headlamp Bezel

W-746B..... 70-73 LH Headlamp Bezel PRO SHOP



Series





Over 40 Years of Manufacturing Excellence

arters Inc.



SEALED BEAM RETAINER (1" WIDTH)

SHOW QUALITY REPRODUCTION, CORRECT RING WIDTH. IN ORIGINAL HIGH POLISH STAINLESS MATERIAL. PACKAGED WITH A COLOR LOGO HEADER CARD. 1ST DESIGN - CHEVROLET: 67-69 CAMARO, 62-69 CHEVY II. PONTIAC: 55-57 ALL, 70-75 FIREBIRD. OLDSMOBILE: 49-55 ALL.

W-770 Sealed Beam Retainer (1") With Oval Hole, Each



2ND DESIGN - CHEVROLET: 70-75 CAMARO, 70-75 NOVA, 70 MONTE CARLO, 71-72 CHEVELLE, 71-75 VEGA, 62-72 CHEVY TRUCK, 55-57 CORVETTE, 55 CHEVY (1ST DESIGN) 41-54 CHEVY. PONTIAC: 71-75 GRAND PRIX, 71-75 VENTURA, 73-74 LEMANS, 73-74 GRAND AM. OLDSMOBILE: 49-55 ALL. BUICK: 73-74 APOLLO.

GM PART #: 1ST 5950248 / 2ND 5950248

W-770A GM Sealed Beam Retainer (1") With Notch, Each



74-81 HEADLAMP SEALED BEAM RETAINER A

NEW TOOLING. SHOW QUALITY REPRODUCTION SEALED BEAM RETAINER FITS LH OR RH. IN ORIGINAL HIGH POLISH STAINLESS MATERIAL.

PACKAGED WITH A COLOR LOGO HEADER CARD. 74-81 CAMARO, 75-78 NOVA, 73-77 CHEVELLE, 76-77 EL CAMINO, 76 FIREBIRD, 73-80 GM TRUCK WITH ROUND LAMPS. GM PART #: 5964574

R-697 74-81 GM Sealed Beam Retainer, LH or RH



67-81 SEALED BEAM CAPSULE BUCKETS A

PROPRIETARY TOOLING, STAMPED STEEL, EDP COATED. (NOTE: THE 69 RS CAMARO USES A RH ON THE LH AND VICE VERSA). PACKAGED WITH A COLOR LOGO HEADER CARD. 67-69 CAMARO, 68-73 NOVA, 70 MONTE CARLO.

GM PART #: RH - 924535, LH - 5957684

W-698..... 67-73 Headlamp Sealed Beam Bucket, RH W-699..... 67-73 Headlamp Sealed Beam Bucket, LH



70-73 CAMARO, 71-72 CHEVELLE

GM PART #: RH - 5961886, LH - 5961887

W-988 70-73 Camaro, 71-72 Chevelle Sealed Beam Bucket, RH W-989 70-73 Camaro, 71-72 Chevelle Sealed Beam Bucket, LH



74-81 CAMARO, 75-78 NOVA, 73-77 CHEVELLE, 76-77 EL CAMINO, 76 FIREBIRD, 73-80 GM TRUCK WITH ROUND LAMPS.

GM PART #: 5964577

R-698...... 74-81 Headlamp Sealed Beam Bucket, LH or RH

Over 40 Years of Manufacturing Excellence Over 40 Years of Manufacturing Excellence Over 40 Years of Manufacturing Excellence



SEALED BEAM RETAINER SCREW SET **A**

CORRECT FLAT HEAD SELF TAPPING SCREWS FOR MOUNTING SEALED BEAM RETAINER TO SEALED BEAM BUCKET. PACKAGED IN A COLOR LOGO POLY BAG. MOST ALL CARS AND TRUCKS. GM PART #: 5947955

H-117..... Sealed Beam Retainer Screw Set, 6 Pieces





67-73 CAMARO SEALED BEAM BUCKET MOUNTING SETS

CORRECT HARDWARE SETS TO MOUNT SEALED BEAM BUCKET INTO HEADLAMP HOUSING. PACKAGED WITH A COLOR LOGO HEADER CARD.

GM PART #'S: 924561 SCREW, 5953006 NUT, 5953168 SPRING 67-68 CAMARO.

W-785A 67-68 Camaro Sealed Beam Bucket Mounting Set, 10 pcs

GM PART #'S: 9432523 SCREW, 3921446 NUT, 5953168 SPRING

69 CAMARO.

W-785B..... 69 Camaro Sealed Beam Bucket Mounting Set, 10 pcs

GM PART #'S: 9432523 SCREW, 3921446 NUT, 3945882 SPRING

70-73 CAMARO.

W-785C..... 70-73 Camaro Sealed Beam Bucket Mounting Set, 10 pcs

67-74 HEADLAMP CAPSULE SPRINGS

EXACT REPRODUCTION OF ORIGINAL INSURES PROPER FIT AND ADJUSTMENT UNLIKE GENERIC REPLACEMENTS.

PACKAGED IN A COLOR LOGO POLY BAG.

67-69 CAMARO, 62-74 NOVA, 70 MONTE CARLO.

GM PART #: 5953168

W-785 67-74 Headlamp Capsule Spring, Each

GM PART #: 3945882, 342684

70-73 CAMARO, 71-72 MONTE CARLO

W-785E 70-73 Headlamp Capsule Spring, Each





CAMARO HOOD CATCH RELEASE MECHANISMA

SUPERIOR QUALITY TO OTHERS AVAILABLE, CORRECT GAUGE, DARK GRAY PHOSPHATE PLATING. NO MANUFACTURER EMBOSSING.

FINEST AVAILABLE!

Officially Licensed GM Restoration Parts.

W-434	67 Standard Hood Release
W-433	68 Standard Hood Release
W-435	67-68 RS Hood Release
W-432	69 Std & RS Hood Release

W-535 70-73 Rally Sport Hood Release





GM PART #: 3891606



GM PART #: 3919087



GM PART #: 3903463, 3921811



GM PART #: 3947609



GM PART #: 3974516



67-81 CAMARO HOOD SAFETY LATCHA

SUPERIOR QUALITY REPRODUCTION FROM PROPRIETARY TOOLING. HOOD SAFETY LATCH IS PROPERLY PRE-ASSEMBLED FOR EASY INSTALATION, ASSEMBLY INCLUDES LOCK PLATE, PILOT BOLT, SPRING, RETAINER AND JAMB NUT. PACKAGED WITH A COLOR LOGO HEADER CARD. 67-81 CAMARO, WILL WORK FOR 69 CHEVELLE

GM PART #: LOCK PLATE 3891682, SPRING 3857882, BOLT 3857883, RETAINER 3857884

W-829 Camaro Hood Safety Latch

STAINLESS STEEL HOOD SAFETY LATCH SPRINGA

PACKAGED WITH A COLOR LOGO HEADER CARD. 67-81 CAMARO, 68-72 CHEVELLE, 65-68 FULL SIZE CHEVY

GM PART #: 3857882

W-730 GM Hood Safety Latch Spring, Stainless



Over 40 Years of Manufacturing Excellence Land Land Land



W-035

70-72 CHEVELLE HOOD SAFETY CATCH

SUPERIOR QUALITY TO THE OTHERS AVAILABLE. CORRECT GAUGE, HARDENED BOLT AND JAMB NUT. DARK GRAY PHOSPHATE PLATING. SPRING AND CUP PAINTED BLACK. ASSEMBLED PACKAGED WITH A COLOR LOGO HEADER CARD. 70-72 CHEVELLE, 70-72 MONTE CARLO, 70-72 EL CAMINO

GM PART #: 367493, 3963342, PLATE 367493, SPRING 3857882, BOLT 3857883. RETAINER 3857884

W-03570-72 Chevelle Hood Safety Catch, Without Spring W-035A70-72 Chevelle SS & Monte Carlo Hood Safety Catch







FIREWALL WIRING GUTTER WITH SCREWS

ACCURATE REPRODUCTION WITH CORRECT EXTERIOR FINISH AND ELONGATED MOUNTING HOLES. INCLUDES CORRECT SIZE, PLATED MOUNTING SCREWS.
PACKAGED WITH A COLOR LOGO HEADER CARD. 67-69 CAMARO, 65-70 ALL.

GM PART #: 3884327

W-160 65-70 Firewall Gutter, Black, With Screws



70-72 CAMARO FIREWALL WIRING GUTTER WITH SCREWS

ACCURATE REPRODUCTION WITH CORRECT EXTERIOR FINISH AND ELONGATED MOUNTING AND TCS RELAY HOLES. INCLUDES CORRECT SIZE, PLATED MOUNTING SCREWS. PACKAGED WITH A COLOR LOGO HEADER CARD. 70-72 CAMARO ALL.

GM PART #: 6262621

R-190 70-72 Camaro Firewall Gutter, Black, With Screws

68-69 CROSSRAM AIR CLEANER DECAL

THE AIR CLEANER DECAL GM SHOULD HAVE MADE! FOR USE WITH TWO CARB FACTORY CROSSRAM INTAKE SYSTEMS. A PROPERLY TUNED AND SET-UP CROSSRAM EQUIPPED 302 WILL PUT THIS HP OUT, NO QUESTION! PACKAGED WITH A COLOR LOGO HEADER CARD. 69 CAMARO.

Officially Licensed GM Restoration Parts.

GM PART#: WE WISH...

W-260E..... Decal 302 Turbo 465 HP Crossram



CAMARO HOOD CATCH SUPPORT BRACKET \Lambda

ACCURATE, HEAVY WEIGHT STAMPING FROM OE GAUGE HEAVY STOCK AS ORIGINAL, UNLIKE OTHERS. EDP COATED BLACK. PACKAGED WITH A COLOR LOGO HEADER CARD.

GM PART #: 3938693

W-218..... 67-68 Hood Lock Catch Support

GM PART #: 3937531

W-220 69 Hood Lock Catch Support



W-759





65-69 OE QUALITY HOOD HINGES 🛦

ORIGINAL GAUGE MATERIAL. ACCURATELY STAMPED FROM HIGH STRENGTH STEEL. QUALITY HEAVY CONSTRUCTION WITH HARDENED PIVOT POINTS, TECHNICALY CORRECT APPEARANCE. OE QUALITY. GRAY PHOSPHATE PLATED.

PACKAGED WITH A COLOR LOGO HEADER CARD. 67-69 CAMARO, 67-69 FIREBIRD,

66-67 CHEVY II, 65-67 CHEVELLE, 65-67 FULL SIZE CHEVY. GM PART #: LH - 3910667, RH - 3910668

W-936 65-69 Hood Hinge, LH

W-937 65-69 Hood Hinge, RH

65-69 OE QUALITY CHROME HOOD HINGES 🛕

ORIGINAL GAUGE MATERIAL. ACCURATELY STAMPED FROM HIGH STRENGTH STEEL. QUALITY HEAVY CONSTRUCTION WITH HARDENED PIVOT POINTS. COMPONENT PARTS POLISHED THEN FACTORY QUALITY CHROME PLATED BY A TS/16-944 CERTIFIED OE SUPPLIER. PACKAGED WITH A COLOR LOGO HEADER CARD. 67-69 CAMARO, 67-69 FIREBIRD,

66-67 CHEVY II, 65-67 CHEVELLE, 65-67 FULL SIZE CHEVY. GM PART #: LH - 3910667, RH - 3910668

W-955..... 65-69 Show Quality Chrome Hood Hinges, Pair

66-72 HOOD HINGE SPRING 9-3/8" 🛕

HIGH QUALITY REPRODUCTION. PLATED DULL BLACK FINISH. CORRECT SPRING RATE FOR

HEAVIER SS HOODS LENGTH 9-3/8" 28 COILS

PACKAGED WITH A COLOR LOGO HEADER CARD.

CHEVROLET: 67-69 CAMARO, 63-66 CHEVY, 64-65 CHEVELLE, 66-67/71-72 CHEVELLE SS, 70 IMPALA, 71-72 MONTE CARLO.

PONTIAC: 67-68 FIREBIRD, 69 FIREBIRD (EXC 400),

70 FIREBIRD, 71-72 GRANDPRIX, 71-72 TEMPEST, 71-72 GTO.

GM PART #: 3848272

W-759 Hood Hinge Spring 9-3/8", Each



Over 40 Years of Manufacturing Excellence





68-75 OE QUALITY CHEVELLE & FULL SIZE CHEVY HOOD HINGES WITH HOOD SPRINGS (INSTALLED)▲

CORRECT APPEARANCE ORIGINAL GAUGE MATERIAL. ACCURATELY STAMPED FROM HIGH STRENGTH STEEL. QUALITY CONSTRUCTION WITH HARDENED PIVOT POINTS. OE QUALITY. CORRECT DARK GRAY PHOSHATE PLATED LIKE ORIGINAL GM HINGES. INCLUDES **INSTALLED** MATTE BLACK SPRING. PACKAGED IN A HEAVY POLY BAG WITH A COLOR LOGO HEADER CARD. 68 CHEVELLE, 68 FULL SIZE CHEVY, 68-75 NOVA, 71-75 VENTURA

GM PART #: LH - 3926829, RH -3926830

W-996 68-75 Hood Hinges with Springs, Pair OE Quality

W-996L.... 68-75 Hood Hinge with Spring, LH OE Quality

W-996R 68-75 Hood Hinge with Spring, RH OE Quality

69 CHEVELLE, 69 FULL SIZE CHEVY. GM PART #: LH - 3949201, RH - 3949202

W-997 69 Hood Hinges with Springs, Pair OE Quality

W-997L 69 Hood Hinge with Spring, LH OE Quality

W-997R..... 69 Hood Hinge with Spring, RH OE Quality

70-72 CHEVELLE, 70 FULL SIZE CHEVY. GM PART #: LH - 3976675, RH 3976676

W-998..... 70-72 Hood Hinges with Springs, Pair OE Quality

W-998L..... 70-72 Hood Hinge with Spring, LH OE Quality

W-998R 70-72 Hood Hinge with Spring, RH OE Quality



66-75 HOOD HINGE SPRING 9" CHEVELLE, NOVA AND MORE ...

REPLACES ORIGINAL PERFECTLY FOR ALL LISTED STEEL HOODS. OE QUALITY. PLATED DULL BLACK FINISH. LENGTH 9" WITH CORRECT 26 COILS. PER SPECIFIED SPRING RATES FOR STANDARD HOOD (NOT FOR USE ON FIBERGLASS HOODS). PACKAGED WITH A COLOR LOGO HEADER CARD. SOLD EACH. (NOTE: SPRINGS ARE INCLUDED WITH CHQ OE CHEVELLE HOOD HINGES) 66-67 CHEVELLE (EXC. SS), 68-72 CHEVELLE (EXC. SS). 68-75 NOVA. 68-73 TEMPEST, 71-75 VENTURA. GM PART #: 3926800, 3864680

W-999 66-75 Hood Hinge Spring 9" Chevelle, Nova, more, Each



<u>Classic Headquarters</u>

Over 40 Years of Manufacturing Excellence



W-485

68-69 SUPER SPORT HOOD ORNAMENTS▲

SS-350 OR 396 CARS, THESE FOUR PORT STYLE CHROME AND BLACK ORNAMENTS INCLUDE MESH SCREENS AND BACKING PLATES. SPECIFIC RH AND LH SIDES WITH DRAINS AS ORIGINAL. OUR OWN TOOLING. 68-69 CAMARO.

GM PART #: RH - 3930910, LH - 3930909, SCREEN 3927468, PLATE RH - 3927472, LH - 3927471

W-485 68-69 Super Sport Hood Ornaments, RH & LH Pair



W-653

F-BODY FENDER TO RADIATOR SUPPORT BARS

CORRECT REPRODUCTION FENDER SUPPORT BARS IN ORIGINAL BLACK (W/O BOLTS), OR AFTERMARKET STYLE IN POLISHED TRIPLE CHROME. WITH FOUR MATCHING MOUNTING BOLTS. PACKAGED WITH A COLOR LOGO HEADER CARD. 67-69 CAMARO, 67-69 FIREBIRD.

GM PART #: RH - 3903480, LH - 3903479

W-656..... 67-69 Black Fender Bars, Reproduction Pair W-653 67-69 Chrome Fender Bars, With Bolts, Pair

CORRECT CAMARO HOOD INSULATION CLIP SET **A**

IMPROVED SPECIAL TOOLING ALLOWS SLIGHTLY OVERSIZED STUDS TO ENSURE FIRM ATTACHMENT TO ORIGINAL AND REPRODUCTION HOODS. CORRECT INJECTION MOLDED REPRODUCTION IN BLACK AS ORIGINAL. PACKAGED WITH A COLOR LOGO HEADER CARD. 67-69 CAMARO.

GM PART #: 3909199

W-243 67-69 Hood Insulation Clip Set, 20 Pieces



HOOD ADJUSTMENT BOLT SET AND BUMPERS A

CORRECT FLAT SLOTTED HEAD SCREW AND FLANGED NUT. QUALITY PLATED STEEL. PACKAGED WITH A COLOR LOGO HEADER CARD. CHEVROLET: 64-73 ALL (EXC. VEGA).

PONTIAC: 67-69 FIREBIRD, 71-73 VENTURA.

GM PART #: SCREW 3996899, NUT 1359887

W-401 Screw & Nut Set, Pair (4 pieces)

W-401

W-532

CHEVROLET: 64-73 ALL (EXC. VEGA), 73-81 CAMARO, 76-81 CHEVETTE.

PONTIAC: 55-63 ALL, 67-69 FIREBIRD, 71-74 VENTURE GM PART #: 3792828

W-532 Round Rubber Bumpers, For Above, Pair



70-81 REAR HOOD ADJUSTERS / SAFETY STOPS 🛦

ACCURATE REPRODUCTION. HARDENED BOLTS AND JAMB NUTS WITH RUBBER BUMPERS PROVIDE ADJUSTMENT FOR REAR HOOD HEIGHT AND AS A SAFETY CATCH FOR HOOD HINGES IN THE EVENT OF A HARD FRONT END CRASH. THESE BOLTS PROPERLY ADJUSTED WILL LOCK INTO THE HOOD HINGES AND KEEP THE HOOD FROM HITTING THE WINDSHIELD. PACKAGED WITH A COLOR LOGO HEADER CARD. 70-81 CAMARO, 70-81 FIREBIRD. GM PART #: BOLT, NUT, BUMPER 3973952

R-400...... 70-81 F-Body Rear Hood Adjuster Kit, 6 Pieces

Over 40 Years of Manufacturing Excellence



70-81 F-BODY CENTER HOOD ADJUSTER KIT 🛦

CORRECT REPRODUCTION CENTER HOOD SUPPORT KIT. CENTER HOOD ADJUSTER IS REQUIRED FOR ALL F-BODY CARS EQUIPPED WITH HIDDEN WIPERS. ADJUSTER KIT KEEPS PROPER CLEARANCE FOR WIPERS TO RETRACT BELOW HOOD EDGE. PACKAGED WITH A COLOR LOGO HEADER CARD. 70-81 CAMARO, 70-81 FIREBIRD.

GM PART #: BOLT 3963260, JAMB NUT 1359887, BUMPER 3792828, CLIP 3784845, REINFORCEMENT 3973956

R-401 70-81 F-Body Center Hood Adjuster Kit, 5 Pieces





70-73 FRAME TO RADIATOR SUPPORT BRACKETS A

ALL NEW CRISP, HEAVY STAMPED STEEL BRACKETS ATTACH RADIATOR SUPPORT TO FRAME ON ALL 70-73 CAMAROS. A NECESSARY PIECE THAT COMPLETES THE ATTACHMENT OF THE BUMPER BRACKETS TO THE FRAME. PACKAGED WITH A COLOR LOGO HEADER CARD. 70-73 CAMARO Officially Licensed GM Restoration Parts.

GM PART #: LH - 3967167, RH - 3967168

W-014...... 70-73 Frame To Radiator Support Brackets, Pair

70-73 CAMARO VERTICAL RADIATOR SUPPORT BUSHING & CUSHION SET A

CORRECT BUSHINGS AND CUSHIONS FOR ALL 70-73 CAMARO'S TO CORRECTLY MOUNT RADIATOR SUPPORT. BUSHING SET IS USED FOR THE FRAME BRACKETS TO THE VERTICAL MOUNTING POINT ON RADIATOR SUPPORT. SUPERIOR QUALITY MATERIAL.

PACKAGED WITH A COLOR LOGO HEADER CARD. 70-73 CAMARO.

Officially Licensed GM Restoration Parts. GM PART #S: 3962950 BUSHING, 3893159 CUSHION

W-012...... 70-73 Camaro Vertical Radiator Support Bushing & Cushion Set, 4 Pcs.



70-73 CAMARO STANDARD & RS FRONT BUMPER FILLER PANELS A

DIE STAMPED ORIGINAL HEAVY GAUGE STEEL PANELS REPLACE OFTEN CORRODED OR MISSING ORIGINALS EXACTLY. EDP COATED. PACKAGED WITH A COLOR LOGO HEADER CARD. 70-73 CAMARO STANDARD OR RALLYSPORT.

GM PART #: RH - 3966862, LH - 3966861

W-596..... 70-73 Camaro Front Bumper Fillers, Pair W-596A.... 70-73 Camaro Front Bumper Fillers, RH W-596B.... 70-73 Camaro Front Bumper Fillers, LH

POLISHED CHROME PLATED ORIGINAL SMALL HEAD BUMPER BOLTS A

CORRECT SMALL DIAMETER HEAD AS ORIGINAL, POLISHED HEAVY CHROME PLATED. CORRECT NUT WITH ATTACHED FREE WASHER AND DARK PLATED FINISH.

GM PART #: 6255899 67-72 CAMARO

GM PART #: (68) 3929905, (69) 3945758 CAMARO

W-241 Bumper Bolt, Short 7/8", Each

W-240 Corner Bolts, Long 2-1/8", Pair

GM PART #: 9425691 67-72 CAMARO

W-242 Correct Nut With
Attached Free Washer













W-240A W-241A W-241B

67-72 CAMARO CHROME SMALL HEAD BUMPER BOLT KITS A

PRE-PACKAGED CHROME SMALL HEAD BOLT & NUT KITS MOUNT BOTH FRONT AND REAR BUMPERS. 67 KIT CONTAINS 10 SHORT BOLTS AND 10 CORRECT NUTS. 68-69 KIT CONTAINS 8 SHORT BOLTS, TWO CORNER BOLTS AND 10 CORRECT NUTS. 70-72 KIT CONTAINS 11 SHORT BOLTS AND 11 CORRECT NUTS.

W-240A	68-69 Chrome Bumper Bolt Set, 20 Piece
W-241A	67 Chrome Bumper Bolt Set, 20 Piece
W-241B	70-72 Chrome Bumper Bolt Set, 22 Piece



69 FRONT BUMPER OUTER BRACKET SET 🗘

FIRST TIME AVAILABLE WITH TEXT STAMPED RH & LH AS FACTORY ORIGINAL. ATTACHES OUTER CORNER OF FRONT BUMPER TO FENDER EXTENSION. USE OUTER BUMPER CUSHIONS (W-233) BLACK FINISH. PACKAGED PAIR WITH A COLOR LOGO HEADER CARD. 69 CAMARO.

GM PART #: RH - 3945770, LH - 3945769

W-750 69 Camaro Outer Bumper Bracket Set H-139 69 Camaro Outer Bumper Bracket To Body Bolts,

4 Pieces

Over 40 Years of Manufacturing Excellence



68-69 CAMARO FRONT OUTER BUMPER BRACKET RUBBER MOUNTS

CUSHIONS CONTAIN CORRECT PLATED STEEL INSERTS. MOUNTS ONE FRONT BUMPER. PACKAGED WITH A COLOR LOGO HEADER CARD. 68-69 CAMARO.

GM PART #: CUSION W/STEEL INSERT, 3929906 CUSHION, 3929907

W-232 68 Camaro Outer Bumper Mounts, Pair

GM PART #: CUSION W/STEEL INSERT, 3945760

CUSHION, 3943275

W-233 69 Camaro Outer Bumper Mounts, Pair





69 CAMARO FRONT BUMPER INNER FRAME BRACKETSA

CORRECT HEAVY GAUGE ACCURATELY STAMPED STEEL (UNLIKE SOME THINNER STEEL REPRODUCTIONS). BLACK EDP COATED. 69 CAMARO.

GM PART #: RH - 3945768, LH - 3945767

W-376 69 RH, Inner Frame Bumper Bracket W-377 69 LH, Inner Frame Bumper Bracket



67-73 BUMPER BRACKET TO FRAME BOLTS

CORRECT HARDWARE FOR ATTACHING BUMPER BRACKETS TO FRAME. KIT INCLUDES ALL PHOSPHATE AND OIL PLATED HARDWARE. WASHERS ARE SERATED TO PREVENT SLIPPING JUST AS ORIGINAL. 67-73 CAMARO.

GM PART #: N/A

H-138 67-73 Bumper Bracket To Frame Bolts



69 FRONT BUMPER INNER EXTENSION BRACKETS A

STAMPED ORIGINAL GAUGE STEEL. EXACT REPRODUCTIONS, BLACK

EDP COATED. MOUNTS BETWEEN INNER FRAME BRACKET AND BUMPER.

PACKAGED WITH A COLOR LOGO HEADER CARD. 69 CAMARO.

GM PART #: RH - 3949622, LH - 3949621

W-379 69 Frame Bracket To Bumper, RH W-378 69 Frame Bracket To Bumper, LH



69 FRONT BUMPER INNER EXTENSION BOLT SET A

CORRECT HARDWARE FOR ATTACHING BUMPER EXTENSION BRACKETS TO INNER FRAME BRACKETS. KIT INCLUDES ALL PHOSPHATE AND OIL PLATED HARDWARE.

PACKAGED IN A COLOR LOGO POLY BAG. 69 CAMARO.

GM PART #: N/A

H-140 69 Camaro Front Bumper Inner Extension Bolt Set





<u>Classic Headquarters</u>

Over 40 Years of Manufacturing Excellence







70-73 CAMARO FRONT BUMPER BRACKET BRACES, PAIR 🛕

FOR STANDARD OR RALLY SPORT CAMAROS, ACCURATE REPRODUCTIONS OF ORIGINALS WITH CORRECT GAUGE STEEL AND ACCURATE MANUFACTURE.

PACKAGED WITH A COLOR LOGO HEADER CARD. 70-73 CAMARO STANDARD, 70-72 CAMARO RS. Officially Licensed GM Restoration Parts.

GM PART #: RH - 327524. LH - 327523

W-580 70-73 Camaro Front Bumper Bracket Braces, Pair

70-73 STD & 70-72 RS CAMARO FRONT INNER BUMPER BRACKETS 🛦

OE QUALITY, ORIGINAL HEAVY GAUGE STEEL WITH COMPLEX CURVED STAMPINGS. ACCURATE FIT AND



Restoration Parts

PRO SHOP Series

APPEARANCE. BLACK EDP COATED. PACKAGED WITH A COLOR LOGO HEADER CARD. 70-73 CAMARO STANDARD, 70-72 CAMARO RS. Officially Licensed GM Restoration Parts.

GM PART #: RH - 3994714, LH - 3994713

W-554 Front Inner Bumper Brackets, Pair W-554A Front Inner Bumper Bracket, RH W-554B Front Inner Bumper Bracket, LH





PRO SHOP

Series

BRACKET CUSHIONS, PAIR Restoration Parts FAITHFUL REPRODUCTION. QUALITY MOLDED RUBBER, PACKAGED WITH A COLOR LOGO HEADER

70-73 CAMARO FRONT INNER BUMPER

CARD, 70-73 CAMARO, Officially Licensed GM Restoration Parts.

GM PART #: 3974546

W-555 Front Inner Bumper Bracket Cushions, Pair

70-73 STD & RS CAMARO FRONT OUTER BUMPER BRACKETS A





PRO SHOP Series

OE QUALITY. ORIGINAL, VERY HEAVY GAUGE STEEL ACCURATELY STAMPED. EXACT FIT AND APPEARANCE REPRODUCTIONWITHCORRECTSTAMPEDPARTNUMBERS AS ORIGINAL.BLACK EDP COATED. RH AND LH PAIR. PACKAGED WITH A COLOR LOGO HEADER CARD. 70-73 CAMARO.

Officially Licensed GM Restoration Parts. GM PART #: RH - 3986566, LH - 3986565

W-556 Front Outer Bumper Brackets, Pair

TOLL FREE 800-441-3866

Over 40 Years of Manufacturing Excellence Over 40 Years of Manufacturing Excellence



70-72 STANDARD FRONT BUMPER BRACKET SET \Lambda

OE QUALITY. ORIGINAL HEAVY GAUGE STEEL. ACCURATE FIT AND APPEARANCE REPRODUCTION FRONT BUMPER BRACKET SET. INCLUDES CORRECT MOUNTING HARDWARE AND BUMPER BRACKET CUSHIONS. PACKAGED IN A HEAVYWEIGHT LOGO BOX. 70-72 CAMARO

Officially Licensed GM Restoration Parts.

GM PART #: OUTER RH - 3986566, LH - 3986565 INNER RH- 3994714 LH - 3994713 CUSHION 3974546

W-549 70-72 Standard Bumper Bracket Set, (16 pieces)



PNU ƏNUP Series



70-73 RS NOSE BUMPER BRACKETS

EXCELENT REPRODUCTION OF ORIGINAL BRACKETS USED TO MOUNT URETHANE RALLY SPORT NOSE TO RADIATOR CORE SUPPORT. (NOT MANUFACTURED WITH CLASSIC HEADQUARTERS TOOLING)

Officially Licensed GM Restoration Parts.

70-73 CAMARO, GM PART #: RH - 3998892, LH - 3998891

W-986 70-73 RS Nose Bumper Brackets, Pair



Series







70-73 RS FRONT BUMPER BRACKET SET 🗘

OE QUALITY. ORIGINAL HEAVY GAUGE STEEL. ACCURATE FIT AND APPEARANCE REPRODUCTION FRONT BUMPER BRACKET SET. INCLUDES CORRECT MOUNTING HARDWARE AND BUMPER BRACKET CUSHIONS. PACKAGED IN A HEAVY WEIGHT LOGO BOX. 70-73 CAMARO RS

Officially Licensed GM Restoration Parts. GM PART #: OUTER RH - 3986566, LH - 3986565
INNER RH - 3994714, LH - 3994713, CUSHION 3974546, NOSE BRACKETS RH - 3998892, LH - 3998891

W-987 70-73 RS Camaro Bumper Bracket Set, (18 pieces)



rs inc.

67-68 CAMARO REAR BUMPER BRACKET SET 🗘

ACCURATE REPRODUCTIONS OF ORIGINAL RH AND LH OUTER AND RH AND LH INNER REAR BUMPER MOUNTING BRACKETS. EACH INCLUDES CORRECT WELDED ON BLIND INSERT NUTS AS ORIGINAL, UNLIKE POOR FITTING AND APPEARANCE OTHERS. BLACK EDP COATED. PACKAGED IN A COLOR LOGO BOX. 67-68 CAMARO.

Officially Licensed GM Restoration Parts.

GM PART #: ORH - 3886658, OLH - 3886657, IRH - 3886662, ILH - 3886661

W-325 67-68 Rear Bumper Bracket Set, 4 Pieces











Series



67-68 REAR BUMPER CENTER BRACKET A

STAMPED STEEL REPRODUCTION OF ORIGINAL 67-68 REAR BUMPER CENTER MOUNT BRACKET. ACCURATE MOUNTING ANGLE POSITIONS BUMPER IN LEVEL POSITION. IF YOUR CUSTOMER'S REPRODUCTION REAR BUMPER TILTS ITS ENDS DOWNWARD WHEN INSTALLED, THIS IS THE MOST LIKELY FIX. 67-68 CAMARO.

Officially Licensed GM Restoration Parts.

GM PART #: 3927473

W-604 67-68 Rear Bumper Center Bracket Only



PRO SHOP ™ Series



69 REAR BUMPER BRACKET SET 🗥

EXACT FIT STAMPINGS AND CONSTRUCTION REPRODUCTIONS OF ORIGINAL 69 REAR BUMPER MOUNT BRACKETS WITH CORRECT WELDED CRIMP NUTS AS ORIGINAL. CENTER BRACKET INCLUDED (AVAILABLE SEPARATELY W-778A). COMPLETE FIVE PIECE SET. EDP COATED BLACK. PACKAGED IN PRO SHOP **

Officially Licensed GM Restoration Parts.

A COLOR LOGO BOX. 69 CAMARO.

GM PART #: ORH - 3937566, OLH - 3937565, IRH - 3937562, ILH - 3937561, CENTER 3937560

W-778..... 69 Camaro Rear Bumper Bracket Set, All 5 Pieces

W-778A 69 Camaro Rear Bumper Mounting Bracket, Center Only

W-778B 69 Camaro Rear Bumper Bracket Set, Inners & Outers Only (4 pieces)

Over 40 Years of Manufacturing Excellence

C. HEA



67-68 TRUNK TO TAILPAN BUMPER BRACE 🗘

BRACE EXTENDS FROM THE REAR TRUNK FLOOR PAN TO MATE AGAINST THE INSIDE OF THE TAILPAN AT THE REAR BUMPER MOUNTING POINTS. ORIGINAL GAUGE DIE STAMPED STEEL. FITS RH OR LH SIDE. EDP COATED BLACK.

EACH PACKAGED WITH A COLOR LOGO HEADER CARD. 67-68 CAMARO.

GM PART #: 7635816

W-638 67-68 Camaro Tailpan Bumper Brace, Each

69 TRUNK TO TAILPAN INNER BUMPER BRACES A

BRACES EXTEND FROM THE REAR TRUNK FLOOR PAN TO MATE AGAINST THE INSIDE OF THE TAILPAN AT THE INNER BUMPER MOUNTING POINTS. ORIGINAL GAUGE, DIE STAMPED. EDP COATED BLACK. PACKAGED WITH A COLOR LOGO HEADER CARD. 69 CAMARO.

GM PART #: RH - 8714595, LH - 8714594

W-637 69 Camaro Tailpan Inner Braces, Pair

69 TRUNK TO QUARTER PANEL BUMPER BRACES

BRACES EXTEND FROM THE TRUNK FLOOR OUTER CORNERS TO MATE AGAINST THE INSIDE OF EACH QUARTER PANEL AT THE OUTER BUMPER MOUNTING POINTS. ORIGINAL GAUGE, DIE STAMPED. EDP COATED BLACK. RH & LH PAIR. PACKAGED WITH A COLOR LOGO HEADER CARD. 69 CAMARO. GM PART #: RH - 8748970, LH - 8748971

W-639 69 Camaro Trunk To Corner Braces, Pair







70-72 CAMARO REAR BUMPER BRACKET SET 🗘

OE QUALITY STAMPINGS AND CONSTRUCTION WITH CORRECT CRIMP NUTS AND STUDS AS ORIGINAL. EXACT FIT AND APPEARANCE REPRODUCTION WITH CORRECT EMBOSSED PART NUMBERS AS ORIGINAL. EDP BLACK COATED.

PACKAGED IN A COLOR LOGO BOX.

70-72 CAMARO.

Officially Licensed GM Restoration Parts.

GM PART #: ORH - 3967138, OLH - 3967137, IRH - 3967134, ILH - 3967133, CENTER - 3967141

W-557 70-72 Camaro Rear Bumper Bracket Set



Classic Headquarters Over 40 Years of Manufacturing Excellence





69 FRONT DELUXE CHROME BUMPER GUARD KIT 🛦

THE BEST REPRODUCTION SET ON THE MARKET FROM OUR OWN TOOLINGS! POLISHED RH AND LH CORES WITH HEAVY CHROME PLATING. ORIGINAL HEAVY GAUGE STAMPED STEEL. COMPLETE KIT INCLUDES MOLDED RUBBER CUSHION INSERTS WITH STEEL SPINES, PLATED MOUNT BRACKETS AND NECESSARY HARDWARE. PACKAGED IN A COLOR LOGO BOX. PRO SHOP

69 CAMARO. GM PART #: GUARD RH - 3938682, LH - 3938681

CLAMP RH - 3938684, LH - 3938683, AND CUSHION 3893800

W-440 69 Camaro Front Deluxe Bumper Guard Kit



69 DELUXE BUMPER GUARD MOUNTING A BRACKET

69 CAMARO. ACCURATELY DIE STAMPED AND SILVER CAD PLATED. GM PART #: REAR 3938609 - FRONT RH - 3938684, LH - 3938683

W-128 69 Camaro Rear Guard Mount Brackets, Pair W-552 69 Camaro Front Guard Mount Brackets, Pair



QUALITY MOLDED RUBBER GUARD INSERT WITH STEEL SPINE AND THREADED STUDS AS ORIGINAL. FOR USE WITH OPTIONAL DELUXE BUMPER GUARD.

PACKAGED WITH A COLOR LOGO HEADER CARD.

GM PART #: 3893800, 3891697

W-551 67-69 Camaro Front Guard Insert, & 67-68 Camaro Rear Guard insert, Each

GM PART #: 3938611

W-599B 69 Camaro Rear Guard Insert, Each



69 REAR DELUXE CHROME BUMPER GUARD

ORIGINAL GAUGE, ACCURATE FIT TO BUMPER AS ORIGINAL, NONE BETTER FROM OUR OWN TOOLING. POLISHED CORE WITH HEAVY TRIPLE CHROME PLATING. COMPLETE KIT INCLUDES BOTH REAR GUARDS, MOLDED RUBBER CUSHION INSERTS WITH STEEL SPINES, PLATED MOUNTING BRACKETS AND NECESSARY HARDWARE. EACH GUARD AND KIT COMPONENTS

PACKAGED IN A LOGO COLOR BOX. 69 CAMARO.

GM PART #: GUARD 3938607, CLAMP 3938609, **INSERT 3938611**

Series

PRO SHOP ™



W-599 69 Camaro Rear Deluxe Bumper Guard Kit W-599A 69 Camaro Rear Deluxe Bumper Guard Only, Ea.

Over 40 Years of Manufacturing Excellence





69 CAMARO STANDARD REAR BUMPER GUARDS

PROPRIETARY TOOLING. ORIGINAL GAUGE, ACCURATE FIT TO BUMPER AS ORIGINAL. POLISHED CORE WITH HEAVY TRIPLE CHROME PLATING, SHOW QUALITY. 69 CAMARO.

Officially Licensed GM Restoration Parts.

GM PART #: 3938633

W-966P..... 69 Camaro Standard Rear Bumper Guards, Pair





70-73 CAMARO RALLYSPORT FRONT BUMPERS

ORIGINAL GAUGE, ACCURATE FIT AS ORIGINAL. CORRECT "FLAT SPOT" PROFILE ON THE LEADING EDGE OF THE BUMPER THAT YOU CANNOT FIND ON OTHERS WHICH ARE USUALLY ROUNDED. POLISHED CORE WITH HEAVY RIPLE CHROME PLATING. MANUFACTURED BY AMD (AUTO METAL DIRECT)

PACKAGED IN PROTECTIVE WRAP IN A HEAVY LOGO BOX. 70-73 CAMARO. Officially Licensed GM Restoration Parts.

GM PART #: RH - 3986578, LH - 3986577

W-895 70-73 Camaro Rallysport Front Bumpers, Pair





W-141A



W-141B



Restoration Parts

PRO SHOP Series

CAMARO BUMPER JACK LOAD REST BRACKET

SHOW QUALITY REPRODUCTION WITH ORIGINAL STAMPED TEXT AND NUMERALS. EACH INCLUDES ORIGINAL NUMBER STAMPINGS FOR 1967, 1968 AND 1969.

PACKAGED IN A COLOR LOGO BOX.

Officially Licensed GM Restoration Parts.



Over 40 Years of Manufacturing Excellence

arters Inc.







PRO SHOP

Series





PRO SHOP

Series







Series

67 STANDARD PARK LAMP ASSEMBLY A

COMPLETE ASSEMBLY. INCLUDES AN ACCURATE CONCOURS QUALITY REPRODUCTION LAMP HOUSING WITH STAMPED ORIGINAL TEXT, RIVETED GROUND WIRE WITH CORRECT TERMINAL END, INSTALLED BULB SOCKET, BULB, QUALITY LENS WITH CHROME INNER BULLET AND SCRIPT, MOLDED LENS GASKET AND CHROME LENS SCREWS. ASSEMBLED IN THE **USA**.

PACKAGED IN A COLOR LOGO BOX.

Officially Licensed GM Restoration Parts.

67 CAMARO WITH STANDARD GRILLE.

GM PART #: RH - 911260, LH - 911259

W-280 67 LH Standard Park Lamp Assembly W-279 67 RH Standard Park Lamp Assembly

67 STANDARD PARK LAMP HOUSING

SHOW QUALITY REPRODUCTION HOUSING INCLUDES BULB SOCKET. STAMPED ORIGINAL TEXT. RIVETED GROUND WIRE WITH CORRECT TERMINAL END.

PACKAGED IN A COLOR LOGO BOX.

Officially Licensed GM Restoration Parts. 67 CAMARO.

GM PART #: RH - 911260, LH - 911259

W-439 67 Camaro, With Socket & Ground Wire, RH W-438 67 Camaro, With Socket & Ground Wire, LH

67 RS PARK LIGHT HOUSING SEALS

MOLDED BLACK SEALS COMPLETES INSTALLATION OF PARK LAMPHOUSING TO LOWER VALANCE PANEL. INJECTION MOLDED BLACK NEOPRENE. PAIR.

PACKAGED WITH A COLOR LOGO HEADER CARD.

Officially Licensed GM Restoration Parts.

67 CAMARO RS.

GM PART #: 3897347

W-207 67 Camaro RS Housing Seals, Pair

67 RALLYSPORT PARK LAMP HOUSING

SUPERIOR REPRODUCTION. BEAUTIFUL SHOW CHROME DIECAST. INCLUDES BULB, CORRECT COLOR WIRING WITH RUBBER WIRING GROMMET, CRIMPED HARNESS SLEEVE, CORRECT STYLE GROUND CONNECTOR AND WIRING CONNECTOR INSTALLED.

PACKAGED IN A COLOR LOGO BOX.

Officially Licensed GM Restoration Parts. 67 CAMARO RS.

GM PART #: RH - 911474, LH - 911473

W-290 67 Camaro RS Park Housing, RH W-291 67 Camaro RS Park Housing, LH

Over 40 Years of Manufacturing Excellence



68 STANDARD PARK LAMP ASSEMBLY 🗘

INCLUDES HOUSING, LENS WITH TRIM, CHROME HEAD SCREWS, CORRECT GASKET, BULB, BULB SOCKET, AND GROUND WIRE WITH TERMINAL END. FULLY ASSEMBLED. SAME RH OR LH. ASSEMBLY

PACKAGED IN A COLOR LOGO BOX.

Officially Licensed GM Restoration Parts. 68 CAMARO.

GM PART #: 916896

W-510..... 68 Standard Park Lamp

Assembly

W-510A 68 Park Housing Only, Each







68 RS PARK HOUSING WITH BUMPER 1

ACCURATE, QUALITY DIE CAST REPRODUCTION WITH BRIGHT WHITE ENAMEL INLAY. INCLUDES RUBBER VALENCE BUMPER, BULB, CORRECT COLOR WIRING WITH RUBBER WIRING GROMMET, THERMAL CRIMPED HARNESS SLEEVE AND CONNECTOR INSTALLED. PACKAGED IN A COLOR LOGO BOX.

PRO SHOP

Series

Officially Licensed GM **Restoration Parts.**

68 CAMARO RS.

GM PART #: RH - 916620, LH - 916619

BUMPER, 3938600

W-350 68 RH RS Park Housing (with bumper) W-351..... 68 LH RS Park Housing (with bumper)

W-351B..... Rubber Bumper Only, Each, Bulk

69 STANDARD & RS PARK LAMP ASSEMBLY A

FULLY ASSEMBLED, SHOW QUALITY. INCLUDES HOUSING, LENS WITH CORRECT SCRIPTS, STAINLESS SCREWS, CORRECT GASKET, AMBER BULB, SOCKET WITH CRIMPED AND SLEEVED HARNESS, CORRECT COLOR WIRING. FOR RH Restoration

OR LH SIDE. ADD (W-121) TRIM RING FOR RS OPTTION. PACKAGED IN A COLOR LOGO BOX.

Officially Licensed GM Restoration Parts.

69 CAMARO

GM PART #: 916911

W-496 69 RH or LH Park Lamp Assembly



Parts

Series

PRO SHOP



<u>Classic Headquarters</u>

Over 40 Years of Manufacturing Excellence



67-68 CAMARO RS BACKUP LIGHT HOUSING A

ACCURATE CHROMED DIE-CAST REPRODUCTION WITH WHITE ENAMEL INLAY. CORRECT IN EVERY WAY. HOUSING INCLUDES WIRING, RUBBER BOOT, GROMMET, BULB AND CONNECTOR. PACKAGED IN A COLOR LOGO BOX.

Officially Licensed GM Restoration Parts.

67-68 CAMARO RS.

GM PART #: RH - 911480, LH - 911479

W-286 67-68 Camaro RS Backup Housing, RH W-287 67-68 Camaro RS Backup Housing, LH



67-68 RS BACKUP HOUSING TO BODY SEAL

DIE MOLDED BLACK NEOPRENE RUBBER GASKETS SEAL BACKUP HOUSING TO LOWER TAILPAN PANEL TO COMPLETE INSTALLATION AS ORIGINAL.

PACKAGED PAIR WITH A COLOR LOGO HEADER CARD.

Officially Licensed GM Restoration Parts. 67-68 CAMARO RS.

GM PART #: 3899801

W-237 67-68 RS Housing To Body Seals, Pair



69 CAMARO RS BACKUP LIGHT HOUSING 🗥

ACCURATE CHROMED DIE-CAST REPRODUCTION WITH WHITE ENAMEL INLAY. CORRECT IN EVERY WAY. HOUSING INCLUDES WIRING, RUBBER BOOT, GROMMET, BULB AND CONNECTOR. PACKAGED IN A COLOR LOGO BOX.

Officially Licensed GM Restoration Parts. 69 CAMARO RS.

GM PART #: RH - 5961536, LH - 5961535

W-288 69 Camaro RS Backup Housing, RH W-289 69 Camaro RS Backup Housing, LH

Over 40 Years of Manufacturing Excellence

Classic

LENS SCREWS

HIGH QUALITY CHROME PLATING. ACCURATE REPRODUCTION SHOULDERED LENS SCREWS WITH CORRECT DIMENSIONS AS LISTED. FITS MANY APPLICATIONS.

PACKAGED WITH A COLOR LOGO HEADER CARD FOR CAMARO.

GM PART #: 5960939 A-C .675" A-B .358" B-C .312"

W-226 67-68 RS Park Lens & 69 RS Back Up Lens Screw Set (4 pcs)

GM PART #: 5957653 Z-X .955" Z-Y .582" Y-X .362"

W-292 67-68 RS Back Up Lens Screw Set (4 pcs)

GM PART #: 5958894 Z-X .955" Z-Y .582" Y-X .362"

W-292A 69 Std & RS Park Lens Screw Set (6 pcs)



CAMARO PARK LAMP MOUNTING SETS A

CORRECT HARDWARE FOR INSTALLING PARK LAMP ASSEMBLIES.

PACKAGED IN A COLOR LOGO POLY BAG.

H-146 67 Standard or RS Park Lamp Nut Set

H-147 68 Standard Park Lamp Nut Set

H-148 68 RS Park Lamp Bolt Set

H-149 69 Standard or RS Park Lamp Nut Set

H-146 H-147 H-148 H-149

67 RS PARK LAMP HOUSING MOUNTING BRACKETS A

CORRECTLY TEXT STAMPED AND HEAVY GLOSS BLACK PAINTED RH AND LH BRACKETS AS ORIGINAL.

PACKAGED WITH A COLOR LOGO HEADER CARD. 67 CAMARO RS.

GM PART #: RH 3906186, LH - 3906185

W-224 67 RS Park Lamp Brackets, Pair



RALLYSPORT PARK LAMP WIRING GROMMET A

RUBBER TWO WIRE HOLE GROMMET, PAIR. (NOTE: INSTALLED WITH ALL HOUSINGS).

PACKAGED WITH A COLOR LOGO HEADER CARD.

67-68 CAMARO RS, 69 CAMARO ALL.

GM PART #: PART OF ASSEMBLIES

W-516 67-69 Camaro RS Wiring Grommet, Pair





Over 40 Years of Manufacturing Excellence







67 & 68 STANDARD PARK LAMP LENS 🗥

SUPERIOR REPRODUCTION. CRYSTAL CLEAR FACETED LENS WITH CORRECT GUIDE LETTERING AND SCRIPT. (67 CHROME PLATED CENTER NOSE. 68 ATTACHED POLISHED STAINLESS STEEL TRIM AS ORIGINAL.) Officially Licensed GM Restoration Parts. 67 STD CAMARO. GM PART #: 5958775

W-145 67 Round Lens, Chrome Center, Each 68 STD CAMARO. GM PART #: 5960200

W-437 68 Lens With Stainless Steel Trim, Each



69 CAMARO PARK LAMP LENS AND RS TRIMA

ACCURATE REPRODUCTION CRYSTAL CLEAR LENS WITH CORRECT GUIDE LETTERING AND SCRIPT. ADD STAINLESS STEEL TRIM RINGS (W-121) FOR RS OPTIONED CARS. PACKAGED WITH A COLOR LOGO HEADER CARD. 69 CAMARO.

Officially Licensed GM Restoration Parts. **GM PART #: LENS 5961467**

W-494 69 Camaro Lens, Also For RS

W-121 69 Camaro RS Stainless Trim Rings, Pair



67-68 RALLYSPORT PARK LAMP LENS

SHARP AND CRYSTAL CLEAR LENS. CORRECT LETTERING AND SCRIPT. PACKAGED AS PAIR WITH A COLOR LOGO HEADER CARD. 67-68 CAMARO RS. **Officially Licensed GM Restoration Parts**

GM PART #: RH - 5959234, LH - 5959233

Restoration PRO SHOP

GM Restoration Parts

PRO SHOP

W-115 67-68 Camaro RS Clear Acrylic Lens, Pair



67-68 RALLYSPORT BACKUP LAMP LENS 🗘


ACCURATE REPRODUCTION. CLEAR 67-68 RALLYSPORT LENS WITH CORRECT LETTERING AND SCRIPT. PACKAGED WITH A COLOR LOGO HEADER CARD. Restoration Parts 67-68 CAMARO RS.

Officially Licensed GM Restoration Parts.

GM PART #: 5959251

PRO SHOP

W-116 67-68 Camaro RS Clear Acrylic Lens, Each



69 RALLYSPORT BACKUP LAMP LENS 🗘

SHARP AND CRYSTAL CLEAR LENS. ACCURATE REPRODUCTION. CORRECT SCRIPTS. PACKAGED WITH A COLOR LOGO HEADER CARD. 69 CAMARO RS. GM PART #: 5961500

W-509 69 Camaro RS Clear Acrylic Lens, Each

Over 40 Years of Manufacturing Excellence



CAMARO PARK LAMP LENS TO HOUSING GASKETS A

SUPERIOR QUALITY, ORIGINAL STYLE, CORRECT COLOR THICK DIE-CUT GRAY RUBBER. PACKAGED AS A PAIR WITH A COLOR LOGO HEADER CARD.

Officially Licensed GM Restoration Parts.

W-227	67-68 Rallysport, Pair	GM PART #: 5959235
W-281	67 Standard, Pair	GM PART #: 5958776
W-282	68 Standard, Pair	GM PART #: 5960199
W-283	69 Standard Or RS. Pair	GM PART #: 5961316











70-73 RS PARK LAMP LENS TO HOUSING GASKETS 🛦

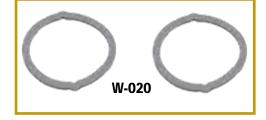
SUPERIOR QUALITY, ORIGINAL STYLE, CORRECT COLOR THICK DIE-CUT GRAY RUBBER. 70-73 CAMARO, 70 CHEVELLE, 70 MONTE CARLO

Officially Licensed GM Restoration Parts.

GM PART #: 5962690

Restoration Parts PRO SHOP

W-020 70-73 RS Lens to Housing Gaskets, Pair



RALLY SPORT BACKUP LENS **GASKETS**

SUPERIOR QUALITY, ORIGINAL STYLE, CORRECT COLOR THICK DIE-CUT GRAY

PACKAGED AS A PAIR WITH A COLOR LOGO HEADER CARD.

Officially Licensed GM Restoration Parts. **GM PART #: 5959250**

W-284 67-68 Camaro RS Backup Lens Gasket, Pair

GM PART #: 5961539

W-285 69 Camaro RS Backup Lens Gasket, Pair







Series



Over 40 Years of Manufacturing Excellence

arters Inc.



67 CAMARO TAIL LIGHT BEZELS

HARD BRIGHT CHROME, BONDED MATTE BLACK TRIM. ACCURATE REPRODUCTIONS INCLUDE PRE-CUT THREADED STUDS WITH ORIGINAL STYLE WASHER NUTS AND THREADED LAMP PLATE HOLES FEATURES NOT FOUND ON OTHERS. BEST ON THE MARKET! PACKAGED IN COLOR LOGO DOUBLE BOXED WITH HARD FOAM STUD PROTECTION.

Officially Licensed GM Restoration Parts. 67 CAMARO.

GM PART #: RH - 5959264, LH - 5959263

W-738 67 Camaro Tail Lamp Bezels, Pair W-738A 67 Camaro RH Tail Lamp Bezel W-738B 67 Camaro LH Tail Lamp Bezel



68 CAMARO TAIL LIGHT BEZELS A

NONE FINER AVAILABLE! HARD BRIGHT CHROME, BONDED MATTE BLACK TRIM. ACCURATE REPRODUCTIONS INCLUDE PRE-CUT THREADED STUDS, ORIGINAL STYLE SELF THREADING WASHER NUTS AND THREADED LAMP PLATE HOLES, IMPORTANT FEATURES NOT FOUND ON OTHERS. BEST ON THE MARKET! COLOR LOGO DOUBLE BOXED WITH HARD FOAM STUD PROTECTION.


Officially Licensed GM Restoration Parts. 68 CAMARO.

GM PART #: RH - 5959942, LH - 5959941

W-454 68 Camaro Tail Lamp Bezels, Pair

W-455 68 Camaro RH Bezel Only

W-456 68 Camaro LH Bezel Only



67-68 CAMARO MOLDED TAIL LIGHT HOUSING TO BODY GASKETS A

ACCURATE REPRODUCTION OF ORIGINAL HEAVY DENSITY MOLDED RUBBER RH AND LH HOUSING TO BODY SEALS. SUPERIOR SEALING AND APPEARANCE TO INFERIOR FOAM GASKETS.

67-68 CAMARO.

GM PART #: RH - 5959356, LH - 5959355

W-467 67-68 Molded Housing Seals, Pair

Over 40 Years of Manufacturing Excellence Uarters Inc.



67-68 TAIL LAMP HOUSING BACKING PLATES

EXACT STAMPED STEEL REPRODUCTIONS OF ORIGINAL TAIL LAMP BACKING PLATES INCLUDES CORRECT TEXT STAMPINGS. PLATED TO MATCH ORIGINAL FACTORY APPEARANCE AS CLOSELY AS PERMISSABLE. PACKAGED PAIR WITH A COLOR LOGO HEADER CARD.

67-68 CAMARO.

GM PART #: PART OF ASSEMBLY

W-088 67-68 Tail Light Bezel Backing Plates, Pair



Lenses are high quality, accurate reproductions with correct scripts & text, in correct colors, with a lifetime warranty not to color fade.

Officially Licensed GM Restoration Parts.



67 STANDARD TAIL LIGHT LENSA

GM PART #: 5959294

W-392 67 Camaro Brake, Red, Each

GM PART #: 5959297

W-193 67 Camaro Backup, White, Each



PRO SHOP THE Series

68 STANDARD TAIL LIGHT LENS

GM PART #: 5959934


W-390 68 Camaro Brake, Red, Each

GM PART #: 5959939

W-391 68 Camaro Backup, White, Each



W-392



W-193

67-68 RALLYSPORT TAIL LIGHT LENSA


GM PART #: 5959298

W-118 67 Camaro RS Tail Lens, Red, Each

GM PART #: 5959940

W-130 68 Camaro RS Tail Lens, Red, Each







<u>Classic Headquarters</u>

Over 40 Years of Manufacturing Excellence



W-948

68 SIDE MARKER KITSA

INCLUDES ALL OUR INDIVIDUALLY AVAILABLE PARTS: TWO FRONT AND TWO REAR BEAUTIFUL CHROME DIE CAST BEZELS, TWO FRONT CLEAR AND TWO REARRED SIDE MARKERS LENS ASSEMBLIES WITH TEXT AND SCRIPT. 20 PIECE KIT INCLUDES AN AS ORIGINAL DIE-CUT FOAM SEAL SET AND HARDWARE. PACKAGED WITH A COLOR LOGO HEADER CARD.

W-948 68 Side Marker Lens & Bezel Kit, (8 pcs)

W-948A..... 68 Side Marker Lens Kit, Complete, (20 psc)



SIDE MARKER LENS A

ACCURATE REPRODUCTION SIDE MARKER LENS ASSEMBLY WITH CORRECT TEXT AND SCRIPT. PACKAGED WITH A COLOR LOGO HEADER CARD. 68 CAMARO, 68 CHEVY II, 68 CHEVELLE, 68 FULLSIZE CHEVY, 68 CORVAIR.

Officially Licensed GM Restoration Parts. **GM PART #: 916581**

Restoration Parts

PRO SHOP Series

W-946 68 Clear Side Marker Lens

68 CAMARO, 68 CHEVY II, 69 NOVA 68 CHEVELLE, 68 FULLSIZE CHEVY, 68-69 CORVAIR.

Officially Licensed GM Restoration Parts. **GM PART #: 916632**

Restoration Parts **PRO SHOP**

Series

W-945 68-69 Red Side Marker Lens



W-947

SIDE MARKER GASKET 1

DIE-CUT FOAM SPONGE LENS GASKET SET AS ORIGINAL. PACKAGED WITH A COLOR LOGO HEADER CARD. 68 CAMARO, 68 CHEVY II, 68 CHEVELLE, 69 NOVA, 69 FULLSIZE CHEVY, 68-69 CORVETTE.

GM PART #: 5960511

W-947..... Side Marker Lens Gaskets, Pair



SIDE MARKER NUT SET🛦

SET OF EIGHT PAL TYPE SELF THREADING NUTS FOR SIDEMARKER BEZEL POST DIAMETERS OF 3/16 INCH.

PACKAGED WITH A COLOR LOGO HEADER CARD.

W-947A 68 Side Marker Lens Nut Set, (8 pcs)



W-795

68-69 SIDE MARKER BEZEL

SHOW QUALITY REPRODUCTION. EXACT FIT. HEAVY CHROME. REQUIRES FOUR PER CAR. FRONT OR REAR.

PACKAGED EACH WITH A COLOR LOGO HEADER CARD.

68 CAMARO, 68-69 CHEVY II,

68 CHEVELLE, 68-69 FULLSIZE CHEVY.

GM PART #: 3927459

W-795 68 GM Side Marker Bezel, Each

Over 40 Years of Manufacturing Excellence

PRO SHOP

PRO SHOP

Series

Series



69 SIDE MARKER LENS

ACCURATE REPRODUCTION SIDE MARKER ASSEMBLY WITH LENS AND HOUSING AS ORIGINAL. PACKAGED WITH A COLOR LOGO HEADER CARD.

69 CAMARO, 69 CHEVELLE

Officially Licensed GM Restoration Parts.

GM PART #: 916847 (RED)

W-766 69 Side Marker (red)

69 CAMARO, 69 CHEVELLE, 69 EL CAMINO.

Officially Licensed GM Restoration Parts.

GM PART #: 916813 (AMBER)

W-767 **69 Side Marker (amber)**



69 SIDE MARKER LAMP KIT ...

INCLUDES ALL OUR INDIVIDUALLY AVAILABLE PARTS: FRONT & REAR BEZELS, SIDE MARKERS AND SEAL SET AND INSTALLATION NUT SET DESIRED. BOTH KITS PACKAGED IN A COLOR LOGO BOX.

W-768..... 69 Side Marker Kit (8 pcs)

W-768A 69 Side Marker Kit With

Seal Set & Hardware (20 pcs)



ACCURATE REPRODUCTION DIE-CUT FOAM SEAL SET AS ORIGINAL. PACKAGED WITH A COLOR LOGO HEADER CARD. 69 CAMARO, 69 CHEVELLE.

GM PART #: 3945721 (SEALS)

W-777 69 Side Marker Seal Set (4)

SIDE MARKER NUT SET ...

SET OF EIGHT PAL TYPE SELF THREADING NUTS FOR SIDEMARKER BEZEL POST DIAMETERS OF 3/16 INCH. PACKAGED WITH A COLOR LOGO HEADER CARD.

W-947A 69 Side Marker Lens Nut Set, (8 pcs)

69 CAMARO FRONT SIDE MARKER BEZEL

MIRROR BRIGHT CHROME OVER NICELY FINISHED SHARP CASTINGS, EXACT FIT. FRONT - REQUIRES TWO, PACKAGED EACH WITH A COLOR LOGO HEADER CARD. 69 CAMARO.

GM PART #: 3943269

W-796 69 Camaro Front Side Marker Bezel, Each

69 CAMARO REAR SIDE MARKER BEZEL

MIRROR BRIGHT CHROME OVER NICELY FINISHED SHARP CASTINGS. EXACT FIT. REAR - REQUIRES TWO. PACKAGED EACH WITH A COLOR LOGO HEADER CARD. 69 CAMARO.

GM PART #: 3945715

W-797 69 Camaro Rear Side Marker Bezel, Each















69 CAMARO STANDARD TAIL LIGHT LENS 🛦

HIGHEST QUALITY 69 STANDARD TAIL LAMP LENSES INCLUDE INSTALLED CORRECT POLISHED STAINLESS STEEL TRIM. CORRECT GUIDE LETTERING AND SCRIPTS. EXACT REPRODUCTION. INCLUDES CORRECT BONDED MATTE BLACK INLAYS IN VERTICAL TRIM. SUPERIOR QUALITY, FAITHFUL REPRODUCTION WITH A LIFETIME WARRANTY NOT TO COLOR FADE. PACKAGED IN A COLOR LOGO BOX.

Officially Licensed GM Restoration Parts. GM PART #: RH - 5961568, LH - 5961567

W-483 69 RH Standard Tail Light Lens With Trim W-484 69 LH Standard Tail Light Lens With Trim





69 CAMARO RALLYSPORT TAIL LIGHT LENS

HIGHEST QUALITY 69 LENS INCLUDE INSTALLED CORRECT POLISHED STAINLESS STEEL TRIM. CORRECT GUIDE LETTERING AND SCRIPTS. SUPERIOR QUALITY WITH A LIFETIME WARRANTY NOT TO COLOR FADE. EXACT REPRODUCTION. PACKAGED IN A COLOR LOGO BOX.

Officially Licensed GM Restoration Parts.

GM PART #: RH - 5960963, LH - 5960964

W-114B 69 RH Rallysport Tail Lens With Trim W-114A 69 LH Rallysport Tail Lens With Trim



69 CAMARO MOLDED TAIL LIGHT LENS & HOUSING SEALS A

ACCURATE MOLDED REPRODUCTIONS. RH AND LH, HEAVY DENSITY MATERIAL AS ORIGINAL. EXCELLENT SEALING AND FACTORY APPEARANCE TO INFERIOR FOAM GASKETS.

PACKAGED WITH A COLOR LOGO HEADER CARD.

GM PART #: RH - 5959356, LH - 5959355

W-753 69 Camaro Molded Tail Light Lens & Housing Seals, RH & LH, Pair

Over 40 Years of Manufacturing Excellence



69 CAMARO TAIL LAMP HOUSING STUD & NUT SET 🛦

INCLUDES FIVE ORIGINAL STUD TYPE FASTENERS WITH SELF THREADING WASHER NUTS. STUDS HAVE PRE-CUT THREADS FOR NO PROBLEM INSTALLATIONS. FIVE STUDS WITH NUTS DOES ONE HOUSING.

PACKAGED WITH A COLOR LOGO HEADER CARD. 69 CAMARO.

GM PART #: STUD 7793789

W-382 Stud & Nut Set (5 pieces each)



66-72 LICENSE PLATE LENS

CRYSTAL CLEAR ACRYLIC. CORRECT EMBOSSED TEXT. PACKAGED WITH A COLOR LOGO HEADER CARD.

Officially Licensed GM Restoration Parts. 67-69 CAMARO, 66-70 FULL SIZE, 66-72 NOVA, 66-72 CHEVELLE, 71-73 VEGA. 67-68 FIREBIRD, 71-72 VENTURA, 65-66 CUTLASS.

Restoration PRO SHOP "

Series

W-338

GM PART #: 5955195

W-338 66-72 License Plate Lamp Lens

66-72 REAR LICENSE PLATE LAMP ASSEMBLY A

ACCURATE REPRODUCTION INCLUDES CAD PLATED HOUSING. SOCKET WITH BULB, BROWN COLOR LEAD WIRE (12 INCH) WITH GROMMET AND CORRECT BLACK TERMINAL END. CRYSTAL CLEAR LENS WITH SCRIPT, WHITE COLORED LENS GASKET AND PLATED SCREWS.

PACKAGED WITH A COLOR LOGO HEADER CARD. 67-69 CAMARO, 66-68 CHEVY II, 69-72 NOVA, 66-69 CHEVELLE, 66-69 FULLSIZE CHEVY, 71-72 VENTURA.

GM PART #: 911576, 911242

W-773 66-72 License Plate Lamp Assembly



70-72 REAR LICENSE PLATE LAMP ASSEMBLY 🛕

ACCURATE REPRODUCTION INCLUDES CAD PLATED HOUSING, WITH CORRECT RUBBER COATED CLIP, SOCKET WITH BULB, BROWN COLOR LEAD WIRE (6 INCH) WITH CORRECT BLACK RUBBER CONNECTOR, CRYSTAL CLEAR LENS WITH SCRIPT, WHITE COLORED LENS GASKET AND PLATED SCREWS. PACKAGED WITH A COLOR LOGO HEADER CARD. 70-72 CHEVELLE, 70-72 MONTE CARLO, 70-71 FULLSIZE CHEVY. **GM PART #: 911556**

W-684 70-72 A Body License Plate Lamp Assembly





70-73 CAMARO LICENSE PLATE LAMP ASSEMBLY, HOUSING, LENS & GASKET A

ACCURATE REPRODUCTION OF THE CAD PLATED HOUSING, CRYSTAL CLEAR LENS WITH SCRIPT, AND DIE CUT BLACK GASKET. KIT INCLUDES TWO EACH OF ALL THREE ITEMS FOR COMPLETE INSTALLATION. ALL AVAILABLE INDIVIDUALY

PACKAGED WITH A COLOR LOGO HEADER CARD.

Officially Licensed GM Restoration Parts.

70-73 CAMARO

GM PART #: 917053

W-016 70-73 Camaro License Plate Lamp Kit, 6 Pieces

GM PART #:PART OF ASSEMBLY

W-016A 70-73 Camaro License Plate Lamp Housings, Pair

GM PART #:5955195

W-016B..... 70-73 Camaro License Plate Lamp Lens, Pair

GM PART #:5955194

W-016C..... 70-73 Camaro License Plate Lamp Lens Gaskets, Pair





70-73 CAMARO LICENSE PLATE LENS & GASKET 🗥

ACCURATE REPRODUCTION. CRYSTAL CLEAR LENS WITH CORRECT EMBOSSED TEXT AND DIE CUT BLACK FOAM GASKET.

PACKAGED WITH A COLOR LOGO HEADER CARD.

Officially Licensed GM Restoration Parts.

70-73 CAMARO

GM PART #:LENS: 5962994 GASKET: PART OF ASSEMBLY

W-016E 70-73 Camaro License Plate Lamp Lens With Gasket, 1 Each

Over 40 Years of Manufacturing Excellence



FRONT LICENSE PLATE BRACKETS A

NOT MASS MARKET GENERIC ITEMS. EACH A FAITHFUL REPRODUCTION STAMPED FROM OUR OWN TOOLING. BLACK EDP COATED.

PACKAGED WITH A COLOR LOGO HEADER CARD.

67-68 CAMARO.

GM PART #: 3893807

W-307 67-68 Camaro Front License Plate Bracket

69 CAMARO.

GM PART #: 3945756

W-308 69 Camaro Front License Plate Bracket

70-73 CAMARO (EXC RS). GM PART #: 3966839

W-815 70-73 Camaro Std. Front License Plate Bracket

REAR LICENSE PLATE BRACKET ASSEMBLIES

NOT MASS MARKET GENERIC ITEMS. FAITHFUL REPRODUCTIONS STAMPED FROM OUR OWN TOOLING. OE QUALITY, INCLUDES SPRING MECHANISM. BLACK EDP COATED.

PACKAGED WITH A COLOR LOGO HEADER CARD.

69 CAMARO, 68-72 NOVA, 68-72 CHEVELLE, 68-70 FULLSIZE CHEVY, 71-72 VENTURA.

GM PART #: 3913608

W-309 68-72 Rear License Plate Bracket Assembly

70-77 CAMARO

GM PART #: 3962910

W-977...... 70-77 Camaro Rear License Plate Bracket

66-67 CHEVELLE (EXC. STATION WAGON & EL CAMINO)

GM PART #: 3872148

W-991 66-67 Chevelle Rear License Plate Bracket

LICENSE PLATE MOUNTING HARDWARE

CORRECT MOUNTING HARDWARE AND KITS. 67-69 CAMARO, MANY OTHER GM APPLICATIONS

H-132 License Plate Nut

H-133 License Plate Screw

H-134 67-68 Camaro Front Mount Kit

H-135 69 Camaro Front Mount Kit





ALLEMBLEMSMANUFACTUREDWITHCLASSICHEADQUARTERSTOOLING

W-265



W-190



W-358





W-263



W-264





67 SS FENDER EMBLEM 🔥

SS, PER FENDER SIDE. PACKAGED IN A COLOR LOGO BOX.

Officially Licensed GM Restoration Parts.

GM PART #: 3917718

W-265 67 "SS" Fender Emblem

67 RS FENDER EMBLEM

RS, PER FENDER SIDE. PACKAGED IN A COLOR PRO SHOP LOGO BOX.

Officially Licensed GM Restoration Parts.

GM PART #: 3904573

W-190 67 "RS" Fender Emblem

67 CAMARO FENDER EMBLEM 🗘

Officially Licensed GM Restoration Parts. GM PART #: 3907901

W-358 67 "Camaro" Fender Emblem

65-67 V-FLAG FENDER EMBLEM 🗘

Officially Licensed GM Restoration Parts.

GM PART #: 3840318

W-419 65-67 "V" Flag Fender Emblem

65-67 327 FENDER EMBLEM 🛕

PACKAGED IN A COLOR LOGO BOX.

Officially Licensed GM Restoration Parts. GM PART #: 3865834

W-263 65-67 "327" Fender Emblem

67 350 FENDER EMBLEM

PACKAGED IN A COLOR LOGO BOX. Officially Licensed GM Restoration Parts.

GM PART #: 3905718

W-264 67 "350" Fender Emblem

65-67 396 TURBO-JET V-FLAG FENDER EMBLEM A

Officially Licensed GM Restoration Parts.

GM PART #: 3867312

W-411 65-67 "396 Turbo Flags", Pair

W-411A 65-67 "396 Turbo Flag", Each



























PRO SHOP

Series





ALLEMBLEMS MANUFACTURED WITH CLASSIC HEADQUARTERS TOOLING

68 SS FENDER EMBLEMS 🗘

Officially Licensed GM Restoration Parts. **GM PART #: 3919197**

W-251 68 "SS" Fender Emblems, Pair W-251A 68 "SS" Fender Emblem, Each

68-69 CAMARO FENDER EMBLEM

Officially Licensed GM Restoration Parts. GM PART #: 3916660

W-362 68-69 "Camaro" Fender Emblem

68 RALLYSPORT FENDER EMBLEM

Officially Licensed GM Restoration Parts.

GM PART #: 3916692

W-360 68 "rally-sport" Fender Emblem

68 327 FENDER EMBLEMS A

Officially Licensed GM Restoration Parts. GM PART #: RH - 3927484, LH - 3927483

W-246B 68 RH "327" Fender Emblem W-246A 68 LH "327" Fender Emblem W-246 68 "327" Fender Emblems, Pair

68 350 FENDER EMBLEMS

Officially Licensed GM Restoration Parts. GM PART #: RH - 3927486, LH - 3927485

W-247B 68 RH "350" Fender Emblem W-247A 68 LH "350" Fender Emblem W-247 68 "350" Fender Emblems, Pair

68 "396" FENDER EMBLEMS 🗥

68 CAMARO. FIRST TIME AVAILABLE WITH CORRECT RH & LH EMBLEM SIDES.

Officially Licensed GM Restoration Parts. GM PART #: RH - 3927488, LH - 3927487

W-840 68 "396" Fender Emblems, Pair W-840A 68 "396" LH Fender Emblem W-840B 68 "396" RH Fender Emblem

Restoration Parts

PRO SHOP Series

Restoration Parts

PRO SHOP

Series

Restoration Parts

PRO SHOP

Series

Restoration Parts PRO SHOP

Series

Restoration Parts

PRO SHOP

Series



PRO SHOP Series

W-362 W-360 rally-spor W-246A & 246B W-247A & W-247B

W-840A - B

W-251A

Restoration Parts

Restoration Parts

Restoration Parts

PRO SHOP

PRO SHOP

Series

PRO SHOP To

ALLEMBLEMSMANUFACTUREDWITHCLASSIC HEADQUARTERS TOOLING

W-410A



W-355A



W-356A



W-409A



W-266



W-800



W-024



69 307 FENDER EMBLEM

Officially Licensed GM Restoration Parts. GM PART #: 3957933

Restoration Parts.

Restoration Parts.

PRO SHOP **
Series

W-410 69 "307" Fender Emblem, Pair W-410A 69 "307" Fender Emblem, Each

69 327 FENDER EMBLEM

Officially Licensed GM Restoration Parts. GM PART #: 3953625

W-355..... 69 "327" Fender Emblem, Pair W-355A.... 69 "327" Fender Emblem, Each

69 350 FENDER EMBLEMA

Officially Licensed GM Restoration Parts.
GM PART #: 3953627

W-356..... 69 "350" Fender Emblem, Pair W-356A.... 69 "350" Fender Emblem, Each

69 396 FENDER EMBLEM

Officially Licensed GM Restoration Parts.
GM PART #: 3953629

W-409 69 "396" Fender Emblem, Pair W-409A 69 "396" Fender Emblem, Each

69 SS FENDER EMBLEM

HARDWARE INCLUDED. PACKAGED IN A COLOR LOGO BOX.

Officially Licensed GM Restoration Parts. GM PART #: 3953634

W-266 69 "SS", Per Fender Side

Restoration Parts

PRO SHOP Series

69 Z-28 FENDER EMBLEM▲

PER SIDE. INCLUDES HARDWARE.

Officially Licensed GM Restoration Parts.
GM PART #: 3957935

Restoration Parts

PRO SHOP **
Series

W-800 69 "Z-28" Fender Emblem, Each

70-74 Z-28 FENDER EMBLEM 🛕

NEW CASTING FROM VINTAGE EMBLEM. NOT LIKE CURRENT GM EMBLEMS FROM WORN OUT TOOLING. PER SIDE. INCLUDES HARDWARE CHOOSE WITH MOUNTING STUDS OR ADHESIVE BACKED.

70-74 CAMARO GM PART #: 3981956

W-024 70-74 "Z-28" Fender Emblem, Each

W-024Z 70-74 "Z-28" Fender Emblem, With Adhesive Backing, Each

Over 40 Years of Manufacturing Excellence Compared to the second of the



ALLEMBLEMS MANUFACTURED WITH CLASSIC HEADQUARTERS TOOLING

Restoration Parts

Series

PRO SHOP

67 SS-350 GRILLE EMBLEM

67 CAMARO SS-350 WITH STANDARD OR RALLYSPORT GRILLE. RETAINER AND HARDWARE INCLUDED.

PACKAGED IN A COLOR LOGO BOX.

Officially Licensed GM Restoration Parts.

GM PART #: 3916610 EMBLEM - 3899891 RETAINER

W-868 67 "SS-350" Grille Emblem With Retainer

67-68 SS WITH RS GRILLE EMBLEM

67 CAMARO RS/SS. RETAINER AND HARDWARE INCLUDED. PACKAGED IN A COLOR LOGO BOX.

Restoration Parts

PRO SHOP Series

Officially Licensed GM Restoration Parts.

GM PART #: 3921860 EMBLEM - 3899891 RETAINER

W-867 67-68 "SS" with RS Grille Emblem & Retainer

67-68 RS GRILLE EMBLEM

RETAINER AND HARDWARE INCLUDED.

Officially Licensed GM Restoration Parts.

GM PART #: 3907915

Restoration Parts

PRO SHOP Series

W-412 67-68 "RS" Grille Emblem With Retainer

68 STANDARD FRONT GRILLE EMBLEMA

RETAINER AND HARDWARE INCLUDED.

Officially Licensed GM Restoration Parts.

GM PART #: 3916665

Restoration Parts

PRO SHOP

Restoration Parts

Series

PRO SHOP

W-248 68 Std Grille Emblem With Retainer

W-248-1 68 Std Grille Emblem Retainer Only

SS FRONT GRILLE EMBLEMS (WITH STANDARD GRILLE)

RETAINER AND HARDWARE INCLUDED. PACKAGED IN A COLOR LOGO BOX.

Officially Licensed GM Restoration Parts.

GM PART #: (68) 3981921 (69) 6263015

W-612 68 "SS" Grille Emblem With Retainer W-611 69 "SS" Grille Emblem With Retainer

69 Z-28 FRONT GRILLE EMBLEM▲

RETAINER AND HARDWARE INCLUDED.

Officially Licensed GM Restoration Parts.

GM PART #: 3958642



W-801 69 "Z-28" Grille Emblem With Retainer



Restoration Parts

Series

Restoration Parts

Series

Restoration Parts

Series

PRO SHOP **

PRO SHOP To

PRO SHOP



<u>Classic Headquarters</u>

Over 40 Years of Manufacturing Excellence

ALLEMBLEMS MANUFACTURED WITH CLASSIC HEADQUARTERS TOOLING

W-125



W-249



W-149



W-125A



W-393



W-250



W-802



69 STANDARD GRILLE EMBLEM 🗥

PACKAGED IN A COLOR LOGO BOX WITH HARDWARE.

Officially Licensed GM Restoration Parts.

GM PART #: 3958639

W-125 69 Grille Bow Tie Emblem With Retainer



PACKAGED IN A COLOR LOGO BOX. HARDWARE INCLUDED.

Officially Licensed GM Restoration Parts.

GM PART #: 3958641

W-249 69 "RS" Grille Emblem With Retainer

69 SS WITH RS GRILLE EMBLEM 🗘

PACKAGED IN A COLOR LOGO BOX. HARDWARE INCLUDED.

Officially Licensed GM Restoration Parts.

GM PART #: 3958640

W-149 69 SS W/RS Grille Emblem With Retainer

69 STANDARD GRILLE EMBLEM RETAINER

Officially Licensed GM Restoration Parts.

GM PART #: 39545757

W-125A 69 Emblem Retainer Only

Restoration Parts

PRO SHOP Series

69 SS REAR TAILPAN EMBLEM

PACKAGED IN A COLOR LOGO BOX WITH HARDWARE.

Officially Licensed GM Restoration Parts. **GM PART #: 8701110**

W-393..... 69 "SS" Rear Panel Emblem



PRO SHOP Series

69 RS REAR TAILPAN EMBLEM

PACKAGED IN A COLOR LOGO BOX WITH HARDWARE.

Officially Licensed GM Restoration Parts.

GM PART #: 8701129

Restoration Parts **PRO SHOP** " Series

W-250 69 "RS" Rear Panel Emblem

69 Z-28 REAR TAILPAN EMBLEM 🗥

PACKAGED IN A COLOR LOGO BOX WITH HARDWARE.

Officially Licensed GM Restoration Parts. GM PART #: 8701333

Restoration Parts PRO SHOP Series

W-802 69 "Z-28" Tailpan Emblem, Each

Over 40 Years of Manufacturing Excellence



ALLEMBLEMS MANUFACTURED WITH CLASSIC HEADQUARTERS TOOLING

67 "CHEVEROLET" HEADER PANEL AND **DECK LID EMBLEM**

Officially Licensed GM Restoration Parts. GM PART #: 3910000

W-359 "Chevrolet" Emblem, Each



PRO SHOP Series

67 "CAMARO" HEADER PANEL AND DECK LID EMBLEM

Officially Licensed GM Restoration Parts. GM PART #: 3912192

W-357 "Camaro" Emblem, Each



PRO SHOP Series

68-69 HEADER PANEL AND DECK LID EMBLEM

Officially Licensed GM Restoration Parts.

GM PART #: 3916654

W-361 "Camaro By Chevrolet" Emblem, Each

Restoration Parts

PRO SHOP "

69 "302" HOOD EMBLEM▲

Officially Licensed GM Restoration Parts.

GM PART #: 3961496

W-866 69 "302" Hood Emblem, Each



PRO SHOP

70 CAMARO DECK LID EMBLEM

Officially Licensed GM Restoration Parts.

GM PART #: 8704053

Restoration Parts PRO SHOP

Series

W-361A "Camaro By Chevrolet" Emblem, Each

70 CAMARO HEADER PANEL EMBLEMA

NEW TOOLING, ACCURATE REPRODUCTION. Officially Licensed GM Restoration Parts.

GM PART #: 3981899/3982037

W-749..... "Camaro" Header Emblem



PRO SHOP


70-74 CAMARO FENDER EMBLEM🕰

Officially Licensed GM Restoration Parts.

GM PART #: 9632310

W-751 "Camaro" Fender Emblem, Each







W-357




W-866





W-749







Camaro Templates

1967-1969 CAMARO EMBLEM AND BODY TEMPLATE KITS A

THE SOLUTION TO INSTALLING EMBLEMS AND BODY MOLDINGS ON NEW SHEETMETAL. EASY TO USE FULL SIZE DIGITALLY RENDERED EMBLEM PLACEMENT TEMPLATES EXACTLY LOCATE ALL BODY, FENDER, HOOD, HEADER AND TRUNK LID EMBLEM HOLES QUICKLY AND PROFESSIONALLY. TEMPLATES ALSO AVAILABLE FOR 67-68 RS LOWER BODY MOLDINGS, 69 REAR QUARTER PANEL LOUVERS, RS BACKUP LAMPS, ANTENNA HOLE PLACEMENT, 68 SIDEMARKER LOCATIONS, AND 68-69 RS FENDERWELL TEMPLATES.

FMRI FM TFMDI ATF KITS

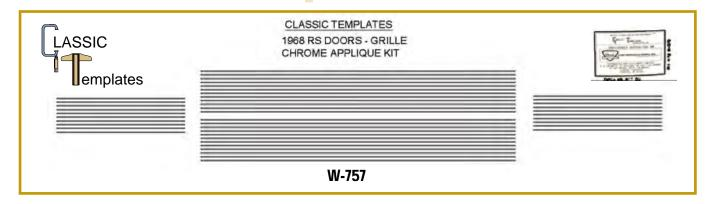
EINIBLEINI TEINIPLATE KITS	
W-70067 Std 327 Emblem Template Kit	Clavic Ex
W-70167 327 RS Emblem Template Kit	Classic Ex
W-70267 SS-350 Emblem Template Kit	TEAD OF REAL PROPERTY.
W-70367 SS-396 Emblem Template Kit	
W-70568 327 Std Emblem Template Kit	
W-70668 327 RS Emblem Template Kit	Nn. 32
W-70768 SS-350 Emblem Template Kit	
W-70868 SS-396 Emblem Template Kit	/-11/94 3/94 EA
W-70968 Z-28 Emblem Template Kit	77/84.51/
W-71068 Z-28 with RS Emblem Template Kit	100 1000
W-71469 Std 250 Emblem Template Kit	000
W-71269 Std 307 Emblem Template Kit	CORN THE MARKE SUPPORT
W-71569 Std 327 Emblem Template Kit	
W-71369 Std 350 Emblem Template Kit	CLASSIC TEMP
W-71469 RS with 250 Emblem Template Kit	
W-71869 RS with 307 Emblem Template Kit	Canara 1007
W-71769 RS with 327 Emblem Template Kit	COPYRIGHT 1997
W-71669 RS with 350 Emblem Template Kit	
W-72069 SS-350 Emblem Template Kit	
W-71969 SS-396 Emblem Template Kit	
W-72269 Z-28 Emblem Template Kit (w/o 302 hoo	•
W-72169 Z-28 with RS Emblem Template Kit (w/o	302 hood emblem)

W-72369 302 Cowl Hood Emblem Template



BODY TEMPLATES
W-72667-69 Camaro Rear Antenna Template (also Firebird)
W-70467 Camaro RS Lower Molding Templates
W-71168 Camaro RS Lower Molding Templates
W-82668 Camaro rear quarter sidemarkers
W-72569 Camaro Quarter Panel Louver Templates
W-72467-68 Camaro RS Backup Light Template Kit
W-72769 Camaro RS Backup Light Template Kit
W-72867-68 Camaro Front Antenna Template (also Firebird)
W-72969 Camaro Front Antenna Template (also Firebird)

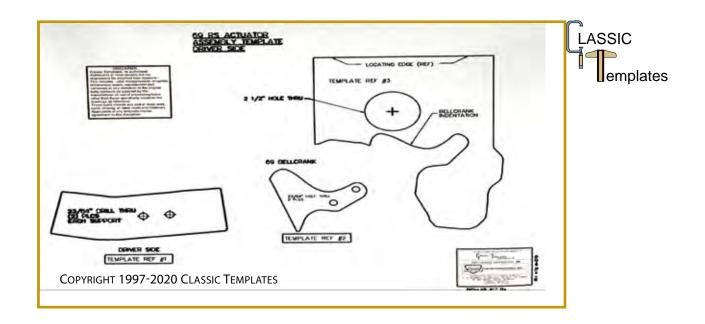




68 RALLYSPORT GRILLE & HEADLAMP DOOR APPLIQUE SET **A**

HIGH TECH, ULTRA THIN CHROME FOR RESTORING ORIGINAL PLASTIC HEADLAMP DOOR AND GRILLE. DIE CUT TO EXACT SHAPE WITH AN INTERGRATED ADHESIVE BACK THAT MAKES INSTALLATION EASY. MAKES AN OTHERWISE GOOD ORIGINAL CENTER GRILLE AND RH AND LH HEADLAMP DOOR COVERS LOOK LIKE NEW! (GRILLE AND HEADLAMP DOORS NOT INCLUDED.) PROPERLY APPLIED APPLIQUE WILL REMAIN SECURELY ATTACHED THROUGH WASHINGS AND ELEMENTS FOR YEARS.

W-757...... 68 Camaro RS Grill And Headlamp Door Applique



RALLYSPORT FENDERWELL TEMPLATE KITSA

TEMPLATES ACCURATELY LOCATE ALL NEEDED MODIFICATION POINTS TO STANDARD FENDERWELLS ALLOWING EASY AND ACCURATE INTALLATION OF ALL RS COMPONENTS.

W-878	68 RS Fenderwell	Template Kit
W-879	. 69 RS Fenderwell	Template Kit



Chevy II / Nova Templates

1962-1972 NOVA EMBLEM AND BODY TEMPLATE KITS 🛦

THE SOLUTION TO INSTALLING EMBLEMS AND BODY MOLDINGS ON NEW SHEETMETAL. EASY TO USE FULL SIZE DIGITALLY RENDERED EMBLEM PLACEMENT TEMPLATES EXACTLY LOCATE ALL BODY, FENDER, AND TRUNK LID EMBLEM HOLES QUICKLY AND PROFESSIONALLY.

W-1220 62-63 Nova 400 Quarter Panel Emblem Template Kit
W-1221 63 Nova SS Quarter Panel Emblem Template Kit
W-1222 62-64 Nova 6 Cylinder Fender Emblem Template Kit
W-1223 62-63 Nova 300 Quarter Panel Emblem Template Kit
W-1224 64 Nova "V" Fender Emblem Template Kit
W-1225 64 Nova Standard Fender Panel Emblem Template Kit
W-1226 64 Nova SS Fender Emblem Template Kit
W-1227 64 Nova Plain Quarter Panel Emblem Template Kit
W-1228 62-65 Nova 283/Flag Fender Emblem Template Kit
W-1229 65 Nova SS Trim Template Kit
W-1230 65 Nova Standard Quarter Panel Emblem Template Kit
W-1232 65 Nova 230/250 Fender Emblem Template Kit
W-1231 65 Nova SS Quarter Panel Emblem Template Kit W-1232 65 Nova 230/250 Fender Emblem Template Kit W-1233 66 Nova Fender Molding Template Kit W-1233 66 Nova Fender Molding Template Kit
W-1234 66 Nova Trunk Lid Trim Template Kit
W-1235 66-67 Nova Standard Quarter Panel Emblem Template Kit
W-1236 66-67 Nova SS Quarter Panel Emblem Template Kit
W-1237 66-67 Nova Standard V-8 Fender Flag Emblem Template Kit
W-1238 66-67 Nova Standard V-8 Fender Flag/Engine Emblem Template Kit
W-1239 66-67 Nova 230/250 Fender Emblem Template Kit
W-1240 67 Nova Trunk Lid Trim Template Kit
W-1241 70 Nova Trunk Lid Emblem Template Kit
W-1242 70 Nova 350 Fender Emblem Template Kit
W-1245 62-65 Rear Antenna Driver Side Template Kit
W-1246 62-65 Front Antenna Passenger Side Template Kit
W-1247 62-65 Rear Antenna Passenger Side Template Kit
W-1248 66-67 Front Antenna Passenger Side Template Kit
W-1249 66-67 Rear Antenna Passenger Side Template Kit

W-1250 68-72 Front Antenna Passenger Side Template Kit

Over 40 Years of Man<mark>u</mark>facturing Exce<mark>ll</mark>ence

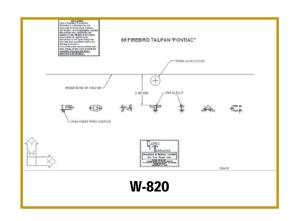


Pontiac Templates

1966-1973 PONTIAC EMBLEM TEMPLATE KITS A

THE SOLUTION TO INSTALLING EMBLEMS AND BODY MOLDINGS ON NEW SHEETMETAL EASY TO USE FULL SIZE DIGITALLY RENDERED EMBLEM PLACEMENT TEMPLATES EXACTLY LOCATE BODY, FENDER, HOOD, TAILPAN AND TRUNK LID EMBLEM HOLES QUICKLY AND PROFESSIONALLY.

W-820 69 Firebird "P-O-N-T-I-A-C" Tailpan Template
W-821 67-69 Firebird "400" Deck lid Template
W-822 69 GTO "RAM AIR" Hood Decal placement
W-823 70-73 "G-T-0" DECK LID
W-824 66 "GTO" FRONT FENDERS
W-825 66 "GTO" REAR QUARTER PANELS
W-827 67-68 FIREBIRD "P-O-N-T-I-A-C" DECK LID
W-828 67-68 Firebird Front Fender Script Template
W-726 67-69 Firebird Rear Antenna Template
W-728 67-68 Firebird Front Antenna Template
W-729 69 Firebird Front Antenna Template



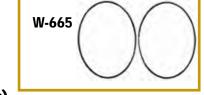
Dash Appliques

DASH INSTRUMENT CLUSTER CHROME APPLIQUES

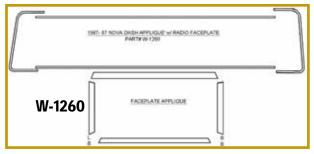
HIGH TECH, ULTRA THIN, NEARLY INDESTRUCTIBLE CHROME MYLAR TRIM EDGING FOR RESTORING THAT HARD TO FIND INSTRUMENT CLUSTER. DIE CUT TO EXACT SHAPE WITH AN INTEGRATED ADHESIVE BACK MAKES INSTALLATION EASY. MAKES AN OTHERWISE GOOD ORIGINAL DASH HOUSING LOOK LIKE NEW! INCLUDES INSTALLATION INSTRUCTIONS FOR ON AND OFF CAR INSTALLATION.

In Stock.

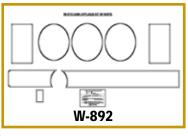
W-665...... 67-68 F- Body Dash Instrument Bezel Applique (2piece)
W-1260..... 66-67 Chevy II Dash And Radio Applique
W-892..... 69 GTO Dash Instrument Bezel Applique Set (8 pieces)
W-894..... 70-72 GTO Dash Instrument Bezel Applique Set (16 pieces)



GTO!







rs Inc.

67 CAMARO RALLYSPORT SYSTEM KITA

EVERYTHING NEEDED INCLUDED! (EXCEPT WIRING HARNESS)
PACKAGED IN A SINGLE DOUBLE WALL HEAVY DUTY LOGO BOX.
COMPLETE AND TECHNICALLY CORRECT. CONTAINS ALL MECHANICAL
AND NEEDED ELECTRICAL COMPONENT PARTS OF THE HIDEAWAY
HEADLAMP OPTION, INCLUDING HARDWARE. USA ASSEMBLED RH
AND LH HEADLAMP ASSEMBLIES INCLUDE: HOUSING, HINGE PLATE,
DOOR BACKING PLATE, OUTER BLACK HEADLAMP DOOR COVER
WITH MOLDING (ATTACHED WITH CORRECT RIVETS) AND DOOR STOP
CUSHION, PIVOT ARM, MOTOR MOUNTING PLATE, DRIVE WASHER AND
NUT SET, SEALED BEAM ADJUSTING SCREWS, ALL BUSHINGS, NUTS



AND HARDWARE. INCLUDES RHAND LH LATEST GENERATION HEADLAMP MOTORS, RELAY MOUNTING PLATE, THREE "DELCO-REMY" SCRIPT HEADLAMP RELAYS, FOUR HEADLAMP LIMIT SWITCHES, SWITCH HARDWARE SET, LIMIT SWITCH BRACKET SET, SWITCH BRACKET HARDWARE SET, SYSTEM CIRCUIT BREAKER, AND A COMPLETE HARDWARE INSTALLATION PACK. INCLUDES A 1967 440 PAGE ASSEMBLY MANUAL WITH AN ILLUSTRATED 12 PAGE SECTION ON INSTALLATION.

W-906 67 Camaro Rallysport System Kit

(NOTE: ADAPTER BRACKETS TO CONVERT STANDARD TO R'S FENDERS NOT INCLUDED. AVAILABLE WITH KIT PURCHASE ONLY. W-918 67-68 RS FENDER ADAPTER BRACKETS, PAIR)





68 AND 69 CAMARO RALLYSPORT SYSTEM KITSA

EVERYTHING NEEDED INCLUDED! PACKAGED IN A SINGLE DOUBLE WALL HEAVY DUTY LOGO BOX. COMPLETE AND TECHNICALLY CORRECT. CONTAINS ALL MECHANICAL AND NEEDED ELECTRICAL AND VACUUM COMPONENT PARTS OF THE HIDEAWAY HEADLAMP OPTION, INCLUDING HARDWARE. USA ASSEMBLED RH AND LH HEADLAMP ASSEMBLIES INCLUDE: HEADLAMP HOUSING, HINGE PLATE, DOOR BACKING PLATE, OUTER BLACK HEADLAMP DOOR COVER WITH MOLDING (ATTACHED WITH CORRECT RIVETS) AND DOOR STOP CUSHION, BELLCRANK, LOWER BELLCRANK SUPPORT BRACKET WITH BLIND NUTS, OVER CENTER MECHANISM, SPRING, BEAM ADJUSTING SCREWS, ALL BUSHINGS AND HARDWARE. INCLUDES HEADLAMP SWITCH, VACUUM RELAY ASSEMBLY, CORE SUPPORT DOOR STOP BRACKETS PAIR, TWO VACUUM ACTUATORS, VACUUM TANK, ACTUATOR SHIELDS-PAIR, COLOR CODED SYSTEM HOSE KIT, TWO ACTUATOR CLEVIS PIN SETS, ACTUATOR REAR SUPPORT BRACKETS-PAIR, WITH TWO CLAMP BRACKETS AND A COMPLETE HARDWARE INSTALLATION PACK. INCLUDES AN ASSEMBLY MANUAL WITH AN ILLUSTRATED SECTION ON INSTALLATION AND FENDERWELL TEMPLATES TO MODIFY EXISTING STANDARD FRONT FENDERWELLS INCLUDED.

W-908 68 Camaro Rallysport System Kit (with chrome edge doors)
W-907 68 Camaro Rallysport System Kit (without chrome edge doors)

W-909 69 Camaro Rallysport System Kit

(NOTE: ADAPTER BRACKETS TO CONVERT STANDARD TO RS FENDERS NOT INCLUDED. AVAILABLE WITH KIT PURCHASE ONLY. W-918 67-68 RS FENDER ADAPTER BRACKETS, PAIR)

Over 40 Years of Manufacturing Excellence



67 RALLYSPORT CAMARO HEADLAMP ASSEMBLY

COMPLETE ASSEMBLY INCLUDES: HEADLAMP HOUSING, HINGE PLATE, DOOR BACKING PLATE, OUTER BLACK EGG CRATE HEADLAMP DOOR COVER WITH MOLDING (ATTACHED WITH CORRECT RIVETS) AND DOOR STOP CUSHIONS, PIVOT ARM, MOTOR MOUNTING PLATE, DRIVE WASHER AND NUT SET, NYLON DISCS, SEALED BEAM ADJUSTING SCREWS, ALL BUSHINGS, NUTS AND HARDWARE, COMPLETELY ASSEMBLED. PACKAGED IN A HEAVY WALL LOGO BOX.

W-472 67 Camaro RH Rallysport Headlamp Assembly W-473 67 Camaro LH Rallysport Headlamp Assembly



68 RALLYSPORT CAMARO HEADLAMP ASSEMBLY

COMPLETE ASSEMBLY INCLUDES: HEADLAMP HOUSING, HINGE PLATE, DOOR BACKING PLATE, OUTER BLACK CORRECT 68 HEADLAMP DOOR COVER WITH TRIM MOLDING (ATTACHED WITH ACCURATE REPRODUCTION RIVETS) AND DOOR STOP CUSHIONS, BELLCRANK, LOWER BELLCRANK SUPPORT BRACKET, OVER CENTER MECHANISM WITH SPRING, SEALED BEAM ADJUSTING SCREWS, ALL BUSHINGS AND HARDWARE, COMPLETELY ASSEMBLED.

PACKAGED IN A HEAVY WALL LOGO BOX.

W-474 68 RH Rallysport Headlamp Assembly, Black W-475..... 68 LH Rallysport Headlamp Assembly, Black



68 RS CAMARO HEADLAMP ASSEMBLY WITH CHROME EDGE DOOR COVER

COMPLETE ASSEMBLY AS ABOVE UPGRADED WITH BLACK OE STYLE DOOR COVERS WITH TECHNICALLY CORRECT GILDED CHROME HORIZONTAL EDGE TRIM. COMPLETELY ASSEMBLED. PACKAGED IN A HEAVY WALL LOGO BOX.

W-680 68 RH RS Headlamp Assembly, With Chrome W-681 68 LH RS Headlamp Assembly, With Chrome



69 RALLYSPORT CAMARO HEADLAMP ASSEMBLY A

COMPLETE ASSEMBLY INCLUDES: HEADLAMP HOUSING, HINGE PLATE, DOOR BACKING PLATE, BELLCRANK AND BELLCRANK SUPPORT BRACKET, SPRING, MOUNTING PLATE, ALL BUSHINGS, SEALED BEAM ADJUSTING SCREWS AND NEEDED HARDWARE. COMPLETELY ASSEMBLED.

PACKAGED IN A HEAVY WALL LOGO BOX.

W-500 69 Camaro RH Rallysport Headlamp Assembly W-501 69 Camaro LH Rallysport Headlamp Assembly





<u>Classic Headquarters</u>

Over 40 Years of Manufacturing Excellence



68-69 RS CAMARO VACUUM ACTUATOR▲

OUR OWN CHQ TOOLING CARRIES A FULL 1 YEAR WARRANTY AGAINST LEAKAGE OR FAILURE BACKED BY OUR OWN NO HASSLE REPLACEMENT OR REFUND WARRANTY. EACH



PRO SHOP

Restoration ACTUATOR TESTED FOR OPERATION AT TIME OF Parts

MANUFACTURE AND ACAIN DEFORM THE OPERATION AT TIME OF THE OPERATION AT TIME OPERAT MANUFACTURE AND AGAIN BEFORE PACKAGING. **EXACT REPRODUCTION INCLUDING CORRECT** PLATING AND DUST BOOT.

PACKAGED IN A COLOR LOGO BOX.

Officially Licensed GM Restoration Parts.

68-69 CAMARO RS

GM PART #: 5638486

W-299 68-69 RS Vacuum Actuator, Each

W-299A Actuator Dust Boot Only





W-468

W-469





W-470

W-471





W-252A

W-252B

RALLYSPORT HEADLAMP HOUSINGS ACCURATE STAMPINGS AND ASSEMBLY, GLOSS

BLACK COATED. 67 INCLUDES ATTACHED MOTOR PLATE. EACH PACKAGED WITH A COLOR LOGO HEADER CARD.

GM PART #: RH - 3898180, LH - 3898179 67 CAMARO RS.

W-468 67 RH RS Headlamp Housing

W-469 67 LH RS Headlamp Housing GM PART #: RH - 3925446, LH - 3925445

68 CAMARO RS.

W-470 68 RH RS Headlamp Housing

W-471 68 LH RS Headlamp Housing

GM PART #: RH - 3945702, LH - 3945701 69 CAMARO RS.

W-252A 69 RH RS Headlamp Housing

W-252B 69 LH RS Headlamp Housing

67-73 HEADLAMP CAPSULE BUCKETS A

STAMPED STEEL, EDP COATED. (NOTE: THE 69 RS CAMARO USES A RH ON THE LH AND VICE VERSA). PACKAGED WITH A COLOR LOGO HEADER CARD. 67-69 CAMARO, 68-73 NOVA, 70 MONTE CARLO.

GM PART #: 5957684

W-699 67-73 Headlamp Bucket, LH

GM PART #: 924535

W-698..... 67-73 Headlamp Bucket, RH



MOUNTING HARDWARE KITS PAGE 29

<u>Classic Headquarters</u>

Over 40 Years of Manufacturing Excellence



67 RS HEADLAMP DOOR COVERS

EXCLUSIVE! NEW HIGH QUALITY REPRODUCTION 67 ONLY RS HEADLAMP DOOR COVER WITH EQUAL HEIGHT HORIZONTAL AND VERTICAL EGG CRATE DESIGN. (68 RS DOORS AND CENTER GRILLES HAVE RAISED HORIZONTAL EDGES TO ALLOW THE 68 STYLE CHROME ACCENT TRIM APPLICATION.) CLEAN INJECTION MOLDING, ORIGINAL HEAVY WEIGHT. QUALITY WORKMANSHIP.

PACKAGED WITH A COLOR LOGO HEADER CARD. GM PART #: RH - 3919064, LH - 3919063

W-925 67 RS Door Cover, LH Black W-924 67 RS Door Cover, RH Black



68 RS HEADLAMP DOOR COVERS

ACCURATE REPRODUCTION 68 ONLY RS HEADLAMP DOOR COVERS WITH HORIZONTAL RIBS


HIGHER THAN VERTICALS. AVAILABLE WITH OR WITHOUT TECHNICALLY CORRECT GILDED CHROME ACCENT APPLIED TO TRIM. CLEAN INJECTION MOLDING, ORIGINAL HEAVY WEIGHT. QUALITY WORKMANSHIP.

PACKAGED WITH A COLOR LOGO HEADER CARD.

W-923 68 RS Door Cover, LH Black

W-922 68 RS Door Cover, RH Black

W-921 68 RS Door Covers, Pair, Chrome



69 RS INNER CHROME HEADLAMP DOORS

HIGH QUALITY, EXCEPTIONALLY CLEAN AND ACCURATE CASTINGS. CHROME PLATED AS ORIGINAL.

PACKAGED IN MOLDED STYRENE FOAM AND COLOR LOGO BOXED. 69 CAMARO RS.

Officially Licensed GM Restoration Parts.

GM PART #: RH - 3958006, LH - 3958005

W-579 69 RS Inner Chrome Doors, Pair

W-579A 69 RH RS Inner Chrome Door

W-579B 69 LH RS Inner Chrome Door



69 RS OUTDOOR HEADLAMP DOOR COVERS

DIE CAST WITH BLACK PRIMER COATING FOR EASY FINISHING AND PAINTING. PACKAGED WITH STUD PROTECTING DENSE FOAM AND A COLOR LOGO HEADER CARD. 69 CAMARO RS.

GM PART #: RH - 3958004, LH - 3958003

W-102A 69 RH Outer Headlamp Door W-102B 69 LH Outer Headlamp Door





69 CAMARO OUTER RS DOOR HARDWARE, BOTH DOORS 1

CORRECT MOUNTING HARDWARE FOR ATTACHING OUTER RS DOOR TO INNER DOOR.

...... 69 Camaro Outer RS Door Hardware, Both Doors

PRO SHOP



Over 40 Years of Manufacturing Excellence Uarters Inc.





68 RS ACTUATOR SHIELD

TECHNICALLY CORRECT, INJECTION MOLDED, WITHOUT NUMERALS AS ORIGINAL. CORRECT BLACK ABS AS ORIGINAL. EXACTFITANDAPPEARANCE REPRODUCTION. (1968 DID NOT HAVE AN EMBOSSED PART NUMBER). PACKAGED WITH A COLOR LOGO HEADER CARD. 68 CAMARO RS.

Officially Licensed GM Restoration Parts.

GM PART #: RH - 3925476, LH - 3925475

W-137A 68 LH Shield W-137B 68 RH Shield

W-137C 68 RH & LH Shield, Pair

69 RS ACTUATOR SHIELDA

CORRECT ABS AS ORIGINAL, WITH EMBOSSED ORIGINAL GM PART NUMBERS.

PACKAGED WITH A COLOR LOGO HEADER CARD..

Officially Licensed GM Restoration Parts.

68 CAMARO RS


GM PART #: RH - 3943284, LH - 3943283

W-138A 69 LH Shield W-138B 69 RH Shield

W-138C 69 RH & LH Shield, Pair







68-69 ACTUATOR SHIELD MOUNTING KIT▲

CORRECT HARDWARE TO MOUNT BOTH ACTUATOR SHIELDS 68-69 CAMARO RS.

H-125 68-69 Actuator Shield Mounting Kit

RALLYSPORT HEADLAMP DOOR HINGE PLATEAL

DIECAST HINGE PLATE UNPAINTED AS ORIGINAL. USE ON BOTH RH OR LH HEADLAMP ASSEMBLY. PACKAGED WITH A COLOR LOGO HEADER CARD. 67-68 CAMARO RS.

GM PART #: 3918873

W-389 67-68 RS Hinge Plate, RH or LH

GM PART #: 3945711 69 CAMARO RS.

W-189 69 RS Hinge Plate, RH or LH

67-68 RS HEADLAMP DOOR BACKING PLATES

DIECAST RS HEADLAMP DOOR BACKING PLATE FOR 67 AND 68. INCLUDES FOUR BLACK COATED PHILLIPS MACHINE SCREWS FOR DOOR COVER ATTACHMENT. EACH PACKAGED WITH A COLOR LOGO HEADER CARD. 67-68 CAMARO RS.

GM PART #: RH - 3914748. LH - 3914747

W-261 67-68 RH RS Door Backing Plate W-262 67-68 LH RS Door Backing Plate

Over 40 Years of Manufacturing Excellence Ualles Inc



69 RS HEADLAMP DOOR BACKING PLATES

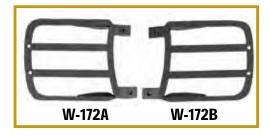
DIECAST 69 RS HEADLAMP DOOR BACKING PLATE. PAINTED SEMI-FLAT BLACK.

PACKAGED WITH A COLOR LOGO HEADER CARD.

69 CAMARO RS.

GM PART #: RH - 3945714, LH - 3945713

W-172A 69 RH Door Backing Plate W-172B 69 LH Door Backing Plate



67 RALLYSPORT BUSHING SETS

INCLUDES ALL HEADLAMP ASSEMBLY BUSHINGS, WAVE WASHERS AND FOUR CORRECT COLOR MYLAR RS MOTOR FRICTION DISCS. 14 PIECES.

PACKAGED WITH A COLOR LOGO HEADER CARD. 67 CAMARO RS.

W-184 67 RS Bushing Set (10 pieces)

W-184A 67 RS Bushing & Nylon Disc Set (14 pieces)

W-186 67 RS Nylon Disc Set Only (4 discs)




68-69 RALLYSPORT BUSHING SET (24 PIECES)

WITH 24 PIECES, THIS KIT HAS EVERYTHING NEEDED TO REFURBISH 68 AND 69 RS HEADLAMP ASSEMBLIES. UNLIKE OTHERS OFFERED ELSEWHERE, *ALL* BUSHINGS AND WAVE WASHERS REQUIRED, INCLUDING CLEVIS PIN BUSHINGS, ARE INCLUDED.

PACKAGED WITH A COLOR LOGO HEADER CARD. 68-69 CAMARO.

W-185 68-69 RS Bushing Set, 24 Pieces



67-69 RS SHOULDERED DOOR BOLT

SUPERIOR QUALITY ONE PIECE REPRODUCTIONS OF ORIGINAL HINGE AND DOOR SPECIAL SHOULDERED BOLTS. PLATED. SET OF THREE DOES ONE HEADLAMP ASSEMBLY.

SET PACKAGED WITH A COLOR LOGO HEADER CARD. 67-69 CAMARO RS.

GM PART #: 3899863

W-154..... RS Shouldered Door Bolt, Bulk W-154B..... RS Shouldered Door Bolt Set, (3)



67-69 RS HINGE BOLT WITH NUT▲

BOLT AND NUT FAITHFUL REPRODUCTIONS. PLATED. PACKAGED WITH A COLOR LOGO HEADER CARD. 67-69 CAMARO RS

GM PART #: 3903453

W-164 RS Hinge Bolt With Nut





Classic Headquarters Over 40 Years of Manufacturing Excellence







67 RS MOTOR NUT AND DRIVE WASHER SET ...

SHOULDERED NUTS, LARGE SLOTTED WASHERS AND CORRECT LARGE DIAMETER SPRING STEEL CONE (BELLEVILLE) WASHERS TO PROPERLY TENSION FRICTION DISCS. TECHNICALLY CORRECT. PACKAGED WITH A COLOR LOGO HEADER CARD. 67 CAMARO RS.

W-187A	67 Motor Hardware Set. (8 piece)
W-187	67 Motor Washer Set Only (4 piece)

67 RS HEADLAMP LIMIT SWITCH ASSEMBLY

NEW! TECHNICALLY CORRECT HOUSING & COLOR. SEALANT. BUTTON AND ATTACHED GROUND WIRE WITH CORRECT SERRATED EYELET. CONNECTION SHRINK TUBED AS ORIGINAL. PACKAGED WITH A COLOR LOGO HEADER CARD. 67 CAMARO RS. GM PART #: 3906179

W-205 67 RS Limit Switch With Pigtail, Each



67 RS LIMIT SWITCH BRACKET SET ...

TECHNICALLY CORRECT LIMIT SWITCH BRACKETS INCLUDE SMALL RUBBER MOLDED BUMPERS. MOUNTS TO HEADLAMP ASSEMBLIES AND RADIATOR CORE SUPPORT. CORRECT FOUR BRACKET SET WITH ATTACHED BUMPERS.

PACKAGED WITH A COLOR LOGO HEADER CARD. 67 CAMARO RS. GM PART #: RH - 3916734 - 33, LH - 3906176 - 75

W-398 67 Limit Switch Bracket Set



67 RS LIMIT SWITCH HARDWARE SET ...

TECHNICALLY CORRECT PLATED BOLTS, NUTS, FLAT AND STAR WASHERS. SET MOUNTS ALL FOUR LIMIT SWITCHES TO BRACKETS. 32 PIECES. PACKAGED WITH A COLOR LOGO HEADER CARD. 67 CAMARO RS.

GM PART #: SCREW 423582, NUT 134530, WASHER 131014

W-398A 67 Limit Switch Hardware Set



67 RS HEADLAMP MOTOR DRIVE ARM

ACCURATE DIE STAMPED STEEL REPRODUCTION. BLACK EDP COATED. MOTOR SHAFT TO HEADLAMP DOOR. PACKAGED WITH A COLOR LOGO HEADER CARD. 67 CAMARO RS.

GM PART #: 4917702

W-388 67 RS Headlamp Motor Drive Arm



67 RS FACTORY MOTOR HOUSING

USA MADE REPRODUCTION. INJECTION MOLDED HIGH STRENGTH NYLON. USE WITH ORIGINAL RS MOTORS.

EACH PACKAGED WITH A COLOR LOGO HEADER CARD. 67 CAMARO RS.

GM PART #: PART OF MOTOR ASSEMBLY

W-136 67 RS Motor Housing

Over 40 Years of Manufacturing Excellence



W-806

67 RS RELAY BOARD ASSEMBLY W/CIRCUIT BREAKER

COMPLETE REPRODUCTION ASSEMBLY WITH ALL CORRECT PARTS FOR 67 CAMARO RS. DIE STAMPED STEEL RELAY MOUNTING PLATE, THREE INSTALLED RELAYS WITH CORRECT CASE APPEARANCE, STAMPED SCRIPT "DELCO REMY" ON CASE AND "858" STAMPED INTO MOUNTING BRACKET. CORRECT 10 AMP CIRCUIT BREAKER Restoration Parts WITH NUTS. ALL MOUNTED WITH CORRECT PLATED

HARDWARE. FULLY ASSEMBLED.

PACKAGED IN A COLOR LOGO BOX. 67 CAMARO RS.

Officially Licensed GM Restoration Parts.

GM PART #'s 3909542, 4749164, and 1115858

W-806 67 Camaro RS Relay Board Assembly



ACCURATE DIE STAMPED STEEL RELAY MOUNTING PLATE WITH CORRECT WELDED MOUNTING BLIND NUTS. COATED BLACK. PACKAGED WITH A COLOR LOGO HEADER CARD. 67 CAMARO RS.

Officially Licensed GM Restoration Parts.

GM PART #: 3909542

W-546 67 Camaro RS Relay Mounting Plate

Restoration Parts **PRO SHOP**

PRO SHOP

Series



67 CAMARO RS RELAY PLATE TO FENDER BOLTS, PAIR 🛦

CORRECT MOUNTING BOLTS FOR ATTACHING RS RELAY BOARD TO FENDER 67 CAMARO RALLY SPORT PACKAGED IN A COLOR LOGO POLY BAG

GM PART #: 4917699

H-162 67 Camaro RS Relay Plate To Fender Bolts, Pair



67 CAMARO RS CIRCUIT BREAKER 10 AMP

10 AMP RESTORATION CIRCUIT BREAKER MANUFACTURED ENTIRELY IN THE USA. INCLUDES CORRECT ATTACHED PLATED MOUNTING BRACKET. TWO CORRECT STYLE INTEGRAL WASHER NUTS TO ATTACH WIRING CONNECTORS. OE QUALITY. 10A STAMP AS ORIGINAL. (NOTE Restoration Parts SOME 10A TEXT WAS ALSO DIE METAL-STAMPED.) FOR 67 RS **PRO SHOP** CAMARO AND NUMEROUS OTHER TEN AMP APPLICATIONS. PACKAGED WITH A COLOR LOGO HEADER CARD.

Series

PRO SHOP

Series



Officially Licensed GM Restoration Parts.

GM PART #: 4749164

67 CAMARO RS.

W-558 67 Camaro 10 Amp Circuit Breaker

67 RS HEADLAMP RELAY WITH "DELCO REMY" TEXT 🗥

SUPERIOR REPRODUCTION. CORRECT STYLE ROUNDED CASE WITH STAMPED SCRIPT "DELCO REMY". MOUNTING BRACKET INCLUDES STAMPED "858" NUMERALS. ACCURATE FINISH PLATING. Restoration Parts THREE REQUIRED. PACKAGED EACH IN A COLOR LOGO CHIPBOARD BOX. 67 CAMARO.

Officially Licensed GM Restoration Parts.

GM PART #: 1115858

W-784 67 Camaro RS Headlamp Relay with Text, Each



68-69 CAMARO RS BELLCRANK SUPPORTS A

SUPERIOR STAMPED STEEL REPRODUCTIONS. 68 SUPPORTS INCLUDES

WELDED ON BLIND NUTS AS ORIGINAL. EDP COATED.

PACKAGED AS A PAIR WITH A COLOR LOGO HEADER CARD.

68 CAMARO RS.

GM PART #: 3925456

W-161 68 Camaro RS RH & LH, Pair Only

69 CAMARO RS.

GM PART #: RH - 3943296, LH - 3943295

W-162 69 Camaro RS RH & LH, Pair Only



68-69 CAMARO RS HEADLAMP BELLCRANKS

ACCURATE STAMPED STEEL REPRODUCTIONS, EDP COATED, RH & LH PAIR.

PACKAGED WITH A COLOR LOGO HEADER CARD.

68 CAMARO RS.

GM PART #: RH - 3929950, LH - 3929949

W-181A 68 Camaro RS, RH Bellcrank

W-181B 68 Camaro RS, LH Bellcrank

W-181 68 Camaro RS, RH & LH Bellcrank, Pair

69 CAMARO RS.

GM PART #: RH - 3943290, LH - 3943289

W-104A 69 Camaro RS, RH Bellcrank

W-104B 69 Camaro RS, LH Bellcrank



68-69 RS BELLCRANK OVER CENTER SPRING▲

OVER CENTER BELLCRANK SPRING, ONE REQUIRED PER HEADLAMP ASSEMBLY.

PACKAGED WITH A COLOR LOGO HEADER CARD.

69 CAMARO RS. GM PART #: 3925477

W-175A 69 Camaro RS Spring, Plated, Pair

68 CAMARO RS. GM PART #: 3925477

W-175B 68 Camaro RS Spring, Black, Pair

68 RS OVER CENTER BRACKET AND SPRING SET 🛦

EIGHT PIECE SET: BRACKETS, WASHERS, SPRINGS AND JAM NUTS. DOES BOTH SIDES.

PACKAGED WITH A COLOR LOGO HEADER CARD.

68 CAMARO RS. GM PART #: RH - 3925474, LH - 3925473

W-175C Eight Pieces, For Both Sides

W-175 End Brackets & Hardware Only, (no springs), Pair



68-69 RS ACTUATOR SUPPORT CLAMP BRACKET▲

DIE STAMPED. TWO REQUIRED.

PACKAGED WITH A COLOR LOGO HEADER CARD.

68-69 CAMARO RS. GM PART #: 3925460

W-105 Camaro RS Rear Clamp Bracket, Each



Over 40 Years of Manufacturing Excellence

W-754

W-103

68 RS ACTUATOR SUPPORT BRACKETS

LARGE REAR (FENDER WELL TO FENDER EXTENSION) RS ACTUATOR SUPPORT BRACKETS. ONLY REPRODUCTION AVAILABLE WITH ACCURATE, CORRECT GEOMETRY, STAMPED STEEL WITH INTEGRAL BLIND NUTS. COATED BLACK. TECHNICALLY CORRECT. RH AND LH PAIR. PACKAGED WITH A COLOR LOGO HEADER CARD. 68 CAMARO.

GM PART #: RH - 3925462, LH - 3925461

W-754 68 RS Large Rear Brackets, Pair

W-754A 68 RH Large Rear Bracket

W-754B..... 68 LH Large Rear Bracket

69 RS ACTUATOR SUPPORT BRACKETS A

ACCURATE STAMPING REPRODUCTIONS INSURES CORRECT HEADLAMP COVER GEOMETRY. EDP COATED.

PACKAGED WITH A COLOR LOGO HEADER CARD. 69 CAMARO RS.

GM PART #: RH - 3943286, LH - 3943285

W-103 69 RS Large Rear Brackets, Pair

W-103B..... 69 RH Large Rear Bracket

W-103A 69 LH Large Rear Bracket

69 ACTUATOR CLEVIS PIN SET 1

TECHNICALLY CORRECT REPRODUCTION SET, NOT GENERIC PARTS AS OTHERS OFFER. CORRECT PINS. BOTH CLEVIS BUSHINGS AND CLIPS. ALL WITH CORRECT COMPONENT FINISHES. MOUNTS ONE ACTUATOR. PACKAGED WITH A COLOR LOGO HEADER CARD. 68-69 CAMARO RS.

GM PART #: FRONT 3925459, REAR 3925466, **SLEEVE 3925465, CLIP 3749084**

W-195C..... Actuator Clevis Pin Set (6 pieces)

W-195 Front & Rear Pin Set Only, Pair

W-195A..... Retainer (Hurst Style) Clip Set Only, 4 Clips





CAMRAO RADIATOR SUPPORT RS DOOR STOP BRACKET - WITH BUMPER 🗥

ACCURATE DIE STAMPED STEEL REPRODUCTION BRACKETS WITH CORRECT SIZE & THICKNESS REPRODUCTION RUBBER BUMPER INSTALLED. PACKAGED WITH A COLOR LOGO HEADER CARD. GM PART #: 3927394, BUMPER 3762180

W-399 68 RS Core Support Brackets With Bumper, Pair GM PART #: 3945780, BUMPER 3762180

W-809 69 RS Core support Brackets With Bumper, Pair

68-69 RS DOOR BUMPER STOP SET▲

EXACT REPRODUCTIONS OF ORIGINAL THIN DOOR BUMPERS. PACKAGED WITH A COLOR LOGO HEADER CARD. 68-69 CAMARO RS. GM PART #: 3762180

W-386 68-69 RS Door Stop Bumper Set (4 pieces)







<u>Classic Headquarters</u>





RALLYSPORT CAMARO HEADLAMP HOSE KITS

SHOW QUALITY. ALL PARTS NEEDED. CORRECT DEEP IMPREGNATED COLOR STRIPE-CODED PRECUT ORIGINAL WEIGHT TECHNICALLY CORRECT HOSES, ALL CORRECT COLOR AND DIAMETER REPRODUCTION T-FITTINGS, FIREWALL GROMMET, FILTER (W/O TEXT), CHECK VALVE (69 ONLY) ORIGINAL STYLE STRAPS, INSTRUCTIONS. PACKAGED WITH A COLOR LOGO HEADER CARD.

GM PART #: TOO NUMEROUS TO LIST

GM PART #: TOO NUMEROUS TO LIST

W-337 68 RS Hose Kit

W-336...... 69 RS Hose Kit



68-82 VACUUM CHECK VALVE

CONCOURSE REPRODUCTION OF ORIGINAL DELCO VACUUM LINE CHECK VALVE. PACKAGED WITH A COLOR LOGO HEADER CARD. Restoration Parts 69 CAMARO, 68 FULLSIZE CHEVY, 68-82 CORVETTE.

Official Licensed GM Restoration Part.

GM PART #: 3926296

W-498 68-82 Vacuum Check Valve



68-69 RS CAMARO FIREWALL GROMMET A

REPRODUCTION RUBBER RALLYSPORT FIREWALL GROMMET. TWO HOLES FOR RS VACUUM HOSE ROUTING. PACKAGED WITH A COLOR LOGO HEADER CARD.

68-69 CAMARO RS. GM PART #: 3927444

Restoration Parts PRO SHOP Series

PRO SHOP

W-326 68-69 RS Firewall Grommet



68-69 RALLYSPORT VACUUM RELAY VALVE

TECHNICALLY CORRECT, HIGH QUALITY REPRODUCTION FROM Restoration PROPRIETARY TOOLING. INCLUDES ALL RAISED TEXT INCLUDING DELCO. PACKAGED IN A COLOR LOGO BOX. PRO SHOP ™

Series

Officially Licensed GM Restoration Parts.

68-69 CAMARO. 68-69 FULLSIZE CHEVY.

GM PART #: 5638498

W-776 68-69 RS Vacuum Relay Valve

W-348

W-349

Classic Headquarters

Over 40 Years of Manufacturing Excellence Control of Manufacturing Excellence Contr



68-69 RS CAMARO VACUUM RESERVOIRS

FAITHFUL REPRODUCTION OF ORIGINAL 68 RALLYSPORT DUAL TUBE AND 69 RS SINGLE VACUUM RESERVOIR TANKS. MOUNTING TABS, RELAY VALVE BRACKET. SEAM TREATMENT APPEARANCE AS ORIGINAL. PACKAGED WITH A COLOR LOGO HEADER CARD. 68 CAMARO RS.

GM PART #: 3929937

W-348 68 Camaro RS Tank Assembly

QUALITY REPRODUCTION. SINGLE TUBE. 69 CAMARO RS.

GM PART #: 3949631

W-349 69 Camaro RS Tank Assembly

68-82 VACUUM HOSE IN-LINE FILTER

FITS NUMEROUS GM APPLICATIONS. ACCURATE REPRODUCTION AVAILABLE WITH OR WITHOUT RAISED EMBOSSED AC LOGO TEXT AS ORIGINAL. PACKAGED WITH A COLOR LOGO HEADER CARD. **Official Licensed GM Restoration Part.** 68-69 CAMARO, 68-69 FULLSIZE CHEVY,

68-82 CORVETTE.

GM PART #: 5638432

W-574 In-line Filter, Without AC Logo

GM PART #: 5638432

W-573 In-line Filter, With AC Logo





69-71 HEADLAMP WASHER

SHOW QUALITY. HEAVY CHROME PLATING. SET OF FOUR EXACT REPRODUCTION HEADLAMP WASHER NOZZLES AND SETS OF FOUR CHROME PLATED THICK WASHERS AND FOUR CHROME PLATED THIN NOZZLE NUTS. PACKAGED WITH A COLOR LOGO HEADER CARD. TECHNICALLY CORRECT FOR 69 CAMARO, 69 CHEVELLE, 69 NOVA, 69-71 CORVETTE.

GM PART #: NOZZLE 3957028

W-158B..... 69-71 Chrome Washer Nozzle, Set (4 pcs)

GM PART #: NUT 115854, WASHER 2394722

W-158A..... 69-71 Chrome Hardware, Set

W-158 69-71 Headlamp Washer Kit (8 pcs)

W-158B



CAMARO RS - CORVETTE - IMPALA HEADLAMP VACUUM SWITCHA

QUALITY REPRODUCTION HEADLAMP SWITCH WITH TWO PORT VACUUM CONNECTION. CORRECT FOR LISTED APPLICATIONS. PACKAGED WITH A COLOR LOGO HEADER CARD.(NOT MANUFACTURED WITH CHQ TOOLING.) 68-69 CAMARO, 68 FULLSIZE CHEVY, 68-77 CORVETTE.

GM PART #: 1995191 - 1995176

W-935 Headlamp Vacuum Switch, (two port)



W

1

5



Over 40 Years of Manufacturing Excellence





67 F-BODY VENT WINDOW GLASS FRAME

ACCURATE REPRODUCTION. DIE STAMPED STEEL, HARD CHROME PLATED AS ORIGINAL, QUALITY WORKMANSHIP AND ATTENTION TO DETAIL FOR SUPERIOR FIT AND FINISH. PACKAGED IN A COLOR LOGO BOX.

67 CAMARO, 67 FIREBIRD

GM PART #: RH - 9708639. LH - 9708638

W-032 67 Vent Glass Frames, Pair

W-032L 67 Vent Glass Frame, LH

W-032R..... 67 Vent Glass Frame, RH



VENT GLASS "U" CHANNEL SEALS, PR

OE QUALITY REPRODUCTION RUBBER U-CHANNEL SEALS AND HOLDS VENT GLASS SECURELY INTO FRAME. MOLDED CORNER FOR SECURE FIT

PACKAGED PAIR WITH A COLOR LOGO HEADER CARD. 67 CAMARO, 67 FIREBIRD, OTHER APPLICATIONS

W-032B..... Vent Glass "U" Channel Seals , Pair



67 F-BODY VENT GLASS FRAME HARDWARE SET 🗥

ALL CORRECT HARDWARE NEEDED FOR INSTALLATION OF ONE VENT GLASS FRAME. FITS EITHER LH OR RH. PACKAGED WITH A COLOR LOGO HEADER CARD. 67 CAMARO, 67 FIREBIRD.

GM PART #: N/A

W-032A..... 67 Vent Frame Hardware Set, Per Door



67 F-BODY VENT WINDOW HARDWARE KIT A

CORRECT HARDWARE TO MOUNT VENT GLASS ASSEMBLY TO DOOR. KIT INCLUDES: LONG & SHORT SCREWS, CHROME NUT WITH LARGE WASHER, PLASTIC WASHER, CHROME BOLT AND LOWER STUD NUT. 6 PIECES, ONE REQUIRED PER DOOR, FITS EITHER LH OR RH. PACKAGED EACH WITH A COLOR LOGO HEADER CARD. 67 CAMARO, 67 FIREBIRD. GM PART #: N/A

H-180 67 Vent Window Frame Assembly Hardware Kit

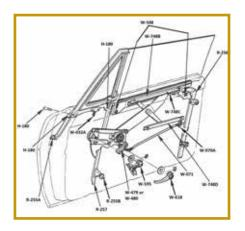


67 F-BODY VENT WINDOW FRAME STUD SET ...

PLATED STEEL STUDS. EXACT REPRODUCTION VENT WINDOW FRAME MOUNTING STUDS. ONE KIT REQUIRED PER DOOR, FITS EITHER LH OR RH. PACKAGED PAIR WITH A COLOR LOGO HEADER CARD. 67 CAMARO, 67 FIREBIRD. GM PART #: UPPER 7675652, LOWER 7648147

R-255...... 67 F-Body Vent Window Frame Stud Set R-255A..... 67 F-Body Vent Window Frame Stud, Upper R-255B..... 67 F-Body Vent Window Frame Stud, Lower Over 40 Years of Manufacturing Excellence









67 F-BODY DOOR FRONT VERTICAL WINDOW TRACKS

OUR OWN PROPRIETARY TOOLING. HEAVY GAUGE STAMPED STEEL WINDOW TRACKS WITH CORRECT PLATING. INCLUDES INNER AND OUTER POLISHED STAINLESS STEEL TRIM AS ORIGINAL. PACKAGED EACH WITH A COLOR LOGO HEADER CARD. 67 CAMARO, 67 FIREBIRD.

GM PART #: FRONT RH - 7653715, LH - 7653716


R-257L 67 F-Body Door Front Vertical Window Track, LH Front R-257R 67 F-Body Door Front Vertical Window Track, RH Front

67 F-BODY DOOR REAR VERTICAL WINDOW TRACKS

NEW PROPRIETARY TOOLING. HEAVY GAUGE STAMPED STEEL WINDOW TRACKS WITH CORRECT PLATING. FIT AND FUNCTION AS ORIGINAL. INCLUDES ADJUSTABLE MOUNTING BRACKETS AS ORIGINAL. PACKAGED EACH WITH A COLOR LOGO HEADER CARD. 67 CAMARO, 67 FIREBIRD.

GM PART #: REAR RH - 7653715, LH - 7653716

R-256L..... 67 F-Body Door Rear Vertical Window Track, LH Rear R-256R..... 67 F-Body Door Rear Vertical Window Track, RH Rear



67 F-BODY DOOR WINDOW TRACK ASSEMBLY A

OUR OWN PROPRIETARY TOOLING. EXACT REPRODUCTION DOOR GLASS TRACK, INCLUDES (OFTEN MISSING OR BROKEN) REAR DOOR GLASS ROLLER, PLASTIC FRONT TRACK GUIDE AND SPECIAL GLASS MOUNTING MOLDED RUBBER "U" CHANNEL SEAL. SUPERIOR QUALITY THROUGHOUT. 67 CAMARO, 67 FIREBIRD. GM PART #: RH - 7653718, LH - 7653719, FILLER 7702302

W-748..... 67 F-Body Door Window Track Assemblies, Pair W-748A.... 67 F-Body Door Window Track Assembly, LH

W-748B 67 F-Body Door Window Track Assembly, RH



Over 40 Years of Manufacturing Excellence

rters Inc.



67 F-BODY DOOR GLASS MOUNTING HARDWARE KIT A

FAITHFUL REPRODUCTION HARDWARE SET FOR RETAINING REAR OF DOOR GLASS TO WINDOW TRACK ASSEMBLY. UNIQUE FLAT HEAD BOLT WITH SERATIONS, AS ORIGINAL, KEEPS BOLT FROM SPINNING WHILE TIGHTENING. CORRECT DOMED WASHER NUT, PLASTIC WASHER AND SQUARE RUBBER GASKET. ONE KIT REQUIRED PER DOOR, FITS EITHER LH OR RH. PACKAGED EACH WITH A COLOR LOGO HEADER CARD. 67 CAMARO. 67 FIREBIRD.

GM PART #: N/A

R-249 67 F-Body Door Glass Mounting Hardware Kit





FRONT DOOR WINDOW SASH CHANNELSA

COMMONLY BENT OR MISSING TRACK THE WINDOW REGULATOR ROLLERS RIDE IN TO RAISE AND LOWER THE FRONT DOOR GLASS. ATTACHES TO DOOR GLASS WITH STUD ASSEMBLY (W-057) ZINC PLATED AS ORIGINAL. FOR LH OR RH DOOR.

PACKAGED WITH A COLOR LOGO HEADER CARD.

67 CAMARO, 67 FIREBIRD.

GM PART #: 7734315

W-748C 67 F- Body Front Door Window Upper Sash Channel, LH or RH, Each

67 CAMARO, 67 FIREBIRD.62-67 CHEVY II (2 DOOR), 61-64 FULLSIZE CHEVY GM PART #: 4812813

W-748D 61-67 Front Door Window Inner Sash Channel, LH or RH, Each



67 F-BODY DOOR GLASS STOPS, FRONT & REAR▲

PLATED STAMPED STEEL WITH COATED TIP. EXACT REPRODUCTIONS OF FORWARD FRONT AND REARWARD WINDOW STOPS. ONE KIT REQUIRED PER DOOR, FITS EITHER LH OR RH. PACKAGED EACH WITH A COLOR LOGO HEADER CARD. 67 CAMARO, 67 FIREBIRD.

GM PART #: FORWARD 7675652, REARWARD 7648147

W-548 67 F-Body Door Glass Stops, Front & Rear, Per Door



67 F-BODY DOOR HARDWARE MOUNTING KIT, 20 PCS.

CORRECTHARDWARE FOR MOUNTING: DOOR OPENING MECHANISM, DOOR LATCH, WINDOW TRACKS, UPPER GLASS SASH, INNER SASH AND DOOR OPENING ROD GUIDE BRACKET. ONE KIT REQUIRED PER DOOR, FITS EITHER LH OR RH.

PACKAGED IN A COLOR LOGO BAG.

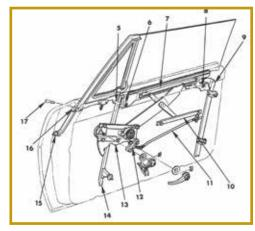
67 CAMARO, 67 FIREBIRD.

GM PART #: N/A

H-181..... 67 F-Body Door Hardware Mounting Kit, 20 Pcs.

Over 40 Years of Manufacturing Excellence







67 F-BODY DOOR OPENING ROD ASSEMBLY A

COMPLETE ASSEMBLIES FOR BOTH RH AND LH DOORS. PLATED DOOR OPENING ROD, ANTI-RATTLE SLEEVE, CENTER GUIDE AND END CLIP INCLUDED. 67 CAMARO, 67 FIREBIRD.

GM PART #: LH 7647106, RH 7647105

W-071..... 67 Door Open Rod Assembly, RH or LH, Pair

W-071A 67 RH Door Open Rod Assembly W-071B 67 LH Door Open Rod Assembly

67 F-BODY INNER DOOR LOCK ROD

PLATED ROD WITH THREADED END FOR INNER LOCK KNOB. ROD INNER END ATTACHES TO DOOR LATCH MECHANISM ACTUATOR ARM WITH CLIP (W-070B, NOT INCLUDED). PACKAGED WITH A COLOR LOGO HEADER CARD. 67 CAMARO, 67 FIREBIRD.

GM PART #: 7733785

W-068 67 Lock Knob Rod, LH or RH, Each



DOOR OPENING ROD END CLIPS, PAIR

SPRING STEEL RETAINING CLIP ATTACHES DOOR OPENING ROD END TO DOOR OPENING MECHANISM. PAIR DOES BOTH DOORS.

PACKAGED WITH A COLOR LOGO HEADER CARD.

67-81 CAMARO, 67-81 FIREBIRD, NUMEROUS OTHER GM APPLICATIONS.

GM PART #: 7675437

W-070B Door Opening Rod End Clips, Pair



DOOR OPENING ROD CENTER GUIDE BRACKETA

ACCURATE REPRODUCTION BRACKET MOUNTS TO DOOR FRAME SHELL. CENTER SUPPORT FOR ROD ASSEMBLY KEEPS ROD FROM BENDING IN USE. ONE USED PER DOOR. FINISH AS ORIGINAL. (INCLUDED WITH ROD ASSEMBLIES.) 67-69 CAMARO, 68-72 NOVA, 67-69 FIREBIRD.

GM PART #: 7675436

W-070A Door Opening Rod Support Bracket, RH or LH, Each



FRONT DELUXE DOOR PANEL CUP MOUNT BRACKET

RIGHT ANGLE BRACKETS MOUNTED TO INNER DOOR SHELL THAT SUPPORT THE DELUXE DOOR PANEL CUP. ACCURATE STAMPED STEEL.

PACKAGED WITH A COLOR LOGO HEADER CARD. 67 CAMARO, 67 FIREBIRD.

GM PART #: 7639882

W-420 67 Deluxe Front Door Panel Mount Brackets, Pair



Classic Headquarters Over 40 Years of Manufacturing Excellence







67-69 F-BODY QUARTER WINDOW TRACKS▲

OUR OWN PROPRIETARY TOOLING. HEAVY GAUGE STAMPED STEEL WINDOW TRACK WITH CORRECT PLATING PACKAGED EACH WITH A COLOR LOGO HEADER CARD.

67-69 CAMARO, 67-69 FIREBIRD.

GM PART #: RH - 7652547, LH - 7652548

R-250L..... 67 -69 F-Body Quarter Window Track, LH R-250R 67 -69 F-Body Quarter Window Track, RH R-250...... 67 -69 F-Body Quarter Window Track, Pair

67-69 F-BODY QUARTER WINDOW TRACK STUD SET A

PLATED STEEL STUDS. EXACT REPRODUCTION QUARTER WINDOW TRACK MOUNTING STUDS. ONE KIT REQUIRED PER TRACK, FITS EITHER LH OR RH.

PACKAGED SET WITH A COLOR LOGO HEADER CARD.

GM PART #: UPPER 4868577, LOWER 4405501

R-251 67 -69 F-Body Quarter Window Track Stud Set, (3)

67-69 F-BODY QUARTER WINDOW TRACK NUTS

CORRECT PLATED QUARTER WINDOW TRACK MOUNTING NUTS WITH OVERSIZED FLANGE. THREE REQUIRED (1 SET) PER SIDE PACKAGED IN A COLOR LOGO POLY BAG

GM PART #: 4405524

H-185 67 -69 F-Body Quarter Window Track Nut Set, (3)

QUARTER WINDOW ROLLER ASSEMBLY 🗘

COMPLETE WINDOW ROLLER ASSEMBLY FOR RH OR LH REAR QUARTER WINDOW LOWER MIDDLE ROLLER. 67-69 CAMARO. 68-72 CHEVELLE, 67-69 FIREBIRD.

GM PART #: ROLLER 7794097, BACKING WASHER 4491086, RUBBER WASHER 4491089, NYLON WASHER 4491087, NUT 4821092, 4491088

W-060 Quarter Window Roller Assembly

CENTER LOWER GUIDE ROLLER AND THREADED STUD ASSEMBLY. 67-69 CAMARO, 68-72 CHEVELLE, 67-69 FIREBIRD.

GM PART #: 7794097

W-061..... Center Lower Guide Roller

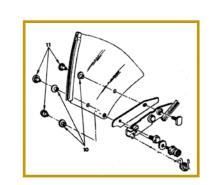
67-69 F-BODY, 68-72 A-BODY.

GM PART #: 4491086

W-060A . . . Backing Washer

67-69 F-BODY ONLY. **GM PART #: 4491087**

W-060B.... Nylon Washer Bushing





Over 40 Years of Manufacturing Excellence







68-69 F-BODY OUARTER WINDOW MASTER MOUNTING KITS▲

CORRECT COMPONENTS FROM OUR OWN NEW TOOLING. OUR UN-ASSEMBLED MASTER KIT INCLUDES: SUPERIOR QUALITY ROLLER PLATES WITH ALL CORRECT SUPERIOR MOUNTING HARDWARE, PLATE GASKETS, WINDOW STOP, WINDOW TRACK, WINDOW TRACK STUDS AND NUTS.
COUPE OR CONVERTIBLE. PACKAGED IN A COLOR LOGO BOX. 67-69 CAMARO, 67-69 FIREBIRD.

GM PART #: N/A

R-277...... 67-69 F-Body LH, Quarter Window Master Mounting Kit R-278..... 67-69 F-Body RH, Quarter Window Master Mounting Kit





67-69 F-BODY QUARTER WINDOW ROLLER ASSEMBLIESA

NEW PROPRIETARY TOOLING. ACCURATE REPRODUCTION QUARTER WINDOW LOWER SASHASSEMBLY WITH ROLLERS, SPRING, GASKET, MOUNTING BOLTS, NUTS AND WASHER. COMPLETE ASSEMBLY TO PROPERLY MOUNT QUARTER WINDOW GLASS TO WINDOW REGULATOR AND TRACK. COUPE OR CONVERTIBLE. PACKAGED EACH WITH A COLOR LOGO HEADER CARD. 67-69 CAMARO, 67-69 FIREBIRD.

GM PART #: RH - 7699428, LH - 7699429

R-258...... 67-69 F-Body Quarter Window Roller Assembly, LH R-259...... 67-69 F-Body Quarter Window Roller Assembly, RH


67-69 F BODY QUARTER WINDOW STOPS, PAIR▲

PLATED REPRODUCTION WITH RUBBER COATED END FITS RH OR LH QUARTER WINDOW REGULATOR. TWO REQUIRED PER CAR. SOLD IN PAIRS. PACKAGED WITH A COLOR LOGO HEADER CARD. 67-69 CAMARO, 67-69 FIREBIRD.

GM PART #: 7666676

R-248 67-69 F-Body Quarter Window Stops, Pair





68-69 F-BODY DOOR WINDOW TRACKS▲

NEW PROPRIETARY TOOLING. HEAVY GAUGE STAMPED STEEL WINDOW TRACKS WITH CORRECT PLATING, FIT AND FUNCTION AS ORIGINAL.

PACKAGED EACH WITH A COLOR LOGO HEADER CARD.

68-69 CAMARO, 68-69 FIREBIRD.

GM PART #: FRONT RH - 7734316, LH - 7734317, REAR RH - 7734318, LH - 7734319

R-253...... 68-69 F-Body RH Door Window Tracks, Front and Rear

R-253RF 68-69 F-Body Front Door Window Track, RH

R-253RR.... 68-69 F-Body Rear Door Window Track, RH

R-254...... 68-69 F-Body LH Door Window Tracks, Front and Rear

R-254LF..... 68-69 F-Body Front Door Window Track, LH

R-254LR 68-69 F-Body Rear Door Window Track, LH



68-69 F-BODY DOOR REAR WINDOW TRACK UPPER PLATE

ZINC PLATED STAMPED STEEL PLATE FOR MOUNTING REAR DOOR WINDOW TACK. REPLACES OFTEN BENT OR MISSING ORIGINALS. ALLOWS MOUNTING OF REAR TRACK AND PROPER WINDOW ALIGNMENT.

PACKAGED WITH A COLOR LOGO HEADER CARD. ONE PER DOOR. 68-69 CAMARO, 68-69 FIREBIRD

GM PART #: 7717597

R-252...... 68-69 F-Body Door Rear Window Track Upper Plate

Over 40 Years of Manufacturing Excellence







68-69 F-BODY DOOR WINDOW KITS▲

CORRECT COMPONENTS FROM OUR OWN PROPRIETARY TOOLING. OUR UN-ASSEMBLED MASTER KIT INCLUDES: SUPERIOR QUALITY ROLLER PLATES WITH ALL CORRECT SUPERIOR MOUNTING HARDWARE, PLATE GASKETS, WINDOW STOPS, WINDOW TRACKS, UPPER REAR WINDOW TRACK PLATE, UPPER GLASS SASH WITH MOUNTING HARDWARE, AND INNER SASH. CLEAR OR TINTED GLASS FROM AN OE MANUFACTURER IN ORIGINAL THICKNESS AND QUALITY. GLASS AND COMPONENTS PACKAGED SEPARATELY TO INSURE SAFETY. COMPONENTS PACKAGED IN A COLOR LOGO BOX.

GM PART #: N/A

R-271....... 68-69 F-Body RH, Door Window Kit, Clear Glass R-272...... 68-69 F-Body LH, Door Window Kit, Clear Glass R-273...... 68-69 F-Body RH, Door Window Kit, Tinted Glass 274...... 68-69 F-Body LH, Door Window Kit, Tinted Glass

DOOR OPENING ROD END CLIPS, PAIRA

SPRING STEEL RETAINING CLIP ATTACHES DOOR OPENING ROD END TO DOOR OPENING MECHANISM. PAIR DOES BOTH DOORS. PACKAGED WITH A COLOR LOGO HEADER CARD.

67-81 CAMARO, 67-81 FIREBIRD, NUMEROUS OTHER GM APPLICATIONS.

GM PART #: 7675437

W-070B Door Opening Rod End Clips, Pair

W-313

WINDOW REGULATOR ROLLER AND RIVET

SET OF ONE ROLLER AND ONE RIVET STYLE STUD RIVET. WILL REPAIR EXISTING REGULATORS EASILY AND INEXPENSIVELY. PACKAGED WITH A COLOR LOGO HEADER CARD. (NOTE: PHOTO SHOWS TWO SETS) 67-69 CAMARO, 68-82 CORVETTE, 67-69 FIREBIRD, OTHERS.

GM PART #: PART OF ASSEMBLY

W-313 Roller And Rivet, One Each





W-050



Classic Headquarters Over 40 Years of Manufacturing Excellence

68-69 F-BODY COMPLETE DOOR GLASS MOUNTING PLATE AND HARDWARE KIT ...

EVERYTHING INCLUDED TO FULLY MOUNT BOTH RH AND LH FRONT DOOR GLASS. PACKAGED IN A COLOR LOGO BOX. **COMPLETE 68 PIECE KIT INCLUDES:**

- A (1) RH DOOR GLASS FRONT AND REAR MOUNT PLATE SET
- A (1) LH DOOR GLASS FRONT AND REAR MOUNT PLATE SET
- B (2) DOOR GLASS PLATE GASKET SETS
- C (6) FRONT & REAR GLASS PLATE MOUNT STUD ASSY
- D (2) REAR GLASS PLATE MOUNT AND NUT
- E (2) FORWARD DOOR GLASS STOP BUMPER ASSY
- F (4) DOOR WINDOW SASH MOUNT STUD ASSY
- (4) WINDOW SASH RETAINING NUT

W-050 Door Glass Mounting Plate And Hardware Kit



(A) 68-69 DOOR WINDOW PLATE AND ROLLER SET 🗥

6

௸

ACCURATE REPRODUCTIONS. EACH SET INCLUDES FRONT AND REAR DOOR GLASS MOUNTING PLATE WITH ROLLER ASSEMBLY. FRONT RUBBER STOP INCLUDED. GALVANIZED AS ORIGINAL. 68-69 CAMARO, 68-69FIREBIRD. PACKAGED WITH A COLOR LOGO HEADER CARD.



GM PART #: FRONT 7734320 & REAR 7777406

W-051.....RH 68-69 F-Body Window Plate And Roller Set



GM PART #: FRONT 7734321 & REAR 7777407

W-052 LH 68-69 F-Body Window Plate And Roller Set



(B) 68-69 F BODY WINDOW PLATE GASKET SET▲

DIE CUT GASKETS FOR FRONT AND REAR PLATES OF ONE DOOR GLASS. PACKAGED WITH A COLOR LOGO HEADER CARD. 68-69 CAMARO, 68-69FIREBIRD.

GM PART #: FRONT 777389, REAR 7734285

W-05368-69 F-Body Window Plate Gasket Set



68-69 F BODY DOOR GLASS REAR STOPS, PAIR, OE QUALITY

EXACT REPRODUCTION CAST METAL STOPS LIMIT THE TRAVEL OF THE RH OR LH DOOR GLASS. STOPS FASTEN TO THE REARWARD DOOR GLASS WINDOW TRACK. MOUNTING HARDWARE IS NOT INCLUDED.

GM PART #: RH - 7731540, LH - 7731541

W-059..... 68-69 F Body Door Glass Rear Stops, Pair

Over 40 Years of Manufacturing Excellence USITES INC.



Packaged with Color Logo Header Cards

(C) DOOR GLASS PLATE MOUNT STUD ASSEMBLY A

THREE REQUIRED PER GLASS. TWO FOR FRONT PLATE AND ONE FOR REAR. 68-69 CAMARO AND 68-69 FIREBIRD.

GM PART #'s: STUD 7734900, WASHER 7759546, NUT 4821092, 4491088

W-054 Front Door Glass Plate Mount Stud

(D) REAR DOOR GLASS STOP MOUNT AND NUT A

ONE REQUIRED PER DOOR GLASS. COATED BUMPER STUD WITH NUT. 68-69 CAMARO AND 68-69 FIREBIRD.

GM PART #'s: STUD 7727192, NUT 4821092, 4491088

W-055..... Rear Door Glass Stop Mount And Nut

(E) FORWARD DOOR GLASS STOP BUMPER ASSEMBLY ▲

ONE REQUIRED PER DOOR GLASS. COATED BUMPER STOP STUD (BLUE) WITH NYLON BUSHING WASHER AND STEEL NUT. 68-69 CAMARO AND 68-69 FIREBIRD.

GM PART #'s: STUD 7727193, PLASTIC WASHER 8731399, NUT 4821092, 4491088

W-056 Forward Door Glass Stop Bumper Assembly

(F) DOOR GLASS SASH MOUNT STUD ASSEMBLY 🛦

TWO REQUIRED PER DOOR GLASS. STUD BOLT, NYLON BUSHING AND BACKING WASHERS AND SPECIAL STEEL WASHER NUT. USE TO MOUNT THE LOWER GLASS SASH CHANNEL TO DOOR GLASS. 68-69 CAMARO AND 68-69 FIREBIRD.

GM PART #'s: STUD 7659791 WASHER BLACK 8731399, WASHER WHITE 7759546, NUT 4821092, 4491088

W-057 Door Glass Sash Mount Stud Assembly






68-69 F-BODY DOOR HARDWARE MOUNTING KIT A

CORRECT HARDWARE FOR MOUNTING: DOOR OPENING MECHANISM, DOOR LATCH, WINDOW TRACKS, UPPER GLASS SASH, INNER SASH, WINDOW STOPS AND DOOR OPENING ROD GUIDE BRACKET. ONE KIT REQUIRED PER DOOR, FITS EITHER LH OR RH. PACKAGED EACH WITH A COLOR LOGO HEADER CARD. 68-69 CAMARO, 68-69 FIREBIRD.

GM PART #: N/A

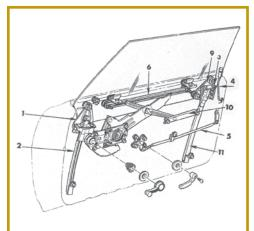
H-182 68-69 F-Body Door Hardware Mounting Kit, 27 Pcs.





Classic Headquarters Over 40 Years of Manufacturing Excellence





68-69 F-BODY DOOR OPENING ROD ASSEMBLY **A**

COMPLETE ASSEMBLY. PLATED DOOR OPENING ROD, ANTI-RATTLE SLEEVE, CENTER GUIDE BRACKET AND END CLIP INCLUDED. SAME ASSEMBLY USED ON RH OR LH DOOR. 68-69 CAMARO, 68-69 FIREBIRD.

GM PART #: 7798485

W-070 68-69 Door Rod Assembly, RH or LH, Each





DOOR OPENING ROD END CLIPS, PAIR A

SPRING STEEL RETAINING CLIP ATTACHES DOOR OPENING ROD END TO DOOR OPENING MECHANISM. PAIR DOES BOTH DOORS. PACKAGED WITH A COLOR LOGO HEADER CARD. 67-81 CAMARO, 67-81 FIREBIRD, NUMEROUS OTHER GM APPLICATIONS.

GM PART #: 7675437

W-070B Door Opening Rod End Clips, Pair



DOOR OPENING ROD CENTER GUIDE BRACKET **A**

ACCURATE REPRODUCTION BRACKET MOUNTS TO DOOR FRAME SHELL. CENTER SUPPORT FOR ROD ASSEMBLY KEEPS ROD FROM BENDING IN USE. ONE USED PER DOOR. FINISH AS ORIGINAL. (INCLUDED WITH ROD ASSEMBLIES.) 67-69 CAMARO, 68-72 NOVA, 67-69 FIREBIRD.

GM PART #: 7675436

W-070A Rod Support Bracket, RH or LH, Each



68-69 F-BODY FWD DOOR WINDOW LOWER STOP A

PLATED STAMPED STEEL WITH COATED TIP. EXACT REPRODUCTION FORWARD FRONT WINDOW STOP. ONE REQUIRED PER DOOR, FITS EITHER LH OR RH. BULK PACKAGED. 68-69 CAMARO, 68-69 FIREBIRD.

GM PART #: 7731540

W-075 Door Window Lower Stop, LH or RH Each



68 F-BODY INNER DOOR LOCK ROD

PLATED ROD WITH THREADED END FOR INNER LOCK KNOB. ROD INNER END ATTACHES TO DOOR LATCH MECHANISM ACTUATOR ARM WITH CLIP (W-070B, NOT INCLUDED). 68 CAMARO, 68 FIREBIRD.

GM PART #: 7647057

W-069 68 Door Lock Knob Rod, LH or RH Each





69-81 INNER DOOR LOCK ROD AND BELLCRANK

PLATED REPRODUCTION THREADED INNER LOCK ROD WITH ATTACHED BELLCRANK FITS RH OR LH DOOR. PACKAGED WITH A COLOR LOGO HEADER CARD. 69 CAMARO, 69-75 NOVA, 69 FIREBIRD, 71-74 PONTIAC VENTURA.

GM PART #: BELLCRANK 9824775

W-066 69-75 Inner Door Lock Rod And Bellcrank, Each

69-81 DOOR LOCK BELLCRANK RETAINER EACH

TWO REQUIRED PER DOOR TO MOUNT ONE BELLCRANK TO DOOR FRAME. BULK PACKAGED. 69-81 CAMARO, 67-77 NOVA, 69-77 CHEVELLE, 70-77 MONTE CARLO, 69-77 FULL CHEVY, 69-81 FIREBIRD, 69-74 GRAND PRIX, 69-74 TEMPEST/GTO, 69-74 BONNEVILLE, 71-74 VENTURA, 69-74 SKYLARK, 69-74 ALL BUICK 2 DOOR, 70-71 OLDS 2 DR EXC TORONADO, 67-75 CADILLAC. GM PART #'s: CLIP 8733856

W-067 69-81 Door Lock Bellcrank Retainer, Each



68-69 F-BODY GLASS INNER SASH CHANNEL

INNER DOOR SASH CHANNEL REPLACES COMMONLY DAMAGED OR MISSING TRACK ZINC PLATED WITH INTEGRAL BLIND NUTS. FOR LH OR RH DOOR. PACKAGED WITH A COLOR LOGO HEADER CARD. 68-69 CAMARO, 68-69

GM PART #: 7734315

FIREBIRD.

W-072 68-69 Inner Sash Channel, LH or RH, Each





68-69 F-BODY FRONT DOOR WINDOW UPPER SASH CHANNEL

COMMONLY BENT OR MISSING TRACK THE WINDOW REGULATOR ROLLERS RIDE IN TO RAISE AND LOWER THE FRONT DOOR GLASS. ATTACHES TO DOOR GLASS WITH STUD ASSEMBLY (W-057) ZINC PLATED AS ORIGINAL. FOR LH OR RH DOOR. PACKAGED WITH A COLOR LOGO HEADER CARD. 68-69 CAMARO, 68-69 FIREBIRD. GM PART #: 7734315

W-603 Front Door Window Upper Sash Channel, LH or RH, Each



FRONT STANDARD DOOR PANEL TOP RAILSA

DIE STAMPED PLATED STEEL FRONT DOOR PANEL TOP RAILS REPLACE MISSING OR DAMAGED ORIGINALS. ROLLED EDGES ON BOTH ENDS CUSHION DOOR PANEL VINYL COVERING. THIRTEEN 1/8" PRE-DRILLED HOLES CORRECTLY SPACED FOR PANEL ATTACHMENT. CORRECT LOCK KNOB HOLE FOR 68 AND 69 PROVIDED. 68-69 CAMARO, 68-69 FIREBIRD.

GM PART #: PART OF INTERIOR DOOR PANEL

W-775...... Front Standard Door Panel Top Rails, RH & LH, Pair



70-81 F-BODY COMPLETE DOOR GLASS ROLLER AND HARDWARE KIT 🛦

EVERYTHING INCLUDED TO FULLY MOUNT BOTH RH AND LH FRONT DOOR GLASS. ASSEMBLIES INCLUDE CORRECT WASHERS AND RETAINING NUTS.

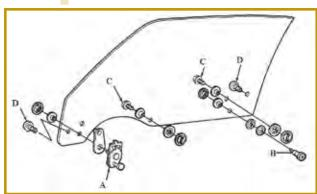
PACKAGED IN A COLOR LOGO BOX.

COMPLETE 28 PIECE KIT INCLUDES:

A (2) FRONT DOOR GLASS ROLLER ASSEMBIES

- B (2) REAR DOOR GLASS ROLLER ASSEMBLIES
- C (4) DOOR WINDOW SASH MOUNT STUD ASSEMBLIES





W-021

(A) 70-81 DOOR GLASS ROLLER ASSEMBLY, FRONT

ACCURATE REPRODUCTION. EACH ROLLER ASSEMBLY GALVANIZED AS ORIGINAL. INCLUDES GASKETS AND RETAINING NUT. RH OR LH 70-81 CAMARO, 70-81 FIREBIRD.

PACKAGED WITH A COLOR LOGO HEADER CARD.

GM PART #'s: ROLLER 9804075, LARGE PLASTIC WASHER 8740675, **ROUND PLASTIC WASHER 4491087, NUT 4821092, 4491088**

W-021......70-81 Door Glass Roller Assembly, Front W-021A 70-81 Door Glass Roller Only, Front



(B) 70-81 DOOR GLASS ROLLER ASSEMBLY, REAR A

ACCURATE REPRODUCTION. EACH ROLLER ASSEMBLY GALVANIZED AS ORIGINAL. INCLUDES GASKETS AND RETAINING NUT. RH OR LH 70-81 CAMARO, 70-81 FIREBIRD.

PACKAGED WITH A COLOR LOGO HEADER CARD.

GM PART #'s: ROLLER 9820729, METAL WASHER 4491086, RUBBER WASHER 4491089, PLASTIC WASHER 8731399, NUT 4821092, 4491088

W-02270-81 Door Glass Roller Assembly, Rear



(C) DOOR GLASS SASH MOUNT STUD ASSEMBLY 🗘

TWO REQUIRED PER DOOR GLASS. STUD BOLT WITH HEX HEAD, NYLON BUSHING, BACKING WASHERS AND SPECIAL STEEL WASHER NUT. USE TO MOUNT THE LOWER GLASS SASH CHANNEL

TO DOOR GLASS. 70-81 CAMARO, 70-81 FIREBIRD. PACKAGED WITH A COLOR LOGO HEADER CARD.

GM PART #'s: STUD 8778929 WASHER 8731399, NUT 4821092, 4491088

W-06570-81 Door Glass Sash Mount Stud Assembly



(D) DOOR GLASS GUIDE STOP BUMPER, PAIR 🗥

A MUST WHEN REPLACING DOOR GLASS, OFTEN SO BRITTLE IT CAN BE REMOVED BUT NOT RE-INSTALLED. THIS HARD PLASTIC BUMPER IS REQUIRED FOR PROPER DOOR GLASS ALIGNMENT.

PACKAGED WITH A COLOR LOGO HEADER CARD.

70-81 CAMARO, 70-81 FIREBIRD 69-72 A-BODY, 70-72 FULLSIZE 2 DOOR. **GM PART #: 9833748**

W-02370-81 Door Glass Guide Stop Bumper, Pair

Over 40 Years of Manufacturing Excellence



70-81 F-BODY DOOR OPENING ROD ASSEMBLYS A

COMPLETE ASSEMBLIES FOR BOTH RH AND LH DOORS. PLATED DOOR OPENING ROD, ANTI-RATTLE SLEEVE AND END CLIPINCLUDED. 70-81 CAMARO, 70-81 FIREBIRD.

GM PART #: RH - 8800994, LH - 8800995

W-01970-81 Door Open Rod Assembly, RH & LH, Pair

W-019A 70-81 RH Door Open Rod Assembly

W-019B 70-81 LH Door Open Rod Assembly



70-81 INNER DOOR LOCK ROD AND BELLCRANK 🗥

PLATED REPRODUCTION THREADED INNER LOCK ROD WITH ATTACHED BELLCRANK FITS RH OR LH DOOR. PACKAGED WITH A COLOR LOGO HEADER CARD. 70-81 CAMARO, 70-81 FIREBIRD. GM PART #: 9834751

W-06270-81 Inner Door Lock Rod And Bellcrank, Each

69-81 DOOR LOCK BELLCRANK RETAINER EACH

TWO REQUIRED TO MOUNT ONE BELLCRANK TO DOOR FRAME. BULK PACKAGED. 69-81 CAMARO, 67-77 NOVA, 69-77 CHEVELLE, 70-77 MONTE CARLO, 69-77 FULL CHEVY, 69-81 FIREBIRD, 69-74 GRAND PRIX, 69-74 TEMPEST/GTO, 69-74 BONNEVILLE, 71-74 VENTURA, 69-74 SKYLARK, 69-74 ALL BUICK 2 DOOR, 70-71 OLDS 2 DOOR EXC TORONADO, 67-75 CADILLAC. GM PART #: 8733856

W-067 69-81 Door Lock Bellcrank Retainer, Each

W-062 W-067

70-81 OUTER DOOR HANDLE RODA

PLATED REPRODUCTION NEEDED TO CONNECT OUTER DOOR HANDLE TO DOOR OPENING MECHANISM. INCLUDES CLIP, FITS RH OR LH DOOR PACKAGED WITH A COLOR LOGO HEADER CARD. 70-81 CAMARO, 70-81 FIREBIRD. GM PART #: 9816544

W-07470-81 Outer Door Handle Rod, Each



70-81 F-BODY DOOR WINDOW STOP A

PLATED REPRODUCTION WITH RUBBER COATED ENDS FITS RH OR LH DOOR. TWO STOPS REQUIRED PER DOOR. PACKAGED PAIR WITH A COLOR LOGO HEADER CARD. 70-81 CAMARO, 70-81 FIREBIRD. GM PART #: 8762077

W-06370-81 F-Body Door Window Stop, Pair

70-81 F-BODY DOOR HARDWARE MOUNTING KIT A

CORRECT HARDWARE FOR MOUNTING: DOOR OPENING MECHANISM, DOOR LATCH, WINDOW TRACKS, UPPER GLASS SASH, INNER SASH, WINDOW STOPS AND DOOR OPENING ROD GUIDE BRACKET. ONE KIT REQUIRED PER DOOR, FITS EITHER LH OR RH. PACKAGED EACH WITH A COLOR LOGO HEADER CARD. 70-81 CAMARO, 70-81 FIREBIRD.

GM PART #: N/A

H-183 70-81 F-Body Door Hardware Mounting Kit, 25 Pcs.







Over 40 Years of Manufacturing Excellence

GM DOOR GLASS PARTS



DOOR GLASS GUIDE STOP BUMPER, PAIRA

PROPRIETARY TOOLING, A MUST WHEN REPLACING DOOR GLASS, OFTEN SO BRITTLE IT CAN BE REMOVED BUT NOT RE-INSTALLED. THIS HARD PLASTIC BUMPER IS REQUIRED FOR PROPER DOOR GLASS ALIGNMENT. PACKAGED WITH A COLOR LOGO HEADER CARD.

70-81 CAMARO, 69-71 CHEVELLE COUPE, CONVERTIBLE, SEDAN, 68 COUPE, 69-71 COUPE & CONVERTIBLE, 70-72 2 DOOR & SPORT SEDAN FULLSIZE CHEVY, 70-81 FIREBIRD, 71-72 GRAND PRIX, 69-72 GTO, LEMANS, TEMPEST, 69-72 CULTLASS & 442.

GM PART #: 9833748

W-02369-81 Door Glass Guide Stop Bumper, Pair



FRONT DOOR GLASS ROLLER GASKET LARGE

ACCURATE REPRODUCTION INJECTION MOLDED PLASTIC GASKET. PACKAGED IN A COLOR LOGO POLY BAG

70-81 CAMARO, 69-77 FULLSIZE CHEVY 2 DOOR, 70-81 FIREBIRD, 69-75 OLDSMOBILE DELTA 88 SEDAN, 69-75 OLDSMOBILE NINETY EIGHT SEDAN. GM PART #: 8740675

W-021B69-81 Front Door Glass Large Roller Gasket



66-81 DOOR GLASS ROLLER WASHER (ROUND)

ACCURATE REPRODUCTION INJECTION MOLDED PLASTIC GASKET. PACKAGED IN A COLOR LOGO POLY BAG

68-81 CAMARO, 66-69 CHEVELLE, 66-69 NOVA, 69-77 FULLSIZE CHEVY 2 DOOR, 70-81 FIREBIRD, 68-70 CUTLASS 2 DOOR, 69-75 OLDS DELTA 88 SEDAN, 69-75 OLDS 98 SEDAN.

GM PART #: 4491087

W-021C68-81 Door Glass Roller Gasket



66-81 DOOR & 1/4 GLASS NUT A

ACCURATE REPRODUCTION STAMPED STEEL NUT, YELLOW ZINC PLATED.
PACKAGED IN A COLOR LOGO POLY BAG

68-81 CAMARO, 66-69 CHEVELLE, 66-69 NOVA, 69-77 FULLSIZE CHEVY 2 DOOR, 70-81 FIREBIRD, 68-70 CUTLASS 2 DOOR, 69-75 OLDS DELTA 88 SEDAN, 69-75 OLDS 98 SEDAN, MOST GM WITH 1/4-20 THREAD. 1-1/2" DIA..

GM PART #: 4821092,4491088



DOOR GLASS RUBBER GASKET A

ACCURATE REPRODUCTION OF ORIGINAL. 1-1/2" DIA. RH OR LH PACKAGED IN A COLOR LOGO POLY BAG 70-81 CAMARO, 70-81 FIREBIRD.

GM PART #: 4491089

W-060C70-81 Door Glass Roller Rubber Gasket

Over 40 Years of Manufacturing Excellence



DOOR GLASS SASH MOUNT STUD

STUD BOLT WITH HEX HEAD & INTEGRATED WASHER. USE TO MOUNT LOWER GLASS SASH CHANNEL TO DOOR GLASS. 1/4-20 X 1" PACKAGED IN A COLOR LOGO POLY BAG 70-81 CAMARO, 69-72 CHEVELLE, 69-76 FULL SIZE CHEVY, 76-81 CORVETTE, 70-81 FIREBIRD.

GM PART #: 8778929, 9820349

W-065A......Door Glass Sash Mount Stud



DOOR GLASS MOUNT STUDA

ACCURATE REPRODUCTION YELLOW ZINC SPECIAL HEAD GLASS MOUNT STUD 1/4-20 X 1/2" WASHER 1-1/8 DIA. PACKAGED IN A COLOR LOGO POLY BAG 68-69 CAMARO, 68-69 FIREBIRD.

GM PART: 7734900

W-054A Door Glass Mount Stud



DOOR GLASS SASH MOUNT STUD

ACCURATE REPRODUCTION YELLOW ZINC SPECIAL HEAD GLASS MOUNT STUD BOLT USE TO MOUNT THE LOWER GLASS SASH CHANNEL TO DOOR GLASS 1/4-20 X 13/16" WASHER 1-1/8 DIA.

PACKAGED IN A COLOR LOGO POLY BAG

68-69 CAMARO, 68-69 CORVETTE, 68-69 FIREBIRD.

GM PART : 7659791

W-057A......Door Glass Sash Mount Stud



DOOR GLASS MOUNT WASHER / SPACER A

ACCURATE REPRODUCTION INJECTION MOLDED PLASTIC GASKET. 1-1/2" DIA. CORRECT SIZE TO FIT UNDER GLASS NUT. PACKAGED IN A COLOR LOGO POLY BAG 68-81 CAMARO, 70-71 NOVA, 70-71 CHEVELLE, 69-71 FULL SIZE CHEVY, 84-93 CORVETTE, 82-86 S-10, 68-81 FIREBIRD.

GM PART: 8731399

W-057B Door Glass Mount Washer / Spacer



DOOR GLASS MOUNT WASHER

ACCURATE REPRODUCTION INJECTION MOLDED PLASTIC GASKET. 1-1/4 DIAMETER, USED UNDER GLASS SASH AND MOUNT STUDS. PACKAGED IN A COLOR LOGO POLY BAG 68-69 CAMARO, 67-69 CHEVELLE, 67-69 FULL SIZE CHEVY COUPE, 68-69 FIREBIRD.

GM PART #: 7759546

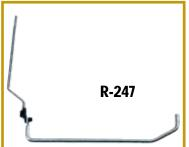
W-054BDoor Glass Mount Washer





Over 40 Years of Manufacturing Excellence

rters Inc.



69-72 A-BODY INNER DOOR LOCK ROD & BELLCRANK▲

PLATED REPRODUCTION THREADED INNER LOCK ROD WITH BELLCRANK AND CLIP. FITS RH OR LH DOOR. PACKAGED WITH A COLOR LOGO HEADER CARD.

69-72 CHEVELLE 2 DOOR (EXC. EL CAMINO), 69-72 OLDSMOBILE CUTLASS

GM PART #: 8723822

R-24769-72 A-Body Inner Door Lock Rod & Bellcrank



69-81 DOOR LOCK BELLCRANK RETAINER EACH

TWO REQUIRED TO MOUNT ONE BELLCRANK TO DOOR FRAME. BULK PACKAGED.

69-81 CAMARO, 67-77 NOVA, 69-77 CHEVELLE, 70-77 MONTE CARLO, 69-77 FULL CHEVY, 69-81 FIREBIRD, 69-74 GRAND PRIX, 69-74 TEMPEST/GTO, 69-74 BONNEVILLE, 71-74 VENTURA, 69-74 SKYLARK, 69-74 ALL BUICK 2 DOOR, 70-71 OLDS 2 DR EXC TORONADO, 67-75 CADILLAC.

GM PART #: 8733856

W-067 69-81 Door Lock Bellcrank Retainer, Each



70-72 A-BODY DOOR HARDWARE MOUNTING KIT, 27 PIECES

CORRECT HARDWARE FOR MOUNTING: DOOR OPENING MECHANISM, DOOR LATCH, WINDOW TRACKS, UPPER GLASS SASH, INNER SASH, WINDOW STOPS AND DOOR OPENING ROD GUIDE BRACKET. ONE KIT REQUIRED PER DOOR, FITS EITHER LH OR RH.

PACKAGED AS A KIT WITH COLOR LOGO HEADER CARD. 70-72 CHEVELLE (EXC. EL CAMINO), 70-72 CUTLASS, 70-72 TEMPEST/ GTO GM PART #: N/A

H-186 70-72 A-Body Door Hardware Mounting Kit, 27 Pieces



68-81 A & F-BODY DOOR HINGE PIN AND BUSHING SET 🗥

REBUILDS ALL FOUR DOOR HINGES. INCLUDES ALL BRONZE BUSHINGS AND HARDENED HIGH GRADE STEEL HINGE PINS. 14 PIECES.

PACKAGED WITH A COLOR LOGO HEADER CARD.

70-81 CAMARO, 70-81 FIREBIRD, 68-72 CHEVELLE GM PART #: PIN 6271989, 20046147, BUSHING 4110660 9721917, BUSHING (LRG) 20429500

W-314A68-81 Hinge Pin And Bushing Set

PRO SHOP

PRO SHOP

Classic Headquarters

Over 40 Years of Manufacturing Excellence



GM A-BODY DOOR HINGES

66-67 GM A-BODY CAST ALUMINUM UPPER DOOR HINGES

ALL NEW PROPRIETARTY TOOLING. TECHNICALLY CORRECT CAST ALUMINUM UPPER DOOR HINGE. EXACT CONSTRUCTION. INCLUDES SINTERED BRONZE BUSHINGS AND CORRECT HEAVY SPLINED PIN. DISTINCT LH AND RH HINGES UNLIKE STEEL SERVICE REPLACEMENTS. PACKAGED IN A COLOR LOGO BOX. 66-67 CHEVELLE, 66-67 TEMPEST/GTO, 66-67 BUICK SKYLARK, 66-67 OLDMOBILE F85/CUTLASS.

Official Licensed GM Restoration Parts.

GM PART #: 4543163

R-340 66-67 Cast Aluminum Upper Door Hinge, LH R-341 66-67 Cast Aluminum Upper Door Hinge, RH

66-67 STAMPED STEEL UPPER DOOR HINGE▲

OE GAUGE MATERIALS, EXACT CONSTRUCTION. INCLUDES SINTERED BRONZE BUSHINGS AND CORRECTLY STAKED PINS. PACKAGED WITH A COLOR LOGO HEADER CARD. 67 CAMARO, 66-67 CHEVELLE, 67 FIREBIRD, 66-67 TEMPEST/GTO, 66-67 BUICK SKYLARK, 66-67 OLDMOBILE F85/CUTLASS. Official Licensed GM Restoration Parts.

GM PART #: 7642529

W-743 66-67 Stamped Steel Upper Door Hinge, RH or LH, Each

66-67 LOWER DOOR HINGE▲

ACCURATE GEOMETRY. TECHNICALLY CORRECT, EXACT CAST IRON REPRODUCTION OF ORIGINAL 66-67 ONLY LOWER DOOR HINGE. PACKAGED WITH A COLOR LOGO HEADER CARD. 67 CAMARO, 66-67 CHEVELLE, 67 FIREBIRD, 66-67 TEMPEST/GTO, 66-67 BUICK SKYLARK, 66-67 OLDMOBILE F85/CUTLASS.

Official Licensed GM Restoration Parts.

GM PART #: RH - 7663424, LH - 7663425

W-346 66-67 Lower Door Hinge, RH & LH, Pair

W-346A 66-67 RH Lower Door Hinge W-346B 66-67 LH Lower Door Hinge

68-72 GM A-BODY DOOR HINGES▲

ALL NEW TOOLING. CORRECT HEAVY STAMPED STEEL DOOR HINGES. OE GAUGE MATERIALS, WITH EXACT CONSTRUCTION. INCLUDES SINTERED BRONZE BUSHINGS AND CORRECTLY STAKED PINS.

PACKAGED IN A COLOR LOGO BOX. 68-72 CHEVELLE, 68-72 EL CAMINO, 70-72 MONTE CARLO, 68-72 TEMPEST/GTO, 68-72 BUICK SKYLARK, 68-72 OLDMOBILE F85/CUTLASS.

Official Licensed GM Restoration Parts.

GM PART #: 7722170

R-342 68-72 A-Body Upper Door Hinge, RH or LH Official Licensed GM Restoration Parts.

GM PART #: RH - 7722087, LH - 7722088

R-343 68-72 A-Body Lower Door Hinge, LH, Each R-344 68-72 A-Body Lower Door Hinge, RH, Each

R-340

GM Restoration Parts

PRO SHOP Series

W-743

W-743

W-743

W-743

W-346





<u>Classic Headquarters</u>

Over 40 Years of Manufacturing Excellence





Series

68-69 F BODY DOOR JAMB VENT ASSEMBLY ▲

ACCURATE INJECTION MOLDED REPRODUCTION ASSEMBLY INCLUDES INNER VENT SCREEN, FRONT GRILLE COVER AND REAR RETAINER PLATE. FULLY ASSEMBLED. TWO REQUIRED PER CAR. PACKAGED WITH A COLOR LOGO HEADER CARD. 68-69 CAMARO, 68-69 FIREBIRD.

Officially Licensed GM Restoration Parts.

GM PART #: 7738668

W-613 68-69 OE Door Jamb Vent Assembly

FRONT GRILLE COVER ONLY. PACKAGED WITH A COLOR LOGO HEADER CARD. 68-69 CAMARO, 68-69 FIREBIRD.

GM PART #: PART OF ASSEMBLY 7738668

W-614...... 68-69 Vent Outer Cover Only, Each





70-81 OE DOOR JAMB VENT ASSEMBLY A

ACCURATE INJECTION MOLDED REPRODUCTION ASSEMBLY INCLUDES INNER VENT SCREEN, FRONT GRILLE COVER AND REAR RETAINER PLATE. FULLY ASSEMBLED. TWO REQUIRED PER CAR. PACKAGED WITH A COLOR LOGO HEADER CARD. 70-81 CAMARO, 70-72 CHEVELLE, 70-81 FIREBIRD. 70-72 A-BODY Officially Licensed GM Restoration Parts.

GM PART #: 8788235

W-025 70-81 OE Door Jamb Vent Assembly W-025P..... 70-81 OE Door Jamb Vent Assembly, Pair



DOOR JAMB VENT RETAINING SCREWS, PAIR ...

CORRECT DOOR JAMB VENT RETAINING SCREWS, PAIR

H-130 Door Jamb Vent Retaining Screws, Pair



WINDOW REGULATOR ROLLER AND RIVET A

SET OF ONE ROLLER AND ONE RIVET STYLE STUD RIVET. WILL REPAIR EXISTING REGULATORS EASILY AND INEXPENSIVELY. PACKAGED WITH A COLOR LOGO HEADER CARD. (NOTE: PHOTO SHOWS TWO SETS) 67-69 CAMARO, 68-82 CORVETTE, 67-69 FIREBIRD, OTHERS.

GM PART #: PART OF ASSEMBLY

W-313 Roller And Rivet, One Each

67-69 F-BODY OUTER DOOR HANDLE KIT 🗥



HIGH QUALITY FROM CHQ TOOLING. RH AND LH OUTER DOOR HANDLES, PAIR OF DOOR PUSH BUTTONS, O RINGS, HANDLE GASKET SET AND ALL HARDWARE.

PACKAGED IN A COLOR LOGO BOX. 67-69 CAMARO, 67-69 FIREBIRD.

GM PART #: HANDLE RH - 5746870, LH - 5746871, BUTTON RH - 9706523, LH - 9706522, SHAFT 9719686

W-852 F-Body Outer Door Handle Kit

Over 40 Years of Manufacturing Excellence



GM DOOR MARK OF EXCELENCE DECALS

CORRECT COLORED EMBOSSED METAL FOIL DOOR JAMB EMBLEM. ACCURATE REPRODUCTION. SELF ADHESIVE BACK. PACKAGED EACH WITH A COLOR LOGO HEADER CARD.



PRO SHOP ™ Series

Officially Licensed GM Restoration Parts.

GM PART #: NOT AVAILABLE

67 CAMARO, 67 NOVA, 67 CHEVELLE, 67 FULLSIZE CHEVY AND MANY OTHER 1967 GM CARS.

CORRECT ALLEN HEAD WITH HARDENED STRIKER LATCH COLLAR. ZINC PLATED. PACKAGED WITH A COLOR LOGO HEADER CARD. 67-81 CAMARO, 68-79 NOVA, 64-72 CHEVELLE, 65-69 CORVAIR, 65-70 FULLSIZE CHEVY, 68-82 CORVETTE. 64-74 FIREBIRD, 67-72 TEMPEST/GTO, 69-72 GRAND PRIX, 71-74 VENTURA, 68-70 OLDSMOBILE ALL, 68-72 CUTLASS. 66-70 BUICK ALL, 64-72 SKYLARK, 64-69 BUICK SPECIAL, 65-70 CADILLAC.

GM PART #: 7660559 / 8770193 / 20151275

W-774 64-75 GM Door Lock Striker, Each



CORRECT ALLEN HEAD STRIKER WITH PVC LATCH COLLAR. THREAD 1/2"-13. ZINC PLATED. PACKAGED WITH A COLOR LOGO HEADER CARD. 73-76 CHEVELLE, 73-76 EL CAMINO, 71-76 FULLSIZE CHEVY, 73-86 CHEVY TRUCK, PONTIAC: 71-76 FULLSIZE, 73-76 A & G BODY, OLDSMOBILE: 71-76 FULLSIZE, 73-76 A & G BODY, BUICK: 71-76 FULLSIZE, 73-76 A & G BODY, CADILLAC: 71-76 ALL. GM PART #: 9601750

W-271 73-86 GM Door Lock Striker With Silencer, Each

67-69 F-BODY DOOR HINGE PIN AND BUSHING SET A

REBUILDS ALL FOUR DOOR HINGES. INCLUDES ALL BRONZE BUSHINGS AND HARDENED HIGH GRADE STEEL HINGE PINS. 14 PIECES. PACKAGED WITH A COLOR LOGO HEADER CARD. 67-69 CAMARO, 68-79 NOVA, 67-69 FIREBIRD, 71-74 VENTURA, 74 GTO.

GM PART #: PIN 9710702 9806723, BUSHING 4110660 9721917, BUSHING (LARGE) 20429500

W-314 67-69 F-Body, 68-79 X-Body Hinge Pin & Bushing Set

70-81 F-BODY, 68-72 A-BODY DOOR HINGE PIN AND BUSHING SET▲

REBUILDS ALL FOUR DOOR HINGES. INCLUDES ALL BRONZE BUSHINGS AND HARDENED HIGH GRADE STEEL HINGE PINS. 14 PIECES. PACKAGED WITH A COLOR LOGO HEADER CARD. 70-81 CAMARO, 70-81 FIREBIRD, 68-72 CHEVELLE

GM PART #: PIN 6271989, 20046147, BUSHING 4110660 9721917, BUSHING (LARGE) 20429500

W-314A68-81 GM Hinge Pin And Bushing Set














<u>Classic Headquarters</u>

Over 40 Years of Manufacturing Excellence Compared to the second of the









66-67 UPPER DOOR HINGE▲

OE GAUGE MATERIALS, EXACT CONSTRUCTION. INCLUDES SINTERED BRONZE BUSHINGS AND CORRECTLY STAKED PINS. PACKAGED WITH A COLOR LOGO HEADER CARD. 67 CAMARO, 66-67 CHEVELLE, 67 FIREBIRD, 66-67 TEMPEST/GTO.

Official Licensed GM Restoration Parts.

GM PART #: 7642529

W-743 Upper Door Hinge, RH or LH, Each

66-67 LOWER DOOR HINGE

ACCURATE GEOMETRY. TECHNICALLY CORRECT, EXACT CAST IRON REPRODUCTION OF ORIGINAL 66-67 ONLY LOWER DOOR HINGE. PACKAGED WITH A COLOR LOGO HEADER CARD.

67 CAMARO, 66-67 CHEVELLE, 67 FIREBIRD, 66-67 TEMPEST/GTO.

Official Licensed GM Restoration Parts.

GM PART #: RH - 7663424, LH - 7663425

W-346 Lower Door Hinge, RH & LH, Pair

W-346A RH Lower Door Hinge

W-346BLH Lower Door Hinge

66-67 CORRECT DOOR HINGE BOLT SET ...

CORRECT DOOR HINGE BOLT SET FOR MOUNTING STEEL AND CAST IRON HINGES HINGE TO PILLAR BOLTS ARE 5/16-18 WITH "23" HEAD MARKING. HINGE TO DOOR BOLTS HAVE CORRECT PHILLIPS HEAD. PACKAGED WITH A COLOR LOGO HEADER CARD. 67 CAMARO, 66-67 CHEVELLE, 67 FIREBIRD, 66-67 TEMPEST/GTO. GM PART #: N/A

H-141..... 66-67 Correct Door Hinge Bolt Set, Both Sides

68-81 CORRECT DOOR HINGE BOLT SET▲

CORRECT DOOR HINGE BOLT SET FOR MOUNTING STEEL HINGES. BOLTS ARE 5/16-18 WITH "23" HEAD MARKING. PACKAGED WITH A COLOR LOGO HEADER CARD. 68-81 CAMARO, 68-74 NOVA, 68-72 CHEVELLE, 68-81 FIREBIRD, 68-72 TEMPEST/GTO. GM PART #: N/A

H-142 68-81 Correct Door Hinge Bolt Set, Both Sides

LOWER DOOR HINGE ROLLER REPAIR SETSA

EASY TO INSTALL REPAIR SET WITH HARDENED STEEL ROLLERS. SIMPLY KNOCK OUT OLD RIVETED IN ROLLER ASSEMBLY AND REPLACE WITH THESE BOLT IN ROLLERS. REPAIRS BOTH LOWER DOOR HINGES. PACKAGED WITH A COLOR LOGO HEADER CARD. 68-69 CAMARO, 69-79 NOVA, 68-69 FIREBIRD, 71-74 VENTURA, 74 GTO. GM PART #: PART OF ASSEMBLY

W-315 F & X-Body Lower Door Hinge Roller Repair Set, Pair

68-72 CHEVELLE, 68-72 ELCAMINO, 68-72 LEMANS/ GTO, 68-72 BUICK SKYLARK, 68-72 OLDSMOBILE CUTLASS

GM PART #: PART OF ASSEMBLY

W-539 A-Body Lower Door Hinge Roller Repair Set, Pair

Over 40 Years of Manufacturing Excellence



MOLDING PIN REPAIR STUDS, SET 10

WINDOW AND BODY MOLDING RETAINING REPAIR STUDS. SET OF 10. REPLACE COMMONLY BROKEN OR RUSTED OUT STUDS WITH EASE. THESE STUDS ARE INSTALLED WITH A PHILLIPS HEAD SCREWDRIVER. PACKAGED IN A COLOR LOGO POLY BAG.

67-81 CAMARO, 67-81 FIREBIRD. MANY OTHER APPLICATIONS GM PART #: N.S.

H-137..... Molding Pin Repair Studs, Set (10)

67-69 F-BODY DOOR JAMB WELT RETAINERS, PAIR▲

CORRECT REPRODUCTION OF ORIGINAL DOOR JAMB EDGE WELTING CLIPS. REPLACES MISSING OR BROKEN ORIGINALS. PACKAGED WITH A COLOR LOGO HEADER CARD. 67-69 CAMARO, 67-69 FIREBIRD.

GM PART #: FISHER BODY SUPPLIED

R-319 67-69 F-Body Door Jamb Welt Retainers, Pair, Correct

WINDSHIELD GLASS INSTALLATION SEALS

ORIGINAL SELF SEALING ROPE TYPE USED BY THE FACTORY. 3/8" DIAMETER OR 5/16" DIAMETER. SETS & SEALS THE FRONT OR REAR GLASS TO THE BODY. INCLUDES 2 RUBBER SETTING BLOCKS PER KIT, TO KEEP GLASS STATIONARY DURING INSTALLATION. TWO REQUIRED PER CAR. PACKAGED IN A LOGO BOX.

W-527 3/8" X 15' Front or Rear Seal, Each W-527A 5/16" X 15' Front or Rear Seal, Each

FRONT WINDSHIELD GLASS STOP CLIPA

ACCURATE REPRODUCTION. CORRECT RUBBER COATING AS ORIGINAL. TWO REQUIRED.

PACKAGED EACH WITH A COLOR LOGO HEADER CARD. 67-69 CAMARO, 68-79 NOVA, 68-72 CHEVELLE, 67-69 FIREBIRD.

GM PART #: 7645559 AND 9816981 AND 1748196

W-648 Front Windshield Stop Clip, Each

70-81 F-BODY FRONT WINDSHIELD GLASS STOP A

ACCURATE REPRODUCTION. CORRECT RUBBER COATING AS ORIGINAL. TWO REQUIRED.

PACKAGED EACH WITH A COLOR LOGO HEADER CARD. 70-81 CAMARO, 70-81 FIREBIRD.

GM PART #: 9624995

W-607 70-81 F-Body Front Windshield Stop, Each





R-319









<u>Classic Headquarters</u>

Over 40 Years of Manufacturing Excellence

arters Inc.



W-526

67-69 COUPE FRONT WINDSHIELD MOLDING CLIP SET 🗥

ALL CORRECT MOLDING CLIPS REQUIRED TO MOUNT FRONT WINDSHIELD GLASS MOLDINGS: UPPER AND BOTH RH AND LH SIDES FOR COUPE. PACKAGED WITH A COLOR LOGO HEADER CARD. 67-69 CAMARO, 67-69 FIREBIRD. (NOTE: NOT MANUFACTURED WITH CHQ TOOLING.)

GM PART #: 9895598

W-526 Front Windshield Molding Clips, 13 Pieces



67-69 F-BODY COUPE LOWER FRONT WINDSHIELD MOLDING CLIP SET - OUTER ▲

PLATED DIE STAMPED STEEL CLIPS MOUNT RH AND LH OUTER ENDS OF FRONT LOWER WINDSHIELD MOLDINGS TO BODY. CORRECT REPRODUCTIONS. PACKAGED WITH A COLOR LOGO HEADER CARD. 68-69 CAMARO &FIREBIRD.

GM PART #: PART OF ASSEMBLY RH -7639926, LH - 7639927

W-520 Lower Outer Front Windshield Molding Clips, Pair



W-605

63-79 LOWER FRONT WINDSHIELD MOLDING CLIP SET - CENTER ...

CORRECT BLACK FINISH. FOR BOTH LOWER MOLDINGS, COUPE OR CONVERTIBLE. PACKAGED SET OF EIGHT CLIPS WITH A COLOR LOGO HEADER CARD. 67-69 CAMARO, 68-79 NOVA, 63-64 IMPALA, 67-69 FIREBIRD.

GM PART #: 1651460 AND 7663148

W-605 63-79 Lower Molding Clip Set (8)



67-69 F-BODY COUPE LOWER WINDSHIELD MOLDING CLIP SET (10 PIECES.)

10 PIECE KIT INCLUDES 8 CORRECT BLACK FINISH CLIP FOR BOTH LOWER WINDSHIELD MOLDINGS AND 2 CORRECT STAMPED STEEL OUTER MOLDING CLIPS.

PACKAGED WITH A COLOR LOGO HEADER CARD. 67-69 CAMARO, 67-69 FIREBIRD.

GM PART #: CENTER CLIPS - 1651460, OUTER CLIPS PART OF ASSEMBLY RH -7639926, LH - 7639927

R-525...... 67-69 F-Body Coupe Lower Windshield Molding Clip Set, 10 Pieces SCREW KIT TO INSTALL LOWER MOLDINGS AND WINDSHIELD STOPS 67-69 CAMARO, 68-72 NOVA, 67-69 FIREBIRD.

H-195 67-72 Coupe Lower Windshield Molding Mounting Screw Set, 12 Pieces



67-69 F-BODY REAR WINDOW MOLDING CLIP SET A

ALL CORRECT MOLDING CLIPS REQUIRED TO MOUNT BACK GLASS MOLDINGS. 20 CLIP SET. PACKAGED WITH A COLOR LOGO HEADER CARD. 67-69 CAMARO, 67-69 FIREBIRD. (NOTE: NOT MANUFACTURED WITH CHQ TOOLING.)GM PART #: 4506041

W-525 67-9 Rear Window Molding Clip Set, 20 Pieces

Over 40 Years of Manufacturing Excellence





R-520

70-74 F-BODY METAL FRONT WINDSHIELD MOLDING CLIP SET 🛕

ALL CORRECT MOLDING CLIPS REQUIRED TO MOUNT FRONT WINDSHIELD GLASS MOLDINGS: UPPER AND BOTH RH AND LH SIDES. 14 PIECES, METAL. PACKAGED WITH A COLOR LOGO HEADER CARD.

70-74 CAMARO, 70-74 FIREBIRD. (NOTE: NOT MANUFACTURED WITH CHQ TOOLING.)

GM PART #: 8717859, 9854717

R-520...... 70-74 F-Body Front Windshield Molding Clips, 14 Pieces


70-74 F-BODY METAL REAR WINDOW MOLDING CLIP SET 🛦

ALL CORRECT MOLDING CLIPS REQUIRED TO MOUNT REAR WINDOW GLASS MOLDINGS: 22 PIECES, METAL. PACKAGED WITH A COLOR LOGO HEADER CARD.

70-74 CAMARO, 70-74 FIREBIRD. (NOTE: NOT MANUFACTURED WITH CHQ TOOLING.)

GM PART #: 8717859, 9854717

R-521 70-74 F-Body Rear Window Molding Clips, 14 Pieces





75-81 F-BODY PLASTIC FRONT WINDSHIELD MOLDING CLIP SET 1

ALL CORRECT MOLDING CLIPS REQUIRED TO MOUNT FRONT WINDSHIELD GLASS MOLDINGS: UPPER AND BOTH RH AND LH SIDES. 17 PIECES, PLASTIC. PACKAGED WITH A COLOR LOGO HEADER CARD.

75-81 CAMARO, 75-81 FIREBIRD. (NOTE: NOT MANUFACTURED WITH CHQ TOOLING.)

GM PART #: 9731301

R-522...... 75-81 F-Body Front Windshield Molding Clips, 17 Pieces

75-81 F-BODY PLASTIC REAR WINDOW MOLDING CLIP SET 🗥

ALL CORRECT MOLDING CLIPS REQUIRED TO MOUNT REAR WINDOW GLASS MOLDINGS: 24 PIECES, PLASTIC. PACKAGED WITH A COLOR LOGO HEADER CARD.

75-81 CAMARO, 75-81 FIREBIRD. (NOTE: NOT MANUFACTURED WITH CHQ TOOLING.)

GM PART #: 9731301

R-523...... 75-81 F-Body Rear Window Molding Clips, 24 Pieces

70-81 F-BODY FRONT WINDSHIELD GLASS STOP

ACCURATE REPRODUCTION. CORRECT RUBBER COATING AS ORIGINAL. TWO REQUIRED.

PACKAGED EACH WITH A COLOR LOGO HEADER CARD. 70-81 CAMARO. 70-81 FIREBIRD.

GM PART #: 9624995


W-607 70-81 F-Body Front Windshield Stop, Each





67-69 CAMARO & FIREBIRD OE QUALITY GLASS MOLDINGS \Lambda

ORIGINAL THICKNESS POLISHED STAINLESS STEEL GIVES THAT "FACTORY" ORIGINAL APPEARANCE ONLY HEAVYWEIGHT STAINLESS CAN ACHIEVE. FAITHFUL STAMPING. EXCELLENT FIT. LOWER MOLDING INCLUDES INSTALLED PLASTIC TRIM SPACERS AND CORRECT END CLIPS (COUPE ONLY). EACH MOLDING PROTECTIVELY SKINNED, PACKAGED IN A COLOR LOGO SLEEVE SEPARATELY RETAINED AND PACKAGED IN A COLOR LOGO BOX.



67-69 F-BODY FRONT WINDSHIELD MOLDINGS, OE STYLE

Restoration Parts

PRO SHOP

Officially Licensed GM Restoration Parts.

W-838 Coupe Front Windshield Molding Kit (5 pieces)

W-990 Convertible Front Windshield Molding Kit (5 pieces)

W-833 Coupe Front Windshield Molding, Upper

W-834 Coupe Front Windshield Molding, RH Side (cut for conv) **GM PART #: 7639558**

W-835 Coupe Front Windshield Molding, LH Side (cut for conv)


W-836 Coupe Front Windshield Molding, RH Lower

W-837 Coupe Front Windshield Molding, LH Lower

GM PART #: 7638868

GM PART #: 7639559 GM PART #: 7639926

GM PART #: 7639927



67-69 F-BODY REAR WINDSHIELD MOLDINGS, OE STYLE A

Restoration Parts PRO SHOP

Officially Licensed GM Restoration Parts.

W-849 Coupe Rear Windshield Molding kit (5 pieces)

W-844 Coupe Rear Windshield Molding, Upper **GM PART #: 8775869**

W-845 Coupe Rear Windshield Molding, RH Side **GM PART #: 8775872** W-846 Coupe Rear Windshield Molding, LH Side **GM PART #: 8775873** W-847..... Coupe Rear Windshield Molding, RH Lower **GM PART #: 8775874**

W-848 Coupe Rear Windshield Molding, LH Lower **GM PART #: 8775875** Over 40 Years of Manufacturing Excellence



Restoration Parts

PRO SHOP



68-72 A-BODY COUPE WINDOW MOLDING SETS, OE STYLE▲

ORIGINAL THICKNESS POLISHED STAINLESS STEEL GIVES THAT FACTORY ORIGINAL
APPEARANCE ONLY HEAVYWEIGHT STAINLESS CAN ACHIEVE. EXCELLENT FIT. EACH PIECE IS
PROTECTIVELY PACKAGED IN COLOR LOGO PLASTIC SLEEVING. SETS ARE INDIVIDUALLY SLEEVED,
SEPARATELY RETAINED AND PACKAGED IN A LOGO BOX. 68-72 CHEVELLE (EXC CONV.), 68-72 EL CAMINO,
70-72 MONTE CARLO, 68-72 TEMPEST/LEMANS/GTO (EXC. CONV.), 68-72 CUTLASS 2 DOOR (EXC. CONV.),
68-72 BUICK SKYLARK (EXC. CONV.) Officially Licensed GM Restoration Parts.

GM PART #: UPPER 7726034, RH SIDE 7725634, LH SIDE 7725635

W-974...... 68-72 A-Body Coupe Windshield Molding Set, (3 pieces)



68-72 CHEVELLE (EXC CONV.), 68-72 EL CAMINO, 70-72 MONTE CARLO, 68-72 TEMPEST/LEMANS/GTO (EXC. CONV.), 68-72 CUTLASS 2 DOOR (EXC. CONV.), 68-72 BUICK SKYLARK (EXC. CONV.)

GM PART #: UPPER-SIDE RH 7727134, LH 7727135, LOWER RH 7725807, LH 7725808

R-825...... 68-72 A-Body Coupe Rear Window Molding Set, (4 pieces)



68-74 X-BODY COUPE WINDOW MOLDING SETS, OE STYLE A

ORIGINAL THICKNESS POLISHED STAINLESS STEEL GIVES THAT FACTORY ORIGINAL APPEARANCE ONLY HEAVYWEIGHT STAINLESS CAN ACHIEVE. EXCELLENT FIT. EACH PIECE IS PROTECTIVELY PACKAGED IN COLOR LOGO PLASTIC SLEEVING. SETS ARE INDIVIDUALLY SLEEVED, SEPARATELY RETAINED AND PACKAGED IN A LOGO BOX. 68-74 NOVA 2 DOOR COUPE, 73-74 OMEGA. Officially Licensed GM Restoration Parts.

GM PART #: RH UPPER/ SIDE 1651136, LH UPPER/ SIDE 1651137, RH LOWER 8780430, LH LOWER 8780431

R-830...... 68-74 X-Body Coupe Windshield Molding Set, (4 pieces)

68-74 NOVA 2 DOOR COUPE, 73-74 OMEGA Officially Licensed GM Restoration Parts. RH UPPER/ SIDE 7741472, LH UPPER/ SIDE 7741473, RH LOWER 9891474, LH LOWER 9891475

R-835...... 68-74 X-Body Coupe Rear Window Molding Set, (4 pieces)

67 CAMARO RALLYSPORT LOWER BODY MOLDING SET 🗥

HIGHLY POLISHED ANODIZED ALUMINUM AS ORIGINAL. COMPLETE SET OF ALL SIX RS MOLDINGS THAT APPLY TO DOORS, FENDERS AND QUARTERS. ATTACHING CLIP SETS AND INDIVIDUAL MOLDINGS AVAILABLE SEPARATELY. ALSO AVAILABLE: RS BODY MOLDING INSTALLATION TEMPLATES (W-704). Officially Licensed GM Restoration Parts.

W-452 67 Rallysport Lower Body Molding Set, (6 pieces)



67 CAMARO RALLYSPORT LOWER BODY MOLDINGS A

INDIVIDUAL MOLDINGS FOR REPLACEMENT OF DAMAGED OR MISSING PIECES FOR LOWER FRONT FENDERS, DOORS OR QUARTER PANELS Officially Licensed GM Restoration Parts.

GM PART #: RH - 3912088, LH - 3912087

W-428 67 RH Fender Molding W-429 67 LH Fender Molding GM PART #: RH - 4229492, LH - 4229491

W-450 67 RH Door Molding W-451 67 LH Door Molding GM PART #: RH - 3912090, LH - 3912089

W-426 67 RH Rear Quarter Molding W-427 67 LH Rear Quarter Molding




67 RS BODY MOLDING MOUNTING KIT, (OE STYLE & FUNCTIONAL)

COMPLETE LOWER RALLYSPORT BODY MOLDING INSTALLATION KIT. UNLIKE OTHERS THAT OFFER GENERIC ONE SIZE FITS ALL' CLIPS, OURS INCLUDES EVERYTHING CORRECT TO INSTALL ALL SIX MOLDINGS: EACH SPECIFIC CLIP STYLE, PLATED AND PLASTIC ENCASED AS ORIGINAL (OR WITHOUT ENCASED CLIPS) SPECIAL HEADED END MOLDING SCREWS, NYLON INSULATING WASHERS. HARDWARE AND BODY PADS.

PACKAGED WITH A COLOR LOGO HEADER CARD. 67 CAMARO RS.

W-453C 67 Camaro RS Molding Mount Kit, OE Style W-453A 67 Camaro RS Molding Mount Kit, Functional





Over 40 Years of Manufacturing Excellence





68 CAMARO RALLYSPORT LOWER BODY MOLDING SET **A**

SHOW QUALITY, HIGHLY ACCURATE REPRODUCTIONS. DOOR MOLDINGS HAVE CURVE TO MATCH DOOR LOWER BODY LINE AND FEATURE CORRECT END SHAPES. FINEST MOLDING SET AVAILABLE. HIGHLY POLISHED ANODIZED ALUMINUM AS ORIGINAL. COMPLETE SET OF ALL SIX RS MOLDINGS. PACKAGED INDIVIDUALLY COLOR LOGO PLASTIC SLEEVED AND COLOR LOGO BOXED. ALSO AVAILABLE: MOUNTING CLIP SET (W-504A) AND RS BODY MOLDING INSTALLATION TEMPLATES (W-711). 68 CAMARO RS. Officially Licensed GM Restoration Parts.

W-504 68 Camaro Rallysport 6 Piece Trim Set



68 RALLYSPORT LOWER BODY MOLDINGS 🛦

INDIVIDUAL MOLDINGS FOR REPLACEMENT OF DAMAGED OR MISSING PIECES FOR LOWER FRONT FENDERS, DOORS OR QUARTER PANELS.

Officially Licensed GM Restoration Parts.

GM PART #: RH - 3928528, LH - 3928527

W-167A 68 RH Fender Molding W-167B 68 LH Fender Molding

GM PART #: RH - 7795016, LH - 7795017

W-502 68 RH Door Molding **W-503...... 68 LH Door Molding** GM PART #: RH - 7795050, LH - 7795051

W-168A 68 RH Rear Quarter Molding W-168B..... 68 LH Rear Quarter Molding






68 CAMARO RS BODY MOLDING MOUNTING KIT. (OE STYLE & FUNCTIONAL)▲

COMPLETE CORRECT 38 PIECE LOWER RALLYSPORT MOLDING INSTALLATION KIT. EVERYTHING REQUIRED TO INSTALL ALL SIX PIECES EASILY. EXACT REPRODUCTION OE STYLE CLIPS WITH SEALANT AS ORIGINAL (OR CHOOSE FUNCTIONAL STYLE CLIPS) END PLATES WITH NYLON WASHERS, CORRECT PHILLIPS SCREWS, AND BODY SPONGE CUSHIONS. PACKAGED WITH A COLOR LOGO HEADER CARD. 68 CAMARO RS.

W-504B 68 Camaro RS Molding Mounting Kit, OE Style W-504A 68 Camaro RS Molding Mounting Kit, Functional



67-69 F-BODY ROOF DRIP MOLDING KIT A

COMPLETE HIGH QUALITY REPRODUCTION SET OF ALL SIX POLISHED STAINLESS TRIM PIECES. ACCURATE TOOLING FOR ROOF DRIP VERTICALS WITH CORRECT CURVE. ORIGINAL THICKNESS, HIGHLY POLISHED. MOLDING EDGES ARE NOT RAZOR SHARP AS OTHERS. EACH PIECE WITH PROTECTIVE PLASTIC FILM COATING. CORNER CONNECTORS ACCURATE SHAPE AND DIMENSIONALLY CORRECT. SUPERIOR REPRODUCTION SET. 67-69 CAMARO, 67-69 FIREBIRD.

W-508 Roof Drip Molding Kit

INDIVIDUAL ROOF DRIP MOLDINGS

GM PART #: RH - 7639406, LH - 7639407

W-507 RH Roof Side Molding

W-506 LH Roof Side Molding

67-69 CAMARO, 67-69 FIREBIRD, 68-72

CHEVELLE, 68-72 TEMPEST/GTO, 69 72 GRAND PRIX, 68-72 CUTLASS, 68-72 SKYLARK.


GM PART #: RH - 7661072, LH - 7661073

W-165 Corner Connectors, Pair GM PART #: RH - 7656810, LH - 7656811

W-124A RH Pillar Post Molding

W-124B LH Pillar Post Molding

W-174 Pillar Posts, RH & LH pair



W-731



68-72 A-BODY 1/4 WINDOW CHROME MOLDING▲

SHOW QUALITY REPRODUCTIONS. POLISHED RH & LH CHROME TRIM MOLDING SET INCLUDES QUARTER GLASS INSTALLATION RUBBER CHANNEL INSERTS (INSERTS AVAILABLE SEPARATELY W-495R). RH AND LH SET.

PACKAGED WITH A COLOR LOGO HEADER CARD.

68-72 CHEVELLE, 68-72 TEMPEST/GTO, 69-72 GRAND PRIX, 68-72 SKYLARK, 68-72 CUTLASS.

GM PART #: RH - 8734082, LH - 8734083

W-499 A-Body 1/4 Window Trim, Pair

W-495R 1/4 Window Molding Inserts, only, 15.4", Pair

F-BODY ROOFRAIL WEATHERSTRIP **BLOW-OUT CLIP SET**

RUBBER DIPPED SPRING STEEL CLIPS RETAIN ROOFRAIL WEATHERSTRIP TO PILLAR AND ROOF STAINLESS TRIM AT FRONT WINDOW TOP OUTER CORNERS. 67-69 INCLUDES FOUR TECHNICALLY CORRECT REPRODUCTION CLIPS, (2) LARGE AND (2) SMALL. 70-81 INCLUDES TWO CLIPS, ONE FOR EACH SIDE. PACKAGED WITH A COLOR LOGO HEADER CARD. 67-69 CAMARO, 70-81 FIREBIRD.

GM PART #: 67-69 LARGE 8758358, SMALL 7799708

W-731 67-69 Roofrail Weatherstrip Blow-out Clip Set (4 pcs) 70-81 CAMARO, 70-81 FIREBIRD.

GM PART #: PART OF ASSEMBLY, 9874901, 9874902, 9814586, 9814587

W-973 70-81 Roofrail Weatherstrip Blowout Clip Set (2 pcs)





Over 40 Years of Manufacturing Excellence Over 40 Years of Manufacturing Excellence Over 40 Years of Manufacturing Excellence



69 CAMARO QUARTER PANEL LOUVERS

ACCURATE CLEAN CASTING WITH HEAVY CHROME AND BONDED MATTE BLACK COATING. INCLUDES FUNCTIONAL SELF THREADING PAL TYPE NUTS FOR MOUNTING. ALSO AVAILABLE: LOUVER MOUNTING TEMPLATES (W-725). PACKAGED IN A COLOR LOGO BOX. 69 CAMARO.

Officially Licensed GM Restoration Parts.

GM PART #: RH - 8701060, LH - 8701059

W-446A 69 Camaro 1/4 Panel Louvers, Pair

67-69 F-BODY QUARTER WINDOW VERTICAL MOLDING

SHOW QUALITY REPRODUCTIONS. POLISHED RH & LH CHROME TRIM MOLDING SET INCLUDES QUARTER GLASS INSTALLATION RUBBER CHANNEL INSERTS (INSERTS AVAILABLE SEPARATELY W-495R).

PACKAGED WITH A COLOR LOGO HEADER CARD.

67-69 CAMARO, 67-69 FIREBIRD.

GM PART #: RH - 7707460, LH - 7707461

W-495 67-69 1/4 Window Vertical Channel, Pair W-495R 1/4 Window Molding Inserts, only, 15.4", Pair

W-495R 1/4 Window Molding Inserts, only, 15

SHOW QUALITY REPRODUCTION. EXACT FIT. HEAVY CHROME. REQUIRES FOUR PER CAR. FRONT OR REAR.

PACKAGED EACH WITH A COLOR LOGO HEADER CARD. 68 CAMARO,68-69 CHEVY II, 68 CHEVELLE, 68-69 FULLSIZE CHEVY.

GM PART #: 3927459

W-795 68 Side Marker Bezel, Each

69 CAMARO FRONT SIDE MARKER BEZEL

MIRROR BRIGHT CHROME OVER NICELY FINISHED SHARP CASTINGS. EXACT FIT. FRONT - REQUIRES TWO. PACKAGED EACH WITH A COLOR LOGO HEADER CARD. 69 CAMARO.

GM PART #: 3943269

W-796 69 Camaro Front Side Marker Bezel, Each

69 CAMARO REAR SIDE MARKER BEZELA

MIRROR BRIGHT CHROME OVER NICELY FINISHED SHARP CASTINGS. EXACT FIT. REAR - REQUIRES TWO. PACKAGED EACH WITH A COLOR LOGO HEADER CARD. 69 CAMARO.

GM PART #: 3945715

W-797 69 Camaro Rear Side Marker Bezel, Each











68 SIDE MARKER LENS & KITS PAGE 52

69 SIDE MARKER LENS & KITS PAGE 53



67-69 F-BODY LOWER BODY CHROME WITH MOUNT BRACKET AND HARDWARE

SHOW QUALITY REPRODUCTION REPLACES DISCONTINUED HIGH QUALITY GM PART EXACTLY. ORIGINAL MATERIAL WITH OE THICKNESS AND HIGH POLISH FINISH. CORRECTLY SMOOTHED AND CONTOURED ENDS. INCLUDES GALVANIZED STAMPED STEEL MOUNTING STRIP AND ALL HARDWARE. EACH PROTECTIVELY PLASTIC SLEEVED WITH COLOR LOGO IMPRINTING. (NOTE: ORDER IN MULTIPLES OF 50 FOR DISCOUNT AND FREE SHIPPING). Restoration Parts

67-69 CAMARO.

Officially Licensed GM Restoration Parts.

GM PART #: 3904540 SPEAR 3899871 BRACKET



PRO SHOP Series

W-765 Lower Body Spear With Mount And Hardware, Each





Parts

Series

PRO SHOP

67-69 F-BODY WHEEL WELL MOLDINGS, OE STYLE 🗘

OE GAUGE, EXACT FIT. SUPERIOR WORKMANSHIP ELIMINATES THE SCRATCHED AND DENTED APPEARANCE OF LESSER QUALITY THINNER MATERIAL IMPORTED SETS. ORIGINAL MATERIAL IN OE THICKNESS AND HARDNESS GIVES A FACTORY ORIGINAL APPEARANCE. SETS ARE INDIVIDUALLY SLEEVED AND PACKAGED IN A HEAVY DUTY DOUBLE WALL LOGO BOX. INDIVIDUAL PIECES ARE EACH COLOR LOGO SLEEVED. Restoration

Officially Licensed GM Restoration Parts.

GM PART #'S: RF 9785880, LF 9785881, RR 4229493, LR 4229494 67-68 CAMARO & FIREBIRD.

W-932 67-68 F-Body OE Style Wheel Well Molding Set, 4 pcs

Officially Licensed GM Restoration Parts.

GM PART #'S: RF 9785880, LF 9785881, RR - 7795063, LR - 7795064 68 RS CAMARO.

W-933 68 Camaro RS OE Style OE Style Wheel Well Molding Set, 4 pcs

Officially Licensed GM Restoration Parts.

GM PART #'S: RF - 3953636, LF - 3953635, RR - 8700967, LR - 8700969 69 CAMARO.

W-934 69 Camaro OE Style Wheel Well Molding Set, 4 pcs

Over 40 Years of Manufacturing Excellence







69 CHEVELLE WHEEL WELL MOLDINGS, OE STYLE

OUR PROPRIETARY TOOLING. OE GAUGE, EXACT FIT. SUPERIOR WORKMANSHIP ELIMINATES THE SCRATCHED AND DENTED APPEARANCE OF LESSER QUALITY IMPORTED SETS. ORIGINAL MATERIAL IN OE THICKNESS AND HARDNESS GIVES A FACTORY ORIGINAL APPEARANCE. SETS ARE INDIVIDUALLY COLOR LOGO SLEEVED AND PACKAGED IN A HEAVY DUTY DOUBLE WALL LOGO BOX.

Officially Licensed GM Restoration Parts.

GM PART #'S: RF - 3952498, LF - 3952897, RR - 8700946, LR - 8700947 69 CHEVELLE, 69 EL CAMINO

R-925...... 69 Chevelle OE Style Wheel Well Molding Set, 4 pcs

70-72 CHEVELLE WHEEL WELL MOLDINGS, OE STYLEA

OUR PROPRIETARY TOOLING. OE GAUGE, EXACT FIT. SUPERIOR WORKMANSHIP ELIMINATES THE SCRATCHED AND DENTED APPEARANCE OF LESSER QUALITY IMPORTED SETS. ORIGINAL MATERIAL IN OE THICKNESS AND HARDNESS GIVES A FACTORY ORIGINAL APPEARANCE. SETS ARE INDIVIDUALLY COLOR LOGO SLEEVED AND PACKAGED IN A HEAVY DUTY DOUBLE WALL LOGO BOX.

Officially Licensed GM Restoration Parts.

GM PART #'S: RF - 3970592, LF - 3970591, RR - 8702560, LR - 8702561 70-72 CHEVELLE

R-930...... 70-72 Chevelle OE Style Wheel Well Molding Set, 4 pieces.









70-81 F-BODY COUPE ROOF DRIP MOLDING

OUR OWN TOOLING.ACCURATELY STAMPED BRIGHT POLISHED STAINLESS GIVES A FACTORY APPEARANCE THAT ONLY ORIGINAL HEAVYWEIGHT STAINLESS CAN PROVIDE. CORRECT CURVATURE STAMPINGS WITH EXCELLENT FIT. EACH MOLDING PACKAGED IN A COLOR LOGO SLEEVE. FITS BOTH WITH AND WITHOUT VINYL ROOF OPTIONED 70-81 CAMARO AND 70-81 FIREBIRD Officially Licensed GM Restoration Parts.

GM PART #: RH - 8800812, 9816514, 20092658,

LH - 8800813, 9816515, 20092659

W-85970-81 F-Body Roof Drip Molding,









70-81 F-BODY COUPE ROOF PANEL VERTICAL MOLDING, RH & LH, PAIR ...

CAST ORIGINAL HARD DIE CAST MATERIAL. HEAVY CHROME PLATED AND SHOW POLISHED. EXACT REPRODUCTIONS. PACKAGED WITH A COLOR LOGO HEADER CARD. 70-81 CAMARO, 70-81 FIREBIRD.

Officially Licensed GM Restoration Parts.

GM PART #: RH - 8809938, 9864182, 20136316,

LH - 8809939,9864183, 20136317

W-756 Coupe Roof Panel Vertical Molding, Pair

Over 40 Years of Manufacturing Excellence



F-BODY ROOFRAIL WEATHERSTRIP BLOW-OUT CLIP SET A

RUBBER DIPPED SPRING STEEL CLIPS RETAIN ROOFRAIL WEATHERSTRIP TO PILLAR AND ROOF STAINLESS TRIM AT FRONT WINDOW TOP OUTER CORNERS. 67-69INCLUDESFOURTECHNICALLYCORRECTREPRODUCTION CLIPS (2) LARGE AND (2) SMALL. 70-81 INCLUDES TWO CLIPS, ONE FOR EACH SIDE. PACKAGED WITH A COLOR LOGO HEADER CARD.

67-69 CAMARO & FIREBIRD, OTHER GM CAR & TRUCK. GM PART #: 67-69 LARGE 8758358, SMALL 7799708

W-731 67-69 Roofrail Weatherstrip Blow-out Clip Set (4 pcs)

GM PART #: PART OF ASSEMBLY, 9874901, 9874902, 9814586, 9814587

W-973 70-81 Roofrail Weatherstrip Blowout Clip Set (2 pcs)









R-219

CORRECT ROOF RAIL WEATHERSTRIP SCREWS

ACCURATE REPRODUCTIONS OF ORIGINAL. CORRECT HEAD DIAMETER AND PROFILE. SCREWS ATTACH COUPE ROOF RAIL WEATHERSTRIP CHANNEL, PILLARS AND CONVERTIBLE TOP WEATHERSTRIP TO FRAME, ALSO USED TO ATTACH HEADLINER MOUNTING STRIPS TO ROOF.

SETS PACKAGED WITH A COLOR LOGO HEADER CARD, EACH SOLD BULK PACKAGED. MANY GM CARS 60'S AND 70'S GM PART #: N/A

R-219 Correct Roof Rail Weatherstrip Channel Screw, Each

67-69 CAMARO, 67-69 FIREBIRD.

R-220 Correct Roof Rail Weatherstrip Channel Screw, Set (24)

70-81 CAMARO, 64-72 CHEVELLE, , 70-81 FIREBIRD.

R-221 Correct Roof Rail Weatherstrip Channel Screw, Set (36)





Over 40 Years of Manufacturing Excellence







CONVERTIBLE WINDSHIELD HEADER MOLDING

POLISHED TRIPLE CHROME PLATED HEADER CHROME CORRECT FOR 1967 AND POSSIBLY EARLY 1968. ALL 1969 USED THE SAME CHROME PART WITH A LESS REFLECTIVE SATIN FINISH COATING TO COMPLY WITH THE THEN NEW FEDERAL SAFETY REGULATIONS.

EACH COLOR LOGO BOX PACKAGED WITH USE AND CARE INSTRUCTIONS.

Officially Licensed GM Restoration Parts.

GM PART #: RH - 7639786, LH - 7639787 GM PART #: RH - 8714978, LH - 8714979 W-177 67 Polished Chrome Plated, Pair

W-177A 68-69 Satin Finish Coated, Pair






CONVERTIBLE OUTER PILLAR POST MOLDING

TRIM MOLDING ON EXTERIOR FRONT WINDSHIELD PILLAR POSTS. EXACT FIT. ORIGINAL GAUGE POLISHED STAINLESS STEEL AS ORIGINAL. PROTECTIVE PLASTIC COATING. PACKAGED IN A COLOR LOGO BOX. 67-69 CAMARO, 67-69 FIREBIRD.

Officially Licensed GM Restoration Parts.

GM PART #: RH - 7648738, LH -7648739

W-448 67-69 RH Outer Pillar Post molding W-449 67-69 LH Outer Pillar Post molding



67-69 F-BODY CONVERTIBLE WINDSHIELD MOLDINGS, OE STYLE

ORIGINAL THICKNESS POLISHED STAINLESS STEEL GIVES THAT FACTORY ORIGINAL APPEARANCE ONLY HEAVYWEIGHT STAINLESS CAN ACHIEVE. EXCELLENT FIT. LOWER MOLDINGS INCLUDE INSTALLED PLASTIC TRIM SPACERS. EACH PROTECTIVELY COLOR LOGO PLASTIC SLEEVED. SETS ARE INDIVIDUALLY SLEEVED, SEPARATELY RETAINED AND PACKAGED IN A COLOR LOGO BOX. Officially Licensed GM Restoration Parts. 67-69 CAMARO, 67-69 FIREBIRD GM PART #: UPPER 7638870, RH SIDE 7639560, LH SIDE 7639561, RH LOWER 7648736, LH LOWER 7648737

W-990 67-69 F-Body Convertible Windshield Molding Set, (5 pieces)

Over 40 Years of Manufacturing Excellence 12 TES 11 C



CONVERTIBLE SUNVISOR BRACKETS

ACCURATE REPRODUCTIONS IN BEAUTIFUL HARD CHROME DIE CAST OR SATIN FINISH. (CHROME TECHNICALLY CORRECT FOR 67 AND MOST 68, WILL FIT ALL 67-69). CAMARO MET THE THEN NEW FEDERAL SAFETY STANDARDS REDUCING AUTOMOTIVE GLARE AREAS BY SATIN FINISH COATING OR PLATING FORMERLY BRIGHT CHROME PARTS. SPECIAL MOUNTING SCREW SET INCLUDED.

PACKAGED IN A COLOR LOGO BOX.

67-69 CAMARO, 67-69 FIREBIRD

Officially Licensed GM Restoration Parts.

GM PART #: RH - 7647136, LH - 7647137

W-332 67 RH Conv Sunvisor Bracket

W-333 67 LH Conv Sunvisor Bracket

W-740...... 67 RH & LH Brackets, pair GM PART #: RH - 7758560, LH - 7758561

W-334 68-69 RH Conv Sunvisor Bracket

W-335 68-69 LH Conv Sunvisor Bracket

W-745...... 68-69 RH & LH Brackets, Pair



CONVERTIBLE TOP LATCH KNUCKLE

QUALITY HARD CHROME DIECAST. EACH KNUCKLE INCLUDES REQUIRED RETAINING PIN AND SPRING. RH AND LH KNUCKLE, TWO SPRINGS AND TWO CHROMED ROLL PINS INCLUDED. PACKAGED WITH A COLOR LOGO HEADER CARD. 67-69 CAMARO, 64-72 CHEVELLE, 64-72 FULLSIZE CHEVY.

GM PART #: PART OF HANDLE ASSEMBLY RH -7762250, LH - 7762251

W-212 Knuckle Assembly, RH And LH Pair



CONVERTIBLE TOP LATCH HOOK

TOP QUALITY REPRODUCTION. CHROME PLATED. INCLUDES A NYLON LOCK PELLET TO MAINTAIN PROPER ADJUSTMENT. PAIR. PACKAGED WITH A COLOR LOGO HEADER CARD. 67-69 CAMARO, 64-69 CHEVELLE, 64-72 FULLSIZE CHEVY, 65-72 ALL BUICK, 65-72 ALL OLDSMOBILE, 65-70 CADILLAC ALL, 71-73 ELDORADO

GM PART #: 5716613

W-352 Chrome Latch Hook, Each, Bulk W-352A Chrome Latch Hook, Packaged, Pair





Over 40 Years of Manufacturing Excellence





EXACT REPRODUCTION OF ORIGINAL EQUIPMENT. FOR MANUAL CONVERTIBLE TOPS ONLY. CORRECT INDUSTRIAL HEAVY CHROME PLATED. HARDWARE FOR MOUNTING MANUAL TOP HOLD DOWN LATCHES. INTEGRATED WASHER 1.13" DIA. BOLT 1/4-20 X 1/2". SET MOUNTS BOTH LATCHES.

PACKAGED AS A SET WITH A COLOR LOGO HEADER CARD. 67-69 CAMARO, 67-69 FIREBIRD.

GM PART #: N/A

R-225...... 67-69 Top Frame Hold Downs Hardware, 4 Pieces



F-BODY MANUAL TOP HOLD DOWN LATCHES

FOR MANUAL CONVERTIBLE TOPS ONLY. CORRECT COLOR INJECTION MOLDED THUMB RELEASE, PLATED BRACKETS AS ORIGINAL.

PACKAGED AS A PAIR WITH A COLOR LOGO HEADER CARD. 67-69 CAMARO, 67-69 FIREBIRD.

GM PART #: RH - 7658403, LH - 7658404

W-169 67-69 Top Frame Hold Down Latches, Pair

CONVERTIBLE REAR PINCHWELD MOLDING CLIP A

SET OF 10 SPECIAL SPRING STEEL CLIPS HOLD CONVERTIBLE REAR PINCHWELD MOLDING TIGHT TO BODY, ESPECIALLY WHEN THE CONVERTIBLE TOP BOOT IS ATTACHED.

PACKAGED WITH A COLOR LOGO HEADER CARD. 67-69 CAMARO, 67-69 FIREBIRD.

GM PART #: 7672609

W-182 Pinchweld Clips, Each

W-182A Set of 10 Clips





CONVERTIBLE SHOULDER PIVOT BOLTS, PAIRA

CORRECT PRECISION PIVOT BOLTS TO MOUNT POWER TOP CYLINDER TO CONVERTIBLE TOP FRAME MOUNTING BRACKET, FOR MANUAL CONVERTIBLE TOP SPRING ASSEMBLY MOUNTING. CLEAR ZINC PLATED.

PACKAGED WITH A COLOR LOGO HEADER CARD.

67-69 CAMARO, 64-67 CHEVELLE 63-68 IMPALA / CAPRICE, 64-67 BUICK SPECIAL, SKYLARK & GS, 63-68 BUICK LESABRE, WILDCAT, ELECTRA 225, 64-67 ONDSMOBILE CUTLASS, 442, 65-68 OLDSMOBILE DELTA 88, NINETY EIGHT, 64-67 PONTIAC TEMPEST, LEMANS, GTO, 65-68 PONTIAC BONNEVILLE, CATALINA, 67-69 FIREBIRD.

R-228 Convertible Shoulder Pivot Bolts, Pair

POWER TOP CYLINDER BUSHINGS, PAIRA

CORRECT INJECTION MOLDED POWER TOP CYLINDER BUSHINGS, PACKAGED WITH A COLOR LOGO HEADER CARD.

67-69 CAMARO, 64-67 CHEVELLE 63-68 IMPALA / CAPRICE, 64-67 BUICK SPECIAL, SKYLARK & GS, 63-68 BUICK LESABRE, WILDCAT, ELECTRA 225, 64-67 ONDSMOBILE CUTLASS, 442, 65-68 OLDSMOBILE DELTA 88, NINETY EIGHT, 64-67 PONTIAC TEMPEST, LEMANS, GTO, 65-68 PONTIAC BONNEVILLE, CATALINA, 67-69 FIREBIRD. GM PART #: N/A

R-229..... Power Top Cylinder Bushings, Pair

Over 40 Years of Manufacturing Excellence



F-BODY CONVERTIBLE TOP TORSION CABLES

SUPERIOR QUALITY TOP TORSION CABLES UNLIKE OTHERS: KEEP TOP FABRIC OVER THE DOOR GLASS TIGHT TO FRAME. OE QUALITY ASSURES CABLE CRIMPS HOLD AS ORIGINALS. PACKAGED AS A PAIR WITH A COLOR LOGO HEADER CARD. 67-69 CAMARO, 67-69 FIREBIRD.

GM PART #: 7639095

W-144 67-69 F-Body Conv. Top Torsion Cables, Pair

CONVERTIBLE HEADER BOW STOP BUMPERS

CORRECT REPRODUCTION, HIGH DENSITY MATERIAL AND COLOR AS ORIGINAL.

PACKAGED AS PAIR WITH A COLOR LOGO HEADER CARD. 67-69 CAMARO, 67-69 FIREBIRD.

GM PART #: 7644550

W-744 Convertible Header Bow Stop Bumpers, Pair

USA CONVERTIBLE TOP BOOT CLIPA

HIGH QUALITY, USA MADE. TOP BOOT RETAINER AND CLIP ASSEMBLY SET OF 16.

PACKAGED WITH A COLOR LOGO HEADER CARD. 67-69 CAMARO, 66-67 CHEVELLE, 67-69 FIREBIRD, 66-67 TEMPEST/GTO. **PRO SHOP** '

W-310 USA Boot Clips, Each

W-310B..... USA Top Boot Clip Set (16 clips and retainers)



67-69 F-BODY CONVERTIBLE TOP FRAME MOUNTING KIT A

OUR NEW PROPRIETARY TOOLING, CORRECT HARDWARE FOR MOUNTING CONVERTIBLE TOP PIVOT BRACKET TO BODY, ADJUSTMENT ARMS TO PIVOT BRACKET AND TOP SPRINGS (FOR MANUAL TOP) OR POWER TOP CYLINDERS. PACKAGED KIT WITH A COLOR LOGO HEADER CARD. 67-69 CAMARO, 67-69 FIREBIRD.

GM PART #: N/A

R-226...... 67-69 F-Body Convertible Top Frame Mounting Kit

67-69 F-BODY CONVERTIBLE PIVOT BOLTS

CORRECT HEAVY CHROME PLATED BOLTS FOR MOUNTING CONVERTIBLE TOP FRAME TO PIVOT BRACKET AND EITHER POWER TOP CYLINDER OR MANUAL TOP SPRING ASSEMBLY TO TOP FRAME, PACKAGED WITH A COLOR LOGO HEADER CARD. 67-69 CAMARO, 67-69 FIREBIRD.

GM PART #: N/A

R-227 67-69 F-Body Convertible Top Frame Pivot Bolts, Pair R-227A..... 67-69 F-Body Convertible Top Frame Pivot Bolts, (6)





Series



Over 40 Years of Manufacturing Excellence



64-68 CONVERTIBLE TOP SWITCH HOUSING W/CLIPSA

DIE CAST TOP SWITCH HOUSING INCLUDES CORRECT SWITCH RETAINING CLIPS. FAITHFUL REPRODUCTION OF ORIGINAL. PACKAGED WITH A COLOR LOGO HEADER CARD. 67-68 CAMARO, 64-68 CHEVELLE, 68 FULLSIZE CHEVY, 65-68 CORVAIR, 67-68 FIREBIRD.

GM PART #: BRACKET 3921418, CLIPS 4154886

W-458 Switch Housing, With Clip Set



69-70 CONVERTIBLE TOP SWITCH HOUSING W/CLIPS

TECHNICALLY CORRECT, QUALITY REPRODUCTION. ALSO WORKS FOR DEFROSTER SWITCH. DIECAST WITH BLACK FACE. 69 CAMARO, 69-70 MALIBU. 69-70 FULLSIZE CHEVY DEFOGGER HOUSING.

GM PART #: 3937659

W-082..... Switch Housing, With Clip Set



64-68 CONVERTIBLE POWER TOP SWITCH

TECHNICALLY CORRECT. EXACT REPRODUCTION. BLACK COLOR. WIDE PADDLE ARM AS ORIGINAL. PACKAGED WITH A COLOR LOGO HEADER CARD. 67-68 CAMARO, 64-66 CHEVELLE, 64-68 CHEVELLE STATION WAGON TAIL GATE WINDOW, 65-68 CORVAIR, 67-68 FIREBIRD.

Officially Licensed GM Restoration Parts.

GM PART #: 3840095

Restoration Parts

W-080 64-68 Power Top Switch *PRO SHOP* ™



69-70 CONVERTIBLE POWER TOP SWITCHA

CORRECT, EXACT REPRODUCTION POWER TOP SWITCH WITH CORRECT CHROME PADDLE STYLE LEVER. PACKAGED WITH A COLOR LOGO HEADER CARD. 69 CAMARO, 69 CHEVELLE, 69-70 FULLSIZE WAGON WINDOW. Restoration Parts

Officially Licensed GM Restoration Parts.

GM PART #: 3937658 PRO SHOP

W-081.....69-70 Convertible Power Top Switch



64-68 POWER TOP SWITCH & HOUSING ASSEMBLY A

BLACK COLOR WIDE PADDLE ARM SWITCH, DIE CAST SWITCH HOUSING. COMPLETE ASSEMBLY INCLUDES TOP SWITCH RETAINING CLIPS. FULLY ASSEMBLED. PACKAGED WITH A COLOR LOGO HEADER CARD. 67-68 CAMARO, 64-66 CHEVELLE, 65-68 CORVAIR, 67-68 FIREBIRD.

Officially Licensed GM Restoration Parts.

GM PART#: BRACKET 3921418, CLIP 4154886, SWITCH 3840095

W-080A......64-68 Top Switch and Housing Assembly



69-70 POWER TOP SWITCH & HOUSING ASSEMBLY **A**

TECHNICALLY CORRECT, EXACT REPRODUCTIONS. CHROME WIDE PADDLE ARM SWITCH, DIE CAST SWITCH HOUSING WITH BLACK FACE. INCLUDES TOP SWITCH RETAINING CLIPS (4). FULLY ASSEMBLED. PACKAGED WITH A COLOR LOGO HEADER CARD. 69 CAMARO, 69 CHEVELLE, 69-70 FULLSIZE STATION WAGON WINDOW.

Officially Licensed GM Restoration Parts.

GM PART#: BRACKET 3937659, CLIP 4154886, SWITCH 3937658

W-081A......69-70 Top Switch and Housing Assembly

Over 40 Years of Manufacturing Excellence



30 AMP POWER TOP/POWER WINDOW CIRCUIT BREAKER

USA MADE OE QUALITY 30 AMP BREAKER REPLACES ORIGINAL FIREWALL MOUNTED POWER TOP/POWER WINDOW CIRCUIT BREAKER. INCLUDES CORRECT ATTACHED PLATED MOUNTING BRACKET, TWO CORRECT STYLE INTEGRAL WASHER NUTS TO ATTACH WIRING CONNECTORS. 30A STAMP AS ORIGINAL. FITS NUMEROUS OTHER APPLICATIONS.

PACKAGED WITH A COLOR LOGO HEADER CARD.

67-69 CAMARO, 67 CHEVY II, 64-71 CHEVELLE, 67-71 FULLSIZE CHEVY.

Officially Licensed GM Restoration Parts.

GM PART #: 4850166

W-559 30 Amp Circuit Breaker



Parts

Series

PRO SHOP



F-BODY CONVERTIBLE X-MEMBER FLOOR BRACE

STAMPED FROM OUR OWN TOOLING. HEAVY, ORIGINAL GAUGE STEEL UNLIKE OTHERS, ACCURATE, CRISP STAMPING, BLACK EDP. UNDERBODY STRUCTURAL SUPPORT TO STRENGTHEN CONVERTIBLE BODY PAN. PACKAGED IN HEAVY PLASTIC WITH A COLOR LOGO HEADER CARD. 67-69 CAMARO, 67-69 FIREBIRD.

GM PART #: 3903482

W-441..... 67-69 F-Body Convertible Support Pan



67-69 F-BODY CONVERTIBLE REAR TOP FRAME TO BODY SEALS 🗥

SEALS PREVENT WATER DRAINAGE INTO REAR OF BODY AND TRUNK AREA. COMMONLY OVER LOOKED DETAIL. MOLDED RUBBER WITH STAMPED STEEL SPINE AS ORIGINAL.

PACKAGED AS A PAIR WITH A COLOR LOGO HEADER CARD. 67-69 CAMARO, 67-69 FIREBIRD.

Officially Licensed GM Restoration Parts.

GM PART #: RH - 7645828, LH - 7645829

W-089 67-69 Convertible Frame To Body Seals, Pair



F-BODY CONVERTIBLE REAR INNER COVERS (KIDNEY PANELS)

CORRECT REPRODUCTION INNER ACCESS PANEL COVERS FOR CONVERTIBLES AS ORIGINAL. PROVIDES MOUNTING TAB TO CORRECTLY INSTALL REAR CONVERTIBLE SIDE WELL COVERS.

PACKAGED WITH A COLOR LOGO HEADER CARD. 67-69 CAMARO, 67-69 FIREBIRD.

GM PART #: RH - 7723262, LH - 7723263

R-245 67-69 Convertible Inner Covers, Pair R-245R..... 67-69 Convertible Inner Cover, RH R-245L..... 67-69 Convertible Inner Cover, LH





Over 40 Years of Manufacturing Excellence

Restoration



LOW FUEL WARNING

LOW FUEL MODULE INSTALLS AS ORIGINAL TO THE BACK OF THE CONSOLE GAUGE ASSEMBLY. MAY BE USED WITH OTHER VEHICLES. 1967 MODULE PROVIDES + BATTERY VOLTAGE TO AN INDICATOR LIGHT. 1968-69 MODULE PROVIDES A GROUND TO AN INDICATOR LIGHT. WITH INSTRUCTIONS FOR CAMARO. 5 YEAR WARRANTY.

Officially Licensed GM Restoration Parts.



LOW FUEL WARNING SENDER MODULE

GM PART #: 1596341

W-610 67 Low Fuel Module With Instructions

GM PART #: 1596409

W-615 68-69 Low Fuel Module With Instructions





67 OIL AND FUEL CONSOLE GAUGES

CORRECT BLACK FACE WITH ORIGINAL HEAVY SCREENED TEXT AND INDICATOR LINES REPRODUCES THE ORIGINAL FACTORY INSTALLED GAUGE APPEARANCE EXACTLY. MOUNTS AS ORIGINAL. PACKAGED IN A COLOR LOGO BOX. 67 CAMARO.

Officially Licensed GM Restoration Parts.

GM PART #: 6460905

W-354B 67 Oil Gauge W-354C 67 Oil Face Only **GM PART #: 6430797**

W-406 67 Fuel Gauge W-406A 67 Fuel Face Only



CAMARO CONSOLE GAUGE COVER WITH CHROME TRIM & MOUNT CLIP SET ...

SHOW QUALITY REPRODUCTION COVER WITH HOT STAMPED CHROME EDGING ON BOTH SIDE EDGES AND EACH SURROUNDING LENS OPENING AS ORIGINAL. CORRECT **EXTERIOR PERCENTAGE GLOSS BLACK FINISHOVER INJECTION** GREEN COLOR MOLDED BASE FOR CAMARO. CORRECT SIZE LENS MOUNTING TABS. (NOTE: NOVA/VENTURA Restoration Parts BEZEL IS IDENTICAL EXCEPT IT IS MOLDED FROM PRO SHOP ™ BLUE, NOT GREEN MATERIAL.) FINEST EXACT REPRODUCTION AVAILABLE. NONE BETTER. INCLUDES 6 CORRECT LENS MOUNTING CLIPS. PACKAGED IN A

COLOR LOGO BOX.

68-69 CAMARO

Officially Licensed GM Restoration Parts.

GM PART #: 6480875

W-253 68-69 Console Gauge Cover & Clip Set

Over 40 Years of Manufacturing Excellence









68-69 CAMARO CONSOLE GAUGES

BRUSHED SILVER FACES WITH CORRECT BOLD SCREENED TEXT AND INDICATOR LINES REPRODUCES THE ORIGINAL FACTORY INSTALLED GAUGE APPEARANCE EXACTLY (UNLIKE THE DISCONTINUED AC/DELCO REPLACEMENT GAUGES). FUEL AND TEMPERATURE GAUGE FEATURE INTERNAL RESISTOR. NON-ORIGINAL VOLT GAUGE. SOME LS CONVERSION WIRING HARNESSES ARE MADE FOR A VOLT METER NOT AN ORIGINAL AMP GUAGE. OUR VOLT GAUGE FACES MATCH ORIGINAL GAUGES FOR A FACTORY LOOK. TWO HOLES MUST BE DRILLED IN THE CONSOLE GAUGE MOUNTING PLATE TO INSTALL, TEMPLATE INCLUDED. EACH PACKAGED IN A COLOR LOGO BOX. MOUNTS EXACTLY AS ORIGINAL. WORKS WITH ORIGINAL ELECTRICAL HARDWARE AND ALL REPRODUCTION ELECTRICAL CONNECTOR KITS.

W-354	Oil Gauge Assembly, Silver Face	GM PART #: 6461461
W-581	Fuel Gauge, Correct Silver Face	GM PART #: 6431423
W-582	Temp Gauge, Correct Silver Face	GM PART #: 6489836
W-583	Amp Gauge, Correct Silver Face	GM PART #: 6473265
W-583A	Volt Gauge, Silver Face	

SMALL BLOCK OIL LINE FITTING ASSEMBLY 3/4" TALL

EXACT BRASS REPRODUCTION OF ORIGINAL WITH CORRECT LOGO STAMPINGS.INCLUDES TALL ENGINE BLOCK COUPLING FITTING, OIL LINE COMPRESSION BUSHING AND NUT. CAN BE USED FOR ALMOST ANY MECHANICAL OIL GAUGE, THE TALL FITTING RAISES THE ATTACHING POINT ABOVE INTAKE MANIFOLD FOR EASIER INSTALLATION. UNIVERSAL SMALL BLOCK APPLICATIONS. USE WITH W-320 OIL LINE.

PACKAGED WITH A COLOR LOGO HEADER CARD. 67-69 CAMARO. 68-76 NOVA. 67-68 CHEVELLE. 67-68 FULLSIZE CHEVY.

GM PART #: 3904227 ASSEMBLY

W-234 Small Block 3/4" Tall Oil Fitting, Sleeve, and Nut

BIG BLOCK SIDE OIL LINE FITTING ASSEMBLY

BRASS ENGINE BLOCK COUPLING FITTING, OIL LINE COMPRESSION BUSHING AND NUT. BIG BLOCK. UNIVERSAL APPLICATIONS. PACKAGED WITH A COLOR LOGO HEADER CARD.

67-69 CAMARO, 60-74 ALL.

GM PART #: 3904227 ASSEMBLY

W-321 Block Fitting, Sleeve, Nut







Classic Headquarters Over 40 Years of Manufacturing Excellence



68-74 CONSOLE GAUGE LENS

CRYSTAL CLEAR ACRYLIC, INJECTION MOLDED (NOT HAND CUT FROM SHEET) GAUGE LENS. TWO REQUIRED.

PACKAGED WITH A COLOR LOGO HEADER CARD. 68-69 CAMARO, 68-74 NOVA, 71-74 VENTURA, 74 GTO.

GM PART #: 6480882

W-188 Crystal Clear Lens, 2 Required, Each

CAMARO CONSOLE GAUGE BEZELS A

FAITHFUL INJECTION MOLDED REPRODUCTION WITH CORRECT TEXT AND GREEN COLOR TEXT. CORRECT APPEARANCE WHEN ILLUMINATED. PACKAGED WITH A COLOR LOGO HEADER CARD. 68-69 CAMARO

GM PART #: 6480881

W-211 Battery And Temp Bezel, Green

GM PART #: 6480884

W-210 Fuel And Oil Bezel, Green



68-69 CAMARO CONSOLE GAUGE BASE 🛦

ACCURATE INJECTION MOLDED CONSOLE GAUGE BASE IN CORRECT GREEN PLASTIC FOR CAMARO. PACKAGED WITH A COLOR LOGO HEADER CARD. 68-69 CAMARO

GM PART #: 6480876

W-170..... Camaro Console Gauge Base



W-660

68-69 CAMARO GAUGE MOUNTING PLATE SET 🗥

DIE STAMPED STEEL WITH CORRECT GREEN COATED FINISH. ACCURATE REPRODUCTION, PACKAGED WITH A COLOR LOGO HEADER CARD. 68-69 CAMARO

GM PART #: 6480878

W-106A Front Plate (Fuel and Oil)

GM PART #: 6480877

W-106B..... Rear Plate (Amp and Temp)

68-69 CAMARO CONSOLE GAUGE ASSEMBLY 🛕

ASSEMBLED WITH PRIDE IN THE USA. CONCOURS QUALITY. TECHNICALLY CORRECT IN EVERY DETAIL. ASSEMBLED POD INCLUDES ALL OUR INDIVIDUAL, SUPERIOR QUALITY, FAITHFUL REPRODUCTION COMPONENTS. FULLY ASSEMBLED IN THE USA AND TESTED BY OUR EXPERT STAFF IN-HOUSE. JUST HOOK UP WIRING HARNESS AND INSTALL IN CONSOLE. SUPERIOR REPRODUCTION IN APPEARANCE. INSTALLATION HARDWARE INCLUDED.

PACKAGED IN A COLOR LOGO BOX.

Officially Licensed GM Restoration Parts.

GM PART #: 6483354

W-660 Camaro Console Gauge Assembly

















W-152

W-153

W-166

W-135

CAMARO CONSOLE GAUGE FACE PLATES AND RIVETSA

REPLACE FADED ORIGINAL CONSOLE GAUGE FACE, INCORRECT SMALL TEXT DELCO REPLACEMENTS, OR FLAT FINISH GAUGE FACE FOUND ON SOME REPRODUCTION GAUGES WITH THESE CORRECT BRUSHED FINISH, SILVER FACE REPRODUCTIONS WITH ORIGINAL BOLD TEXT AND INDICATOR LINE APPEARANCE. PACKAGED WITH A COLOR LOGO HEADER CARD. 68-69 CAMARO. Restoration Parts

GM PART#: PART OF ASSEMBLY 6431022

W-152 68-69 Fuel Face Plate **GM PART#: PART OF ASSEMBLY 6488869**

W-166 68-69 Temp Face Plate **GM PART#: PART OF ASSEMBLY 6461641**

W-135 68-69 Oil Face Plate

GM PART#: PART OF ASSEMBLY 6473265

PRO SHOP W-153 68-69 Amp Face Plate 68-74 RIVETS, CORRECT, FÖR REPLACING SILVER GAUGE FACE PLATES (PACK OF 10). PACKAGED WITH A COLOR LOGO HEADER CARD.

W-134 68-74 Rivets, For Replacing Plate, (pack of 10)

CONSOLE GAUGE OIL LINE A

FAITHFUL REPRODUCTION BLACK NYLON OIL PRESSURE GAUGE LINE WITH CORRECT BRASS FITTINGS. FOR USE WITH ALL SMALL OR BIG BLOCK ENGINES. PACKAGED WITH A COLOR LOGO HEADER CARD. 67-69 CAMARO, 60-74 ALL. GM-PART #: 3921433

W-320 67-74 Oil Gauge Line



CONSOLE GAUGE ELECTRICAL CONNECTOR KIT **A**

OUR HIGH QUALITY REPRODUCTION ELECTRICAL CONNECTOR KIT NOT ONLY FITS, IT INCLUDES THE GROUNDING WIRES WITH CORRECT TERMINAL LUGS, OIL PRESSURE NUT, A MOLDED RISER BLOCK AND INSTRUCTIONS. REPLACES ALL ORIGINAL PARTS.

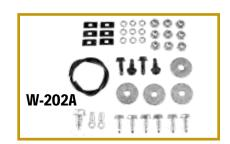
W-202 67-74 Electrical Connector Kit With Oil Nut



CONSOLE GAUGE HARDWARE KIT A

HARDWARE KIT WITH ALL SMALL PARTS TO ASSEMBLE & INSTALL CONSOLE GAUGES, CONSOLE LENS & BEZELS AND TO MOUNT THE ASSEMBLY.

W-202A..... 68-74 Console Gauge Assembly Hardware Kit





Classic Headquarters Over 40 Years of Manufacturing Excellence











W-100

68-74 NOVA (X-BODY) CONSOLE GAUGES▲

BLACK FACES WITH CORRECT LIGHT GREEN BOLD SCREENED TEXT AND INDICATOR LINES REPRODUCES THE ORIGINAL FACTORY INSTALLED GAUGE APPEARANCE EXACTLY (UNLIKE THE DISCONTINUED AC/DELCO REPLACEMENT GAUGES). EACH PACKAGED IN A COLOR LOGO BOX WITH AN INTERNAL RESISTOR. MOUNTS EXACTLY AS ORIGINAL. WORKS WITH ORIGINAL ELECTRICAL HARDWARE AND ALL REPRODUCTION ELECTRICAL CONNECTOR KITS. NON-ORIGINAL VOLT GAUGE. SOME LS CONVERSION WIRING HARNESSES ARE MADE FOR A VOLT METER NOT AN ORIGINAL AMP GUAGE. OUR VOLT GAUGE FACES MATCH ORIGINAL GAUGES FOR A FACTORY LOOK. TWO HOLES MUST BE DRILLED IN THE CONSOLE GAUGE MOUNTING PLATE TO INSTALL, TEMPLATE INCLUDED. Restoration Parts Officially Licensed GM Restoration Parts.

W-097 Oil Gauge Assembly, Black Face GM PART #: 6461214 W-098 Fuel Gauge, Correct Black Face GM PART #: 6430929, 6431582

PRO SHOP

W-099 Temp Gauge, Correct Black Face GM PART #: 6488825, 6489835 W-100 Amp Gauge, Correct Black Face GM PART #: 6473154, 6473840

W-100AVolt Gauge Correct, Black Face

NOVA (X-BODY)CONSOLE GAUGE COVER WITH CHROME TRIM & CLIP SET

SHOW QUALITY REPRODUCTION COVER WITH HOT STAMPED CHROME EDGING ON BOTH SIDE EDGES AND EACH SURROUNDING LENS OPENING AS ORIGINAL. CORRECT EXTERIOR PERCENTAGE GLOSS BLACK FINISH OVER SOLID COLOR BLUE INJECTION MOLDED BASE AS ORIGINAL FOR NOVA. CORRECT SIZE LENS MOUNTING TABS. (NOTE: CAMARO BEZEL IS IDENTICAL EXCEPT IT IS MOLDED FROM GREEN, NOT BLUE MATERIAL.) FINEST EXACT REPRODUCTION AVAILABLE. NONE BETTER. INCLUDES 6 CORRECT LENS MOUNTING CLIPS.

PACKAGED IN A COLOR LOGO BOX. 68-74 NOVA, 71-74 VENTURA, 74 GTO.

Officially Licensed GM Restoration Parts. GM PART #: 6481920

Restoration Parts PRO SHOP



W-026 68-74 Nova Console Gauge Cover & Clip Set

68-74 NOVA (X-BODY) CONSOLE GAUGE MOUNTING CLIP SET (4)

ACCURATE REPRODUCTION BRACKET MOUNTS CONSOLE GAUGE CLUSTER TO CONSOLE. ALSO USED TO MOUNT STANDARD FORWARD PLATE (USING NUTS, NOT INCLUDED). PLATED FINISH AS ORIGINAL.

PACKAGED WITH A COLOR LOGO HEADER CARD. 68-74 NOVA, 71-74 VENTURA, 74 GTO, 73-74 BUICK APOLLO, 73-74 OLDSMOBILE OMEGA.

GM PART #: 3925443

W-739 68-74 X-Body Console Gauge Mounting Clip Set With Screws



Over 40 Years of Manufacturing Excellence



68-74 CONSOLE GAUGE LENS▲

CRYSTAL CLEAR ACRYLIC, INJECTION MOLDED (NOT HAND CUT FROM SHEET) GAUGE LENS. TWO REQUIRED. PACKAGED WITH A COLOR LOGO HEADER CARD. 68-69 CAMARO, 68-74 NOVA, 71-74 VENTURA, 74 GTO.

GM PART #: 6480882

W-188 Crystal Clear Lens, 2 Required, Each

NOVA (X-BODY) CONSOLE GAUGE BEZELS

FAITHFUL INJECTION MOLDED REPRODUCTION IN BLUE WITH CORRECT WHITE COLOR TEXT. CORRECT APPEARANCE WHEN ILLUMINATED. PACKAGED WITH A COLOR LOGO HEADER CARD. 68-70 NOVA, 71-74 VENTURA, 74 GTO

GM PART #: 6480881

W-663 Battery And Temp Bezel

GM PART #: 6480884

W-664 Fuel And Oil Bezel



68-74 NOVA BLUE CONSOLE GAUGE BASE▲

ACCURATE INJECTION MOLDED CONSOLE GAUGE BASE IN CORRECT BLUE PLASTIC FOR NOVA.

PACKAGED WITH A COLOR LOGO HEADER CARD. 68-74 NOVA, 71-74 VENTURA, 74 GTO. GM PART #: 6480876

W-662 68-74 Nova Blue Console Gauge Base



68-74 NOVA GAUGE MOUNTING PLATE SET A

DIE STAMPED STEEL WITH CORRECT BLUE COATED FINISH. ACCURATE REPRODUCTION. PACKAGED WITH A COLOR LOGO HEADER CARD. 68-74 NOVA, 71-74 VENTURA, 74 GTO

GM PART #: 6480878

W-106C..... Front Plate (Fuel and Oil), Blue

GM PART #: 6480877

W-106D..... Rear Plate (Amp and Temp), Blue

W-106C W-106D

68-74 NOVA CONSOLE GAUGE ASSEMBLY A

ASSEMBLED WITH PRIDE IN THE USA. CONCOURS QUALITY. TECHNICALLY CORRECT IN EVERY DETAIL. ASSEMBLED POD INCLUDES ALL OUR INDIVIDUAL, SUPERIOR QUALITY, FAITHFUL REPRODUCTION COMPONENTS. FULLY ASSEMBLED IN THE USA AND TESTED BY OUR EXPERT STAFF IN-HOUSE. JUST HOOK UP WIRING HARNESS AND INSTALL IN CONSOLE. SUPERIOR REPRODUCTION IN APPEARANCE. INSTALLATION HARDWARE INCLUDED. PACKAGED IN A COLOR LOGO BOX.

Officially Licensed GM Restoration Parts.

GM PART #: 6483354

W-661 Console Gauge Assembly







68-72 NOVA CONSOLE HOUSING▲

NEW PROPRIETARY TOOLING. SUPERIOR REPRODUCTION OF ORIGINAL FLOOR CONSOLE FROM CORRECT MATERIAL (NOT THERMOPLASTIC AS OTHERS) WITH CORRECT STAMPED STEEL BRACING AS OE. PACKAGED IN BUBBLE WRAP IN A HEAVY LOGO BOX. 68-72 NOVA, 71-72 VENTURA Officially Licensed GM Restoration Parts.

GM PART #: 3921893

W-481..... 68-72 Nova Console Housing





68-74 NOVA CONSOLE FORWARD PLATE

DIE STAMPED MATTE BLACK FORWARD PLATE, WITH ATTACHED MOUNTING STUDS WITH MOUNTING HARDWARE. (PLATE HAS NO EMBLEM HOLES) PACKAGED IN A COLOR LOGO BOX TO MINIMIZE SHIPMENT DAMAGE. 68-74 NOVA, 71-74 VENTURA, 74 GTO.

GM PART #: 3947624

W-620B..... 68-74 Nova Console Forward Plate, Black

68-74 NOVA CONSOLE FLOOR MOUNT BRACKET **A**

NEW PROPRIETARY TOOLING. ACCURATE REPRODUCTION IN STAMPED STEEL AS ORIGINAL.

PACKAGED WITH A COLOR LOGO HEADER CARD.

68-74 NOVA, 71-74 VENTURA, 74 GTO. GM PART #: 3921894

W-481A 68-74 Nova Console Floor Mounting Bracket





68-74 NOVA CONSOLE FLOOR SHIFT HUMP A

NEW PROPRIETARY TOOLING. ACCURATE REPRODUCTION OF ORIGINAL. FOR FLOOR SHIFT CONVERSIONS. INCLUDES REINFORCEMENT RING. PACKAGED WITH A COLOR LOGO HEADER CARD. 68-74 NOVA, 71-74 VENTURA, 74 GTO.

GM PART #: N/A

W-481B..... 68-74 Nova Console Floor Shift Hump

67-74 FLOOR SHIFTER REINFORCEMENT RING

HEAVY STAMPED STEEL RING REINFORCES FLOOR FOR MOUNTING AUTOMATIC SHIFTER OR 3&4 SPEED SHIFT BOOT RETAINER (THESE RINGS ARE **NOT** INSTALLED ON ANY MANUFACTURERS REPRODUCTION FLOOR PAN). RING WELDS TO BOTTOM SIDE OF FLOOR.

PACKAGED WITH A COLOR LOGO HEADER CARD.

67 CAMARO WITH FLOOR SHIFT, 67-68 CAMARO 4 SPEED, 68-74 NOVA WITH FLOOR SHIFT, 67-69 FIREBIRD WITH FLOOR SHIFT.

GM PART #: N/A

W-48267-74 Floor Shifter Reinforcement Ring



Over 40 Years of Manufacturing Excellence



68-72 NOVA ASSEMBLED CONSOLE KITS

COMPLETE, FULLY ASSEMBLED WITH PRIDE IN THE USA BY OUR EXPERT STAFF. CONSOLE KITS INCLUDE ALL OUR INDIVIDUALLY AVAILABLE HIGH QUALITY REPRODUCTION COMPONENTS. EVERYTHING NEEDED: ONE PIECE CONSOLE SHELL WITH CORRECT TEXTURE AND STAMPED STEEL BRACING AS OE. UNLIKE SIMILARLY PRICED CHEAP BLOW FORM SOFT PLASTIC OTHERS. CONSOLE TO FLOOR MOUNTING BRACKET, FORWARD CONSOLE PLATE OR CONSOLE GAUGE ASSEMBLY,

PACKAGED BUBBLE SKINNED WRAP IN A HEAVY WALL LOGO BOX. $oldsymbol{A}oldsymbol{UTOMATIC}oldsymbol{KITS}oldsymbol{INCLUDE}:$ AUTO SHIFT PLATE ASSEMBLY, SLIDER, SLIDER RETAINERS, LAMP HOLDER, LENS BACKING PLATE, BLUE & WHITE SHIFT PATTERN LENS.

MANUAL KITS INCLUDE: MANUAL SHIFT PLATE ASSEMBLY, SLIDER PLATE AND RETAINERS.

PACKAGED IN BUBBLE WRAP IN A HEAVY LOGO BOX. 68-72 NOVA, 71-72 VENTURA





W-48PG Complete Assembled Console, Auto Power Glide

W-48WPG .. Complete Assembled Console, Auto Power Glide, With Gauges

W-48TH Complete Assembled Console, Auto TH-350/TH-400

W-48W7TH . Complete Assembled Console, Auto TH-350/TH-400, With Gauges

W-48MK Complete Assembled Console, Manual 4 Speed

W-48WMK . Complete Assembled Console, Manual 4 Speed, With Gauges

MANUAL SHIFT PLATE SLIDER A

HEAVY BLACK DIE CUT PLASTIC SLIDER PLATE PACKAGED WITH A COLOR LOGO HEADER CARD. 67 CAMARO, 68-69 NOVA. GM PART #: 3893872/3921896

W-374 Slider Plate, M/T

SHIFT PLATE SLIDER RETAINER ...

DIE STAMPED MILD STEEL. SILVER CAD PLATED. USE WITH AUTO OR MANUAL CONSOLE SHIFT PLATE. TWO REQUIRED. PACKAGED AS A PAIR WITH A COLOR LOGO HEADER CARD. 67 CAMARO, 68-74 NOVA. GM PART #: 3893872

W-340A Shift Plate Slider Retainers, Pair





68-69 CAMARO CONSOLE HOUSING

FAITHFUL REPRODUCTION 1968-1969 CAMARO CONSOLE INCLUDES CORRECT "FLOCKING" OF CONSOLE STORAGE AREA AS ORIGINAL. CORRECT ETCHED GRAIN PATTERN, ACCURATE CONTOURS AND SHAPE. HOUSING INCLUDES INJECTION MOLDED TOP SHELL AND BOTTOM BASE WITH HARDWARE. SAME CONSOLE USED FOR AUTOMATIC OR MANUAL TRANSMISSION. PACKAGED BUBBLE SKINNED IN A HEAVY WALL LOGO BOX. 68-69 CAMARO.



GM PART #: 3938640 UPPER, 3938644 LOWER

W-896 68-69 Camaro Console Housing, Top & Bottom



68-69 CAMARO CONSOLE KITS, UNASSEMBLED 1

COMPLETE 1968 AND 1969 CAMARO CONSOLE KITS INCLUDE ALL OUR INDIVIDUALLY AVAILABLE HIGH QUALITY REPRODUCTION COMPONENTS. EVERYTHING NEEDED: TWO PIECE CONSOLE SHELL WITH "FLOCKED" STORAGE COMPARTMENT, CONSOLE TO FLOOR MOUNTING BRACKET WITH NUTS, FORWARD CONSOLE PLATE AND EMBLEM, CONSOLE DOOR LID WITH FLOCKED UNDERSIDE, HINGE, DOOR LID ARM, AND SPRING, CONSOLE ASHTRAY LID, HINGE PINS AND SPRINGS, REAR ASH TRAY INSERT, CONSOLE AND ASH TRAY LID RUBBER BUMPERS, REAR LIGHT REFLECTOR, REAR LAMP LENS, CONSOLE SEAT BELT CLIP, SHIFT PLATE ASSEMBLY (AUTO OR MANUAL - BELOW) AND ALL NECESSARY HARDWARE. PACKAGED UNASSEMBLED IN TWO HEAVY WALL LOGO BOXES.

$oldsymbol{A}$ UTOMATIC KITS INCLUDE:

AUTO SHIFT PLATE ASSEMBLY WITH CENTER SHIFT PLATE, SEALS, LAMP MOUNTING AND LENS BACKING PLATES, BOTH SHIFT PATTERN LENS, (W-110A (2 SPEED POWERGLIDE) AND W-110B (TH-350/400) LENS).

MANUAL KITS INCLUDE:

MANUAL SHIFT PLATE ASSEMBLY WITH 4 SPEED SHIFT PATTERN, SLIDER PLATE AND RETAINER (68) OR SHIFT TUNNEL (69).

W-897A 68 Complete Console Assembly, Auto (includes two shift lenses)

W-898A 69 Complete Console Assembly, Auto (includes two shift lenses)

W-897M 68 Complete Console Assembly, Manual 4 Speed

W-898M 69 Complete Console Assembly, Manual 4 Speed





68-69 CAMARO ASSEMBLED CONSOLE KITS

COMPLETE, FULLY ASSEMBLED WITH PRIDE IN THE USA BY OUR EXPERT STAFF. 1968 AND 1969 CAMARO CONSOLE KITS INCLUDE ALL OUR INDIVIDUALLY AVAILABLE HIGH QUALITY REPRODUCTION COMPONENTS. EVERYTHING NEEDED: TWO PIECE CONSOLE SHELL WITH "FLOCKED" STORAGE COMPARTMENT, CONSOLE TO FLOOR MOUNTING BRACKET WITH NUTS, FORWARD CONSOLE PLATE AND EMBLEM, CONSOLE DOOR LID WITH FLOCKED UNDERSIDE, DOOR LID ARM, HINGE AND SPRING, CONSOLE ASHTRAY LID, HINGE PINS AND SPRINGS, REAR ASH TRAY INSERT, CONSOLE & ASH TRAY LID RUBBER BUMPERS, REAR LIGHT REFLECTOR, REAR LAMP LENS, CONSOLE SEAT BELT CLIP, SHIFT PLATE ASSEMBLY (AUTO OR MANUAL - BELOW) AND ALL NECESSARY MOUNTING HARDWARE.

PACKAGED BUBBLE SKINNED WRAP IN A HEAVY WALL LOGO BOX.

 $oldsymbol{A}$ $oldsymbol{UTOMATIC}$ $oldsymbol{KITS}$ $oldsymbol{INCLUDE}$: AUTO SHIFT PLATE ASSEMBLY WITH CENTER SHIFT PLATE, SEALS, LAMP MOUNTING AND LENS BACKING PLATES, SHIFT PATTERN LENS.

MANUAL KITS INCLUDE: MANUAL SHIFT PLATE ASSEMBLY WITH 4 SPEED SHIFT PATTERN, SLIDER PLATE AND RETAINER (68) OR SHIFT TUNNEL (69).

W-97PG 68 Complete Assembled Console Assembly, Auto Power Glide

W-97WPG .. 68 Complete Assembled Console Assembly, Auto Power Glide, With Gauges

W-97TH 68 Complete Assembled Console Assembly, Auto TH-350/TH-400

W-9W7TH .. 68 Complete Assembled Console Assembly, Auto TH-350/TH-400, With Gauges

W-97MK 68 Complete Assembled Console Assembly, Manual 4 Speed

W-97WMK .. 68 Complete Assembled Console Assembly, Manual 4 Speed, With Gauges

W-98PG 69 Complete Assembled Console Assembly, Auto Power Glide

W-98WPG .. 69 Complete Assembled Console Assembly, Auto Power Glide, With Gauges

W-98TH 69 Complete Assembled Console Assembly, Auto TH-350/TH-400

W-98WTH .. 69 Complete Assembled Console Assembly, Auto TH-350/TH-400, With Gauges

W-98MK ... 69 Complete Assembled Console Assembly, Manual 4 Speed

W-98WMK . 69 Complete Assembled Console Assembly, Manual 4 Speed, With Gauges



Over 40 Years of Manufacturing Excellence







67-74 CONSOLE 4 SPEED SHIFT PLATE▲

HIGHLY ACCURATE DIE CAST REPRODUCTION WITH SHOW QUALITY CHROME FINISH AND CORRECT BONDED MATTE BLACK INLAY AS ORIGINAL.

PACKAGED SLEEVED IN A COLOR LOGO BOX. 67 CAMARO, 68 CHEVY II, 69-74 NOVA, 67 FIREBIRD. **GM PART #: 3921895**

W-792 67-74 4 Speed Console Shift Plate

67-74 CONSOLE AUTOMATIC SHIFT PLATE

DIE-CAST TWO PIECE CONSOLE AUTOMATIC SHIFT PLATE WITH SHOW QUALITY HEAVY CHROME PLATING WITH BONDED MATTE BLACK NSERT. NOW WITH THREAD TAPPED HOLES #8-32 FOR EASE OF ASSEMBLY. PACKAGED IN A COLOR LOGO BOX. 67 CAMARO, 68 CHEVY II, 69-74 NOVA, 71-74 VENTURA, 74 GTO. GM PART #: RH - 3925418, LH - 3925417

W-841 67-74 Automatic Shift Plate, (2 pcs)

67-69 CONSOLE MOUNTING BRACKET 🗥

ACCURATE STAMPING. EPOXY BLACK COATED. INCLUDES FLANGED MOUNTING NUTS. PACKAGED WITH A COLOR LOGO HEADER CARD. 67 CAMARO, 67-69 FIREBIRD.

GM PART #: 3893889 NUT 1361640

W-364 67-69 Mounting Bracket With Nuts

67-69 REAR CONSOLE LAMP LENS

CORRECT OPACITY AND COLOR LENS WITH BLACK MADRID GRAINED TRIM. PACKAGED WITH A COLOR LOGO HEADER CARD. 67 CAMARO, 67-69 FIREBIRD. GM PART #: 3893869

W-131 67-69 Rear Console Lens

67-69 CONSOLE ASH TRAY

ACCURATE REPRODUCTION CONSOLE ASH TRAY RECEIVER NICELY SILVER CAD PLATED AS ORIGINAL. PACKAGED WITH A COLOR LOGO HEADER CARD. 67 CAMARO, 67-69 FIREBIRD.

GM PART #: 3893868

W-235 67-69 Console Ash Tray

67-69 MANUAL SHIFT PLATE SLIDER 🛦

HEAVY BLACK DIE CUT PLASTIC SLIDER PLATE PACKAGED WITH A COLOR LOGO HEADER CARD. 67 CAMARO. 68-69 NOVA.GM PART #: 3893872/3921896

W-374 67-69 Manual Shift Plate Slider


67-74 SHIFT PLATE SLIDER RETAINER 🗘

DIE STAMPED MILD STEEL. SILVER CAD PLATED. USE WITH AUTO OR MANUAL CONSOLE SHIFT PLATE. TWO REQUIRED. PACKAGED AS A PAIR WITH A COLOR LOGO HEADER CARD. 67 CAMARO, 68-74 NOVA. GM PART #: 3893872

W-340A 67-74 Shift Plate Slider Retainers, Pair







SHIFT PLATE INDICATOR LENS (GREEN)

ACCURATE REPRODUCTION WITH CORRECT SIZE AND SHADE OF GREEN PRINT. PACKAGED WITH A COLOR LOGO HEADER CARD. 67 CAMARO, 68-69 CHEVY II, 67 FIREBIRD.

GM PART #: 3893874

W-109 Indicator Lens, Powerglide

67 CAMARO, 68 NOVA, 67 FIREBIRD.

GM PART #: 3919154

W-127 Indicator Lens, Turbo 350/400

SHIFT PLATE INDICATOR LENS (BLUE & WHITE)

INJECTION MOLDED CRYSTAL CLEAR ACRYLIC WITH CORRECT TWO COLOR TEXT AND LENS DESIGN FOR **NOVA** AND **PONTIAC**. PACKAGED WITH A COLOR LOGO HEADER CARD.

71-72 NOVA, 71-72 VENTURA.

GM PART #: 3893874

W-811 71-72 Indicator Lens, Powerglide

71-74 NOVA, 71-74 VENTURA, 74 GTO.

GM PART #: 3986833

W-812 71-72 Indicator Lens, Turbo 350/400



67-74 CONSOLE SHIFT PLATE LAMP & LENS PLATESA

ACCURATELY DIE STAMPED STEEL. BRIGHT PLATED LAMP HOLDER, BACKING PLATE PAINTED BLACK. PACKAGED WITH A COLOR LOGO HEADER CARD. 67 CAMARO, 68-74 NOVA, 71-74 VENTURA, 74 GTO. GM PART #: 3893876

W-627 67-74 Console Shift Plate Lamp Holder

GM PART #: 3893875

W-626 67-74 Shift Plate Lens Backing Plate

67-70 GM NEUTRAL SAFETY AND BACKUP LIGHT SWITCH A

ACCURATE REPRODUCTION INCLUDING CORRECT GAUGE AND COLOR WIRING, AND CONNECTOR WITH CLIP AS ORIGINAL. **SWITCH FITS THE TYPE OF SHIFTER NOT THE TRANSMISSION INSTALLED**. PACKAGED WITH A COLOR LOGO HEADER CARD.

USE WITH POWERGLIDE (OR RETRO-FIT TH-350) AUTOMATIC SHIFTER ASSEMBLY. 67 CAMARO, 68-70 NOVA, 67 FIREBIRD.

GM PART #: 3900503

W-373 67-70 GM Powerglide Switch

USE WITH ORIGINAL TH-400 SHIFTER ASSEMBLY. 67 CAMARO, 68 NOVA, 67 FIREBIRD.

GM PART #: 3909591

W-373A..... 67-68 GM TH-400 Switch









68-69 CONSOLE DOOR LID WITH FLOCKING 🛕

EXACT FIT WITH CORRECT GRAIN FINISH. UNDERSIDE IS FLOCKED AS ORIGINAL.

PACKAGED IN A COLOR LOGO BOX.

68-69 CAMARO.

GM PART #: 3919069

W-817..... 68-69 Console Door Lid, With Flocking




68-69 CAMARO CONSOLE DOOR LID ARM

PACKAGED WITH A COLOR LOGO HEADER CARD. 68-69 CAMARO.

GM PART #: 3919072

W-819 68-69 Camaro Console Door Lid Arm



68-69 CAMARO CONSOLE DOOR LID HINGE A

ACCURATE REPRODUCTION FITS PERFECTLY, UNLIKE SOME OTHERS. BLACK FINISH AS ORIGINAL. PACKAGED WITH A COLOR LOGO HEADER CARD. 68-69 CAMARO.

GM PART #: 3919071

W-459 68-69 Camaro Console Door Lid Hinge



68-69 CAMARO CONSOLE SEAT BELT CLIP A

NICE PLATED REPRODUCTION. ALSO ANCHORS THE SPRING FOR THE CONSOLE DOOR LID. USED ON ALL 68-69 CAMARO CONSOLES. PACKAGED WITH A COLOR LOGO HEADER CARD.

GM PART #: 3919198

W-803 68-69 Camaro Console Seat Belt Clip



68-69 CAMARO CONSOLE DOOR LID SPRING

PERFECT REPRODUCTION. SPRING ATTACHES TO CONSOLE SEAT BELT CLIP AND DOOR LID ARM. PACKAGED WITH A COLOR LOGO HEADER CARD. 68-69 CAMARO.

GM PART #: 3919073

W-123 68-69 Camaro Console Door Lid Spring



68-69 CONSOLE MOUNTING BRACKET 🗘

EPOXY BLACK PAINTED WITH FLANGED MOUNTING NUTS INCLUDED. PACKAGED WITH A COLOR LOGO HEADER CARD. 68-69 CAMARO.

GM PART #: 3919163

W-365 68-69 Mounting Bracket, With Nuts



68-72 CONSOLE ASH TRAY A

SILVER CAD PLATED AS ORIGINAL. PACKAGED WITH A COLOR LOGO HEADER CARD. 68-72 CAMARO. GM PART #: 3919076

W-155 68-72 Camaro Console Ash Receiver

Over 40 Years of Manufacturing Excellence Land Land Company of Manufacturing Excellence Land Land Company of Manufacturing Excellence Land Company of Manufactur



68-69 CAMARO CONSOLE REAR ASHTRAY LIDA

PERFECT REPRODUCTION WITH CORRECT GRAIN FINISH, FINISHED IN BLACK. EXACT DUPLICATE OF ORIGINAL.

PACKAGED IN A COLOR LOGO BOX. 68-69 CAMARO.

GM PART #: 3929928

W-804 68-69 Camaro Rear Console Ashtray Lid



68-72 CONSOLE ASH LID PIVOT & SPRING▲

GM PART #: (68-72) 3919075 NUT 3126659

W-514 Ash Lid Pivots With Retainers (4 Pieces)

GM PART #: 3929942

W-514A 68-72 Camaro Ash Tray Lid Springs, Pair



68-69 CAMARO REAR CONSOLE LAMP LENSA

UNLIKE OTHERS, THIS ONE FITS ALL ORIGINAL AND REPRODUCTION 68-69 CAMARO CONSOLES.

PACKAGED WITH A COLOR LOGO HEADER CARD. 68-69 CAMARO.

GM PART #: 3919077

W-119 68-69 Camaro Console Lens, Rear



68-69 CAMARO CONSOLE REAR LAMP REFLECTOR

REAR CONSOLE LAMP LENS REFLECTOR PLATE. DIE STAMPED. PACKAGED WITH A COLOR LOGO HEADER CARD. 68-69 CAMARO.

GM PART #: 3919199

W-818 68-69 Camaro Rear Console Lens Reflector

68-69 CAMARO CONSOLE FORWARD PLATEA

EXCLUSIVE. MATCHES ALL OTHER WOODGRAIN PARTS. BONDED WOODGRAIN OVER STAMPED STEEL PLATE. THREADED MOUNTING STUDS WITH MOUNTING HARDWARE AND COLOR LOGO BOXED TO MINIMIZE SHIPMENT DAMAGE. 68 CAMARO.

GM PART #: 3925442

W-619 68 Forward Console Plate, Walnut Woodgrain

69 CAMARO.

GM PART #: 3949586

W-620 69 Forward Console Plate, Rosewood Woodgrain



68-69 CAMARO FORWARD CONSOLE PLATE EMBLEMA

FAITHFUL DIECAST REPRODUCTION WITH SHARPLY DEFINED CASTING LINES AS ORIGINAL. ONLY CORRECT PART ON THE MARKET. INCLUDES PAL TYPE NUTS.

PACKAGED WITH A COLOR LOGO HEADER CARD.

Officially Licensed GM Restoration Parts.

68-69 CAMARO. **GM PART #: 3916614**

W-735 68-69 Camaro Forward Console Plate Emblem







Over 40 Years of Manufacturing Excellence



68-69 CONSOLE AUTOMATIC SHIFT PLATES

OE QUALITY REPRODUCTION WITH AN INTEGRAL PLATED STEELMATTE PLATE WITH BONDED HEAVY TEXTURED WALNUT OR ROSEWOOD WOODGRAIN AS ORIGINAL. HEAVY SHOW CHROME DIE CAST BASE, ACCURATE FIT WITH CONSOLE HOUSING. PACKAGED IN A COLOR LOGO BOX WITH RETAINING NUTS INCLUDED.

Officially Licensed GM Restoration Parts.

GM PART #: 3921805

W-345A 68 Camaro With Walnut Woodgrain

GM PART #: 3949591

W-345B 69 Camaro With Rosewood Woodgrain



68-69 AUTO CONSOLE CENTER SHIFT PLATE 🗥

CHROME DIE CAST WITH CORRECT BLACK SURROUND. MOUNTING HARDWARE FOR SHIFTER SEAL INSTALLATION INCLUDED. PACKAGED WITH A COLOR LOGO HEADER CARD.

GM PART #: 3921804

W-343 68-69 Camaro Console Center Shift Plate



68-72 AUTO SHIFT PLATE RUBBER SEAL SET 🗥

QUALITYMOLDEDNEOPRENE SEALWITH STEELINSERT SPINE. SET OF FOUR. PACKAGED WITH A COLOR LOGO HEADER CARD. 68-72 CAMARO. GM PART #: 3975880

W-198 68-72 Auto Shift Plate Seal Set



68-69 A/T SHIFT PATTERN INDICATOR LENS 🗘

ACCURATE REPRODUCTION ACRYLIC LENS WITH CORRECT SIZE AND SHADE GREEN PRINT. PACKAGED WITH A COLOR LOGO HEADER CARD. 68-69 CAMARO. GM PART #: 3919160

W-110A 68-69 Powerglide Shift Indicator Lens GM PART #: 3919161

W-110B 68-69 Turbo-Hydro Shift Indicator Lens



68-69 AUTO SHIFT LENS BACKING PLATE 🗥

REPRODUCTION DIE STAMPED MILD STEEL PLATE FITS BEHIND SHIFT PATTERN INDICATOR LENS. CORRECT BLACK FINISH. PACKAGED WITH A COLOR LOGO HEADER CARD. 68-69 CAMARO. GM PART #: 3921803

W-342 68-69 Shift Indicator Lens Backing Plate



68-69 AUTO SHIFT LAMP MOUNTING PLATE▲

BULB HOUSING FOR SHIFT PATTERN ILLUMINATION. CORRECT SILVER CAD PLATING. PACKAGED WITH A COLOR LOGO HEADER CARD. 68-69 CAMARO. GM PART #: 3919162

W-344 68-69 Shift Indicator Lamp Mounting Plate

Over 40 Years of Manufacturing Excellence



67-71 MANUAL SHIFTER BOOT, WITH CONSOLE, 2ND DESIGN▲

EXCELLENT QUALITY HEAVY RUBBER REPRODUCTION. FOR ALL 4 SPEED WITH CONSOLE OPTION. THE 2ND DESIGN WAS INTRODUCED IN 1969. PRIMARILY FOR NOVA AND WAS USED AS THE GM SERVICE REPLACEMENT FOR THE 67-68 CAMARO EVER SINCE. PACKAGED WITH A COLOR LOGO HEADER CARD. 68-71 NOVA, 67-68 CAMARO, 67 FIREBIRD

GM PART #: 3974526

R-241 67-71 Manual Shifter Boot, With Console, 2nd Design





67-68 CAMARO 3 & 4 SPEED SHIFT BOOT WITH CONSOLE, OE ...

FIRST TIME AVAILABLE. NEW REPRODUCTION OF THE ORIGINAL GM FACTORY INSTALLED MANUAL SHIFTER BOOT FOR WITH CONSOLE APPLICATIONS. THIS IS THE STYLE INSTALLED ON THE ASSEMBLY LINE, NOT THE SERVICE REPLACEMENT BOOT (NOVA). OE QUALITY, NEW TOOLING, HEAVY MOLDED RUBBER REPRODUCTION FOR 67-68 3 & 4 SPEED WITH CONSOLE OPTION. PACKAGED WITH A COLOR LOGO HEADER CARD.

GM PART #: 3893873

R-242 67-68 Camaro 3 & 4 Speed Shifter Boot With Console, OE Design



67-71 MANUAL SHIFT BOOT RETAINER, WITH CONSOLE 🗥

HEAVY GAUGE STAMPED STEEL SHIFTER BOOT RETAINER, ACCURATE PLATED REPRODUCTION. PACKAGED WITH A COLOR LOGO HEADER CARD. 67-68 CAMARO, 68-71 NOVA, 67 FIREBIRD

GM PART #: 3893877

W-256 67-71 Manual Shift Boot Retainer, With Console



67-71 MANUAL SHIFT BOOT, WITHOUT CONSOLE

OE QUALITY TEXTURED HEAVY RUBBER REPRODUCTION AS ORIGINAL, FOR ALL 4 SPEED WITHOUT CONSOLE CARS. SHOW QUALITY PACKAGED WITH A COLOR LOGO HEADER CARD. 67-68 CAMARO. 68-71 NOVA.

GM PART #: 3893853

R-240 67-71 GM 4 Speed Shifter Boot, Show Quality



3 OR 4 SPEED M/T FLOOR SHIFT PLATE ASSEMBLY (WITHOUT CONSOLE)

SHOW QUALITY, CHROME DIE CAST SHIFT PLATE WITH BONDED BLACK MATTE FINISH. INCLUDES DIE FORMED, BLACK FINISH FLOOR MOUNTING BRACKET THAT ALSO FUNCTIONS TO SECURE THE (WITHOUT CONSOLE) SHIFTER BOOT TO THE BODY FLOOR. EXACT REPRODUCTIONS. TWO PIECE SET WITH THREE BLACK FINISH PLATE ASSEMBLY SCREWS INCLUDED.

PACKAGED IN A COLOR LOGO BOX. 67-68 CAMARO 3 & 4SP MANUAL TRANS WITHOUT THE CONSOLE OPTION. 69 CAMARO 3 SPEED MANUAL WITHOUT CONSOLE

GM PART #: PLATE 3893855 BRACKET 3893854

W-635 Manual Shift Plate Assembly, Without Console W-635A..... 67-69 3 & 4 Speed Shift Plate, With Screws

W-635B 67-69 3 & 4 Speed Shift Plate Retainer, Only





Over 40 Years of Manufacturing Excellence





68-69 CONSOLE MANUAL SHIFT PLATES

SHOW QUALITY REPRODUCTION. HEAVY SHOW CHROME DIE CAST BASE. INCLUDES CORRECT BONDED WOODGRAIN FINISH (68 WALNUT - 69 ROSEWOOD) INSERT ON A STEEL MATTE PLATE AND 4 SPEED PATTERN EMBLEM (3919122) INSTALLED. PACKAGED WITH RETAINING NUTS IN A COLOR LOGO BOX. 68-69 CAMARO.

Officially Licensed GM Restoration Parts.

GM PART #: 3921800

W-368..... 68 Shift Plate With 4-Speed Pattern Plate W-368A.... 68 Shift Plate Without 4-Speed Pattern Plate

GM PART #: 3921805

W-370 69 Shift Plate With 4-Speed Pattern Plate W-370E 69 Shift Plate Without 4-Speed Pattern Plate

68 MANUAL TRANS SLIDER PLATE & RETAINER

HEAVY BLACK PLASTIC SLIDER PLATE FITS BENEATH CONSOLE SHIFT PLATE AROUND SHIFTER HANDLE TO KEEP OBJECTS FROM FALLING INSIDE THE CONSOLE AREA. PACKAGED WITH A COLOR LOGO HEADER CARD. 68 CAMARO.

GM PART #: 3929984

W-375 68 Manual Transmision Plastic Slider

STAMPED SPRING STEEL WITH BLACK FINISH. PACKAGED WITH A COLOR LOGO HEADER CARD. 68 CAMARO.

GM PART #: 3919158

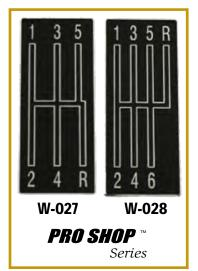
W-369 68 Manual Transmision Slider Retainer

68-69 4 SPEED CONSOLE SHIFT PLATE EMBLEM

CHROME DIE-CAST WITH QUALITY BONDED MATTE BLACK SURROUND. FAITHFULL REPRODUCTION. PACKAGED WITH A COLOR LOGO HEADER CARD. 68-69 CAMARO.

GM PART #: 3919122

W-371..... 68-69 4 Speed Shift Pattern Plate



W-371

CAMARO OE STYLE 5/6 SPEED MANUAL SHIFT PLATES A

UPDATED VERSION OF ORIGINAL SHIFT PATTERN FOR POPULAR TREMEC 5 SPEED OR 6 SPEED CONVERSIONS. CORRECT SIZE, FONT AND STYLE EMBLEM WITH CHROME SHIFT PATTERN OVER MATTE BLACK BACKGROUND. HEAVY DIE-CAST, CHROME PLATED WITHRAISED NUMERALS AND PATTERN, JUST LIKE ORIGINAL. INCLUDES FACTORY LOCATING PINS (CAN BE EASILY REMOVED FOR CUSTOM APPLICATIONS). SELF ADHESIVE BACKING FOR QUICK AND EASY INSTALLATION. (WILL WORK FOR RICHMOND 5-SPEED) ANY FLAT INSTALLATION SURFACE, 68-69 CAMARO, CUSTOM. PACKAGED WITH A COLOR LOGO HEADER CARD. GM PART #: N/A

W-027 Shift Pattern Emblem, With Adhesive Back, 5 Speed W-028 Shift Pattern Emblem, With Adhesive Back, 6 Speed

CALL TOLL FREE 800-441-3866

Over 40 Years of Manufacturing Excellence



69 CAMARO 4 SPEED SHIFTER TUNNEL

ACCURATE INJECTION MOLDED REPRODUCTION WITH ORIGINAL APPEARANCE BLACK FINISH.

PACKAGED WITH A COLOR LOGO HEADER CARD. 69 CAMARO.

GM PART #: 3949539

W-341 69 Camaro 4 Speed Shift Tunnel

69 CAMARO 4 SPEED SHIFTER BOOT▲

EXCELLENT QUALITY HEAVY RUBBER REPRODUCTION OF STILL AVAILABLE INSANELY EXPENSIVE ORIGINAL GM PART, FOR ALL 69 4 SPEED HURST SHIFTERS WITH OR WITHOUT CONSOLE OPTION. PACKAGED WITH A COLOR LOGO HEADER CARD. 69 CAMARO.

GM PART #: 9795407

W-300 69 Camaro 4 Speed Shifter Boot

69 CAMARO SHIFTER BOOT RETAINER PLATE WITH CONSOLE, BLACK

RETAINER PLATE FOR CAMAROS WITH CONSOLE. BLACK GLOSS FINISH AS ORIGINAL. PACKAGED WITH A COLOR LOGO HEADER CARD. 69 CAMARO. GM PART #: 9780054

W-156B..... 69 Camaro Retainer Plate, With Console, Black

69 CAMARO SHIFTER BOOT RETAINER PLATE WITHOUT CONSOLE, CHROME

RETAINER PLATE FOR CAMAROS WITHOUT CONSOLE. CHROME PLATED AS ORIGINAL. PACKAGED WITH A COLOR LOGO HEADER CARD. 69 CAMARO. GM PART #: 9780055

W-156A 69 Retainer Plate, Without Console, Chrome



68-69 CAMARO FLOOR CONSOLE/SHIFTER MOUNTING KITA

CORRECT RIVET NUTS WITH GENERIC BOLTS AND WASHERS FOR CONSOLE INSTALLATION. THESE NUTS CAN ALSO BE USED TO MOUNT AUTOMATIC FLOOR SHIFTERS. 6 PIECES

PACKAGED WITH A COLOR LOGO HEADER CARD.

68-69 CAMARO, MANY OTHER USES

GM PART #: N/A

W-519 68-69 Camaro Floor Console/Shifter Mounting Kit

68-69 CAMARO FLOOR CONSOLE HARDWARE KIT A

47 PIECE HARDWARE KIT TO FULLY ASSEMBLE A BARE CONSOLE HOUSING. SAME HARDWARE KIT USED FOR OUR USA FULLY ASSEMBLED CONSOLES.

PACKAGED WITH A COLOR LOGO HEADER CARD. 68-69 CAMARO GM PART #: N/A

W-491 68-69 Camaro Floor Console Hardware Kit







Over 40 Years of Manufacturing Excellence



70-72 CAMARO CONSOLE SHIFT PLATES

SHOW QUALITY FAITHFUL DIE-CAST REPRODUCTION. CORRECT INSET GRAIN PATTERN WITH BONDED MATTE BLACK INSERT. AVAILABLE WITH OR WITHOUT 4 SPEED SHIFT PATTERN AS ORIGINAL. PACKAGED IN A COLOR LOGO BOX. Officially Licensed GM Restoration Parts.

70-72 CAMARO.

GM PART #: 3975874

Restoration Parts

W-476 70-71 Console 4 Speed Shift Plate PRO SHOP

W-477 72 Console Shift Plate, All



70-72 CAMARO CONSOLE SHIFT TUNNEL🛦

FAITHFUL INJECTION MOLDED (NOT THERMO-FORMED AS OTHERS) REPRODUCTION WITH ORIGINAL APPEARANCE BLACK FINISH AS ORIGINAL. PACKAGED WITH A COLOR LOGO HEADER CARD. Officially Licensed GM Restoration Parts.

70-72 CAMARO.

GM PART #: 3973964

W-442 70-72 Console Shift Tunnel, All 3speed/4speed



70-81 F-BODY M/T SHIFTER BOOT & SEAL **RETAINER**

VERY HEAVY GAUGE STEEL STAMPING SHIFTER BOOT AND SEAL RETAINER. ACCURATE REPRODUCTION. PLATED. PACKAGED WITH A COLOR LOGO HEADER CARD.

Officially Licensed GM Restoration Parts.

70-81 CAMARO, 70-81 FIREBIRD.

GM PART #: 3973970

W-764 70-81 F-Body M/T Shifter Boot Retainer



W-761

70-81 MANUAL UPPER SHIFTER BOOT 🗘

EXCELLENT QUALITY RUBBER REPRODUCTION OF STILL AVAILABLE EXPENSIVE ORIGINAL GM PART, FOR ALL 70-81 FACTORY FLOOR SHIFTERS WITH OR WITHOUT CONSOLE OPTION. PACKAGED WITH A COLOR LOGO HEADER CARD. 70-81 CAMARO.

GM PART #: 3973966

W-761..... 70-81 Manual Upper Shifter Boot



70-81 F-BODY LOWER M/T SHIFTER SEAL, **MOLDED**

ACCURATE, VERY HEAVY WEIGHT ORIGINAL THICKNESS MOLDED RUBBER REPRODUCTION OF ORIGINAL LOWER SHIFTER SEAL. PACKAGED WITH A COLOR LOGO HEADER CARD. 70-81 CAMARO, 70-81 FIREBIRD.

GM PART #: 3990467

W-762 70-81 F-Body Lower M/T Shifter Seal, Molded

Over 40 Years of Manufacturing Excellence



"HURST" WHITE STYLE SHIFT KNOBS

HIGH QUALITY MATERIAL AND WORKMANSHIP. UNLIKE OTHERS, INCLUDES A THREADED METAL INSERT NUT TO ELIMINATE STRIPPED THREADS. FITS ANY 3/8" (HURST) OR 5/16" (MUNCIE) STYLE SHIFTER HANDLE. PACKAGED WITH A COLOR LOGO HEADER CARD.

GM PART #: N/A

W-183B..... White 4 Speed Ball, 5/16", Muncie W-183A..... White 4 Speed Ball, 3/8", Hurst



69 OE CHROME SHIFT KNOBS▲

EXCELLENT HEAVY WEIGHT REPRODUCTION FOR ALL CAMARO HIGH HORSEPOWER APPLICATIONS. CHROME BALLS FULL 9 OZ. WEIGHT WITH CORRECT RECESSED BOTTOM. HIGH QUALITY MATERIAL ELIMINATES STRIPPED THREADS ON LIGHTER WEIGHT VERSIONS. FITS ANY 3/8" (HURST) OR 5/16" (MUNCIE) STYLE SHIFTER. PROTECTIVELY BUBBLE-WRAPPED AND PACKAGED WITH A COLOR LOGO HEADER CARD. 69 CAMARO.

GM PART #: 3922525

W-113B Chrome 4 Speed Ball, 5/16", Muncie

67-68 CAMARO.

GM PART #: 3955766

W-113A Chrome 4 Speed Ball, 3/8", Hurst



67-71 OE TWO PIECE SHIFT KNOBS▲

EXCELLENT REPRODUCTIONS OF ORIGINAL TWO PIECE SHIFT BALL. USED ON ALL EXCEPT HIGH HORSEPOWER MODELS. HIGH QUALITY MATERIALS. BOTH THE HEAVY CHROME BASE RING AND UPPER BALL THREADED. FITS ANY 3/8" (HURST) OR 5/16"(MUNCIE) STYLE SHIFTER HANDLE. PACKAGED WITH A COLOR LOGO HEADER CARD. 67-70 CAMARO.

GM PART #: ASSEMBLY 3961437

W-157B Two Piece 4 Speed Black & Chrome, 5/16", Muncie 67-68 CAMARO, 68-71 NOVA, 68-71 CHEVELLE, 68-69 FULLSIZE CHEVY, 68-69 CORVAIR, 67 FIREBIRD.

GM PART #: ASSEMBLY 3921147

W-157A Two Piece 4 Speed Black & Chrome, 3/8", Hurst







Over 40 Years of Manufacturing Excellence











W-178B W-178C W-178E W-179B W-179E

67-68 CAMARO RS & SS HORN CAP ASSEMBLY A



CORRECT REPRODUCTIONS FOR STANDARD AND DELUXE STEERING WHEEL WITH RS OR SS OPTIONS. HIGH QUALITY CORRECT FINISH DIE-CAST WITH DEEPLY INLAID CRYSTAL CLEAR ACRYLIC EMBLEM INSERT. (MOUNTING RUBBER RING W-180 NOT INCLUDED). PACKAGED IN A COLOR LOGO BOX. Officially Licensed GM Restoration Parts.

W-178C67 SS-350 Horn Cap, Chrome Finish W-178E......67 RS Horn Cap, Chrome Finish W-179B68 SS Horn Cap, Brushed Chrome W-179E.................68 RS Horn Cap, Brushed Chrome

GM PART #: 3905585-SS GM PART #: 3905585-SS-350 GM PART #: 3905585-RS **GM PART #: 3935712-SS**

GM PART #: 3935712-RS







W-304









W-305







Restoration Parts PRO SHOP " Series

W-306

67-68 CAMARO HORN CAP EMBLEMS

REPRODUCTIONS OF ORIGINAL HORN CAP INSERTS IN HEAVY ACRYLIC.

PACKAGED WITH A COLOR LOGO HEADER CARD.

GM PART #: PART OF ASSEMBLIES (67) 3905585 (68) 3935712

Officially Licensed GM Restoration Parts.

W-304 67 Standard (service replacement) W-301 67 SS-350 Insert

W-305..... 68 SS Insert W-302 67 SS Insert W-306..... 68 RS Insert W-303 67 RS Insert

Over 40 Years of Manufacturing Excellence



67 CAMARO RS AND SS HORN CAPA

CORRECT FOR STANDARD AND DELUXE STEERING WHEEL, WITH RS OR SS OPTIONS. A HORN CAP EMBLEM AND MOUNTING RING COMPLETES THE ASSEMBLY.

PACKAGED WITH A COLOR LOGO HEADER CARD.

Officially Licensed GM Restoration Parts.

GM PART #: 3899095

67 CAMARO.

W-178 67 Camaro Polished Chrome Horn Cap





68 CAMARO RS AND SS HORN CAP A

CORRECT FOR STANDARD AND DELUXE STEERING WHEEL, WITH RS OR SS OPTIONS. A HORN CAP EMBLEM AND MOUNTING RING COMPLETES THE ASSEMBLY.

PACKAGED WITH A COLOR LOGO HEADER CARD.

Officially Licensed GM Restoration Parts.

GM PART #: 3928351

W-179 68 Camaro Brushed Chrome Horn Cap



PRO SHOP



HORN CAP MOUNTING RUBBER RING

CORRECT MOLDED MOUNTING RING TO MOUNT HORN CAP. PACKAGED WITH A COLOR LOGO HEADER CARD. 67-81 CAMARO, 64-77 CHEVELLE, 63-79 NOVA, 64-77 FULL SIZE CHEVY, 64-84 CHEVY TRUCK, 63-81 CORVETTE, 67-81 FIREBIRD.

GM PART #: 764427 3931568

W-180 Horn Cap Mounting Rubber Ring



69 STEERING WHEEL EMBLEMS

RS:BRUSHED CHROME DIECAST WITH BLACK INLAY. SS: POLISHED CHROME WITH WHITE INLAYS ON BLACK. HARDWARE INCLUDED. PACKAGED WITH A COLOR LOGO HEADER CARD.

Restoration Parts

Officially Licensed GM Restoration Parts.

GM PART #: (RS) 3939756 (SS) 3939758

69 CAMARO RS.

W-147 69 Camaro RS Shroud Emblem, With Hardware

69 CAMARO, 69 NOVA, 69 CHEVELLE, 69 FULL SIZE CHEVY.

W-148 69 SS Shroud Emblem, With Hardware





Over 40 Years of Manufacturing Excellence

arters inc.



WOOD/SPORT STEERING WHEEL MOUNTING KITS

ALL WITH WOOD OR SPORT WHEEL, CUSHION/COMFORT GRIP. HORN CAP MOUNTING & HORN CONTACT ASSEMBLY, HARDWARE, ACCURATE INJECTION MOLDED TURN SIGNAL CANCELING CAM, CORRECT HARDENED STEERING WHEEL MOUNTING SCREW SET, HORN CONTACT PIN, SPRING AND RETAINER.

67-68 CAMARO, 67-68 CHEVELLE, 67-68 ELCAMINO, 67-68 NOVA, 67-68 FULL SIZE CHEVY, 68 OLDMOBILE.

GM PART #: CAM 399294, HORN CONTACT 9751046, PIN ASSEMBLY 3916047, 474102, CONTACT SCREWS 159612, 3910764, WHEEL SCREWS 9428089

W-657 67-68 Wood Wheel Kit, All

69-70 CAMARO, 69-70 NOVA, 69-70 CHEVELLE, 69-70 EL CAMINO, 69-70 FULL SIZE CHEVY, 69-76 CORVETTE WITHOUT TILT & TELESCOPING, 69-77 OLDSMOBILE WITH N34 WHEEL, 76-78 BUICK WITH CUSTOM WHEEL. GM PART #: CAM 7804768, 7812210, 7812136, HORN CONTACT 9751046, PIN ASSEMBLY 3916047, 474102, CONTACT SCREWS 159612, 3910764, WHEEL SCREWS 9428089

W-658 69-78 Wood Wheel Kit, Without Tilt

69-70 CAMARO, 69-70 NOVA, 69-70 CHEVELLE, 69-70 EL CAMINO, 69-70 FULL SIZE CHEVY, 68-77 OLDSMOBILE WITH N34 WHEEL, 76-78 BUICK WITH CUSTOM WHEEL.

GM PART #: CAM 7805224, 78212211, 7812051, HORN CONTACT 9751046, PIN ASSEMBLY 3916047, 474102, CONTACT SCREWS 159612, 3910764, WHEEL SCREWS 9428089

W-659..... 69-78 Wood Wheel Kit, With Tilt



HORN CAP MOUNT & CONTACT ASSEMBLY A

CORRECT HORN CAP MOUNT TO ATTACH TO ALL WOOD WHEEL, COMFORT GRIP AND SIMILAR STYLE STEERING WHEELS TO HUB. CONTACT HAS LARGE CENTER HOLE CORRECT FOR 69-UP APPLICATION, WILL WORK JUST FINE FOR OLDER APPLICATIONS.

PACKAGED WITH A COLOR LOGO HEADER CARD.

67-70 CAMARO, 67-70 CHEVELLE, 67-70 EL CAMINO, 67-70 NOVA, 67-70 FULL SIZE CHEVY, 68-75 CORVETTE EXC. TILT & TEL, 68-77 OLDSMOBILE WITH N34 WHEEL.

76-78 BUICK WITH CUSTOM WHEEL.

GM PART #: 3901330, 3937897, 9751046

W-617 67-78 Horn Cap Mount & Contact Assembly Only



WOOD / SPORT STEERING WHEEL MOUNTING KIT

CORRECT MOUNTING KIT TO ATTACH ALL WOOD WHEEL, COMFORT GRIP AND SIMILAR STYLE STEERING WHEELS TO HUB. INCLUDES W-225 MOUNTING SCREWS

PACKAGED WITH A COLOR LOGO HEADER CARD.

67-81 CAMARO, 64-77 CHEVELLE, 63-79 NOVA, 64-77 FULL SIZE CHEVY, 64-84 CHEVY TRUCK, 63-81 CORVETTE, 67-81 FIREBIRD.

GM PART #: N/A

R-205...... Wood / Sport Steering Wheel Mounting Kit

Over 40 Years of Manufacturing Excellence



67-68 TURN SIGNAL CANCELING CAM WITH TILT ...

ACCURATE REPRODUCTION, INJECTION MOLDED PLASTIC. WILL WORK FOR NON-TILT.

PACKAGED WITH A COLOR LOGO HEADER CARD.

67-68 CAMARO, 67-68 CHEVELLE, 67-68 EL CAMINO, 67-68 NOVA, 67-68 FULL SIZE CHEVY, 67-68 FIREBIRD, PONTIAC 67-68 ALL, 68 OLDSMOBILE, 68 BUICK GM PART #: 399294

W-657-1..... 67-68 GM Turn Signal Canceling Cam With Tilt



ACCURATE REPRODUCTION, INJECTION MOLDED PLASTIC.

PACKAGED WITH A COLOR LOGO HEADER CARD.

69-2002 CAMARO, 67-77CHEVELLE, 78-81 MALIBU, 69-87 EL CAMINO, 70-88 MONTE CARLO, 69-79 NOVA, 69-84 FULL SIZE CHEVY, 73-94 CHEVY/GMC TRUCK, 73-94 BLAZER, 82-94 S-10 TRUCK / BLAZER, 69-2002 FIREBIRD, PONTIAC 69-95 ALL, 69-95 OLDSMOBILE ALL, 69-95 BUICK ALL

GM PART #: 7805224, 7812211, 7812051

W-658-1.... 69-02 GM Turn Signal Canceling Cam With Tilt

69-95 TURN SIGNAL CANCELING CAM WITHOUT TILT **A**

ACCURATE REPRODUCTION, INJECTION MOLDED PLASTIC. PACKAGED WITH A COLOR LOGO HEADER CARD.

69-2002 CAMARO, 69-76 CORVETTE WITHOUT TILT & TELESCOPING, 67-77 CHEVELLE, 78-81 MALIBU, 69-87 EL CAMINO, 70-88 MONTE CARLO, 69-79 NOVA, 69-84 FULL SIZE CHEVY, 73-94 CHEVY/GMC TRUCK, 73-94 BLAZER, 82-94 S-10 TRUCK / BLAZER, 69-2002 FIREBIRD, PONTIAC 69-95 ALL, 69-95 OLDSMOBILE ALL, 69-95 BUICK ALL

GM PART #: 7804768, 7812210, 7812136

W-659-1.... 69-95 GM Turn Signal Canceling Cam Without Tilt

HORN CONTACT SPRING SPRING AND PINA

CORRECT REPRODUCTION SPING, PIN AND RETAINER. ACCURATE FOR 69 AND UP. RETAINER MUST BE MODIFIED FOR PRE 69.

PACKAGED WITH A COLOR LOGO HEADER CARD.

67-89 CAMARO, 66-79 CHEVY II / NOVA, 64-77 CHEVELLE, 64-77 EL CAMINO, 67-82 CORVETTE, 67-78 FULL SIZE CHEVY, 70-88 MONTE CARLO,

68-87 CHEVY/GMC TRUCK & BLAZER, 69-81 OLDMOBILE ALL, 69-79 BUICK ALL, 69-81 PONTIAC ALL.

GM PART #: 3916047, 474102

W-629 GM Horn Pin, Spring, And Retainer, Only

66-72 ALL GM WOOD/SPORT WHEEL MOUNTING SCREW SET 1

CORRECT REPRODUCTIONS, NOT GENERIC, LOW STRENGTH REPLACEMENTS. CORRECT HARDENED MATERIAL, THREAD LENGTH AND HEAD DIAMETER.

PACKAGED WITH A COLOR LOGO HEADER CARD.

GM PART #: 9428089

66-72 GM

W-225 66-72 GM Wood / Sport Wheel Mounting Screw Set













<u>Classic Headquarters</u>

Over 40 Years of Manufacturing Excellence



67 F-BODY DELUXE INNER DOOR HANDLES A

HARD BRIGHT CHROME DIE CAST, FINEST SHOW QUALITY REPRODUCTIONS. EACH HANDLE INCLUDES CHROME BACKING PLATE. PACKAGED IN A COLOR LOGO BOX. 67 CAMARO, 67 FIREBIRD Officially Licensed GM Restoration Parts.

GM PART #: RH - 7712036, LH - 7712035

W-465 RH Handle, With Backing Plate W-466 LH Handle, With Backing Plate





65-67 DOOR OPENING MECHANISMS

EXCELLENT QUALITY PLATED REPRODUCTIONS. FOR USE WITH 67 CAMARO STANDARD INTERIORS ONLY. PACKAGED WITH A COLOR LOGO HEADER CARD. 67 CAMARO, 66-67 CHEVELLE, 65-67 FULLSIZE CHEVY BISCAYNE & BELAIR, 66-67 TEMPEST/GTO, 65-67 FULLSIZE PONTIAC, 66-67 SKYLARK, 65-67 FULLSIZE BUICK, 65-67 FULLSIZE OLDSMOBILE.

Officially Licensed GM Restoration Parts. GM PART #: RH - 4469683, LH - 4469684

Restoration Parts

PRO SHOP

Series

W-479..... Pair Only, Standard Interiors

EXCELLENT QUALITY PLATED REPRODUCTIONS. FOR USE WITH 67 F-BODY DELUXE INTERIORS ONLY. HANDLE RETAINING SCREWS INCLUDED. PACKAGED WITH A COLOR LOGO HEADER CARD. 67 CAMARO, 67 FIREBIRD. GM PART #: RH - 7660552, LH - 7660551

W-480 Pair only, 67 Deluxe Interiors, With Screws



65-67 STANDARD INNER DOOR HANDLE

ACCURATE CHROME DIE CAST REPRODUCTION OF ORIGINAL. OUR OWN TOOLING ENSURES PROPER SPLINE DEPTH AND ENGAGEMENT. CLIP INCLUDED. PACKAGED WITH A COLOR LOGO HEADER CARD. 67 CAMARO, 65-67 CHEVY II, 65-67 CHEVELLE, 65-67 CORVAIR, 65-67 FULLSIZE CHEVY. GM PART #: 4468414

W-618 65-67 Standard Inner Door Handle



68-69 STANDARD DOOR OPENING MECHANISMS

EXCELLENT QUALITY PLATED REPRODUCTIONS, WITH SILENCER GASKETS INSTALLED. FOR USE WITH 68-69 STANDARD INTERIORS. PACKAGED WITH A COLOR LOGO HEADER CARD. Restoration Parts 68-69 CAMARO, 68-69 CHEVELLE, 68-69 FIREBIRD.

Officially Licensed GM Restoration Parts.

PRO SHOP

GM PART #: RH - 7798534, LH - 7798535, SILENCER 8726361

W-901 68-69 Door Opening Mechanism With Silencer Gasket. Pair W-901L 68-69 LH Door Opening Mechanism With Silencer Gasket W-901R..... 68-69 RH Door Opening Mechanism With Silencer Gasket W-901A 68-69 Door Opening Mechanism Silencer Gaskets, Pair





Over 40 Years of Manufacturing Excellence



68-72 STANDARD INTERIOR INNER **DOOR HANDLES**

SUPERIOR QUALITY REPRODUCTION. HIGHLY POLISHED CHROME WITH ATTACHING CLIP INCLUDED. PACKAGED WITH A COLOR LOGO HEADER CARD. 68-69 CAMARO, 68-74 NOVA, 68-72 CHEVELLE, 68-70 FULLSIZE CHEVY, 68-69 CORVAIR, 68-70 FIREBIRD, 68-72 TEMPEST/GTO, 71-72 VENTURA, 68-72 BUICK, 68-72 OLDSMOBILE.

GM PART #: RH - 7743520, LH - 7743521

W-671..... 68-72 Inner Door Handle, RH W-672..... 68-72 Inner Door Handle, LH



68-69 F-BODY DELUXE INNER DOOR HANDLES

HARD BRIGHT CHROME DIECAST, FINEST SHOW QUALITY REPRODUCTIONS. INCLUDES MOUNTING SCREW SET.

PACKAGED IN A COLOR LOGO BOX. 68-69 CAMARO, 68-69 FIREBIRD.

Officially Licensed GM Restoration Parts.

GM PART #: RH - 7759094, LH - 7759095

W-463 68-69 Pair Only, Includes Special Screws



68-69 DOOR OPENING MECHANISMS

ACCURATE PLATED REPRODUCTION FOR USE WITH DELUXE INTERIORS. PACKAGED WITH A COLOR LOGO HEADER CARD. 68-69 CAMARO, 68-69 FIREBIRD.

Officially Licensed GM Restoration Parts. GM PART #: RH - 8726278, LH - 8726277

W-443 68-69 RH, Deluxe Interiors

W-444 68-69 LH, Deluxe Interiors



PRO SHOP

Series



DOOR HANDLE & WINDOW CRANK REMOVAL TOOL

HANDY STAMPED STEEL TOOL REMOVES INTERIOR DOOR HANDLES OR WINDOW CRANKS EASILY. PACKAGED WITH A COLOR LOGO HEADER CARD.

W-312..... Door Handle and Window Crank Removal Tool



REPRODUCTION WINDOW CRANK HANDLES

NOT YOUR GENERIC AFTERMARKET PRODUCT. EACH REPRODUCTION HAS THE CORRECT SHAPE AND DESIGN OF THE ORIGINALS FOR THE APPLICATIONS LISTED. ALL 68-74 HANDLES INCLUDE CAST NUMERIC TEXT AS ORIGINAL. CORRECT KNOB DESIGN AND ATTACHMENT. OUR OWN TOOLING ENSURES CORRECT SPLINE DEPTH AND ENGAGEMENT. HANDLE CLIP INCLUDED.

PACKAGED WITH A COLOR LOGO HEADER CARD.



69 CAMARO WINDOW CRANK HANDLE SET🛦

W-928..... 69 Front And Rear Set (4 clear knob) W-929..... 69 Front And Rear Set (4 black knob)



68-72 WINDOW CRANK HANDLES

68-70 CHEVROLET ALL (EXC. CORVETTE). 71-72 CHEVELLE, NOVA. 68-70 PONTIAC ALL. 71-72 TEMPEST, VENTURA, GRAND PRIX. 69-70 BUICK ALL (EXC. RIVIERA). 71-72 SKYLARK, SPECIAL, GS. 68-70 OLDS ALL (EXC. TORONADO). 71-72 CUTLASS. GM PART #: 7752485 - 8732961 (CAST 9715291)

W-926 68-72 Window Crank Handle, Black Knob, Each W-926A .. 68-72 Window Crank Handle, Clear Knob, Each



69-74 WINDOW CRANK HANDLES

69 CAMARO REAR, 70-72 CAMARO, 71-72 CHEVY FULL SIZE. 70-74 FIREBIRD, 71-74 PONTIAC FULL SIZE, 73-74 TEMPEST, VENTURA, GRAND PRIX. 69-70 RIVIERA, 71-72 BUICK FULL SIZE, 73-74 BUICK ALL. 69-70 TORONADO, 71-72 OLDS ALL (EXC. CUTLASS).

GM PART #: 8732962 (CAST 9717838)

W-927 69-74 Window Crank Handle, Black Knob, Each W-927A .. 69-74 Window Crank Handle, Clear Knob, Each



1967 REPRODUCTION WINDOW CRANK HANDLES 🛦

NOT YOUR GENERIC AFTERMARKET PRODUCT. EACH REPRODUCTION HAS THE CORRECT SHAPE AND DESIGN OF THE ORIGINALS FOR THE APPLICATIONS LISTED. ALL 67 REAR HANDLES INCLUDE CAST NUMERIC TEXT AS ORIGINAL. CORRECT KNOB DESIGN AND ATTACHMENT. OUR OWN TOOLING ENSURES CORRECT SPLINE DEPTH AND ENGAGEMENT. HANDLE CLIP INCLUDED. PACKAGED WITH A COLOR LOGO HEADER CARD.

67 CAMARO WINDOW CRANK HANDLE SETA

R-428 67 Front And Rear Set (4 clear knob) R-429 67 Front And Rear Set (4 black knob)



67 FRONT WINDOW CRANK HANDLES ...

SHORTER AND WITH A FLATTER CURVATURE THAN LATER YEARS, WITH CORRECT THIN KNOB. PACKAGED WITH A COLOR LOGO HEADER CARD.

67 CAMARO, 67 NOVA, 67 CHEVELLE, 67 CORVAIR, AND 67 FULL SIZE. 67 OLDS ALL (EXC TORONADO). 67 FIREBIRD, 67 TEMPEST / GTO. 67 BUICK ALL.

GM PART #: BLACK - 7680654 CLEAR - 7689654

W-595.... 67 GM Front, Black Knob, Each W-595A .. 67 GM Front, Clear Knob, Each

67 REAR WINDOW CRANK HANDLES

AUTHENTIC REPRODUCTION REAR WINDOW HANDLE WITH CORRECT LARGER ARCH THAN FRONT. ALSO INCLUDES CORRECT CASTING PART NUMBER.

PACKAGED WITH A COLOR LOGO HEADER CARD. 67 CAMARO, 67 NOVA, 67 CHEVELLE, 67 CORVAIR, AND 67 FULL SIZE. 67 OLDS ALL (EXC TORONADO). 67 FIREBIRD. 67 TEMPEST / GTO. 67 BUICK ALL.

GM PART #: BLACK - 7680653 CLEAR - 7689653

R-427 67 GM Rear, Black Knob, Each R-427A ... 67 GM Rear, Clear Knob, Each





rs Inc.

65-81 DOOR WINDOW CRANK HANDLE- GM REPLACEMENT A

SUPERIOR QUALITY REPRODUCTION OF GM REPLACEMENT WINDOW CRANK HANDLE. CHROME DIECAST WITH CORRECT DESIGN AND COLOR KNOB. OUR OWN MANUFACTURING AND TOOLING ENSURES QUALITY MATERIALS WITH CORRECT LENGTH INTERNAL SPLINES FOR TIGHT ENGAGEMENT WITH WINDOW REGULATOR SHAFT. EACH WITH RETAINING CLIP. BLACK AND CLEAR KNOB. FOR TECHNICALLY CORRECT HANDLES USE W-926 AND W-927 OR W-595.

PACKAGED WITH A COLOR LOGO HEADER CARD.

67-81 CAMARO, 65-81 ALL CHEVROLET, 75-79 CORVETTE, 65-81 ALL PONTIAC, 65-81 ALL BUICK, 65-81 ALL OLDSMOBILE, 65-81 ALL TRUCKS.

GM PART #: 20348200

W-407 Handle, Black Knob

GM PART #: 20037597

W-408 Handle, Clear Knob





WINDOW HANDLE WASHERS, CORRECT GRAY

AUTHENTIC COLOR REPRODUCTION IN GRAY AS USED IN THE 60'S. OVERALL DIAMETER CORRECT FOR ALL GM 1960 TO 1990 WITHOUT POWER WINDOWS.

PACKAGED WITH A COLOR LOGO HEADER CARD.

GM PART #: 4506696, 7731353, 20393850

R-750 Window Handle Washers, Gray Set (4)



DOOR HANDLE & WINDOW CRANK REMOVAL TOOL

HANDY STAMPED STEEL TOOL REMOVES INTERIOR DOOR HANDLES OR WINDOW CRANKS EASILY.

PACKAGED WITH A COLOR LOGO HEADER CARD.

W-312..... Door Handle and Window Crank Removal Tool



Over 40 Years of Manufacturing Excellence



66-68 VENT WINDOW HANDLE PIVOT STUD ASSEMBLY & MORE!



FAITHFUL REPRODUCTION VENT WINDOW PIVOT STUD (6) PIECE ASSEMBLY (W-741) FEATURES AN EXTERIOR HIGH POLISH STAINLESS BUTTON CAP, INNER FIBER AND OUTER RUBBER SEALS, INTERNAL PLASTIC BUSHING SPACER AND TWO SPECIAL WAVE WASHERS (ONE EXTRA). COMPLETE KIT (W-733) INCLUDES TWO STUD ASSEMBLY, TWO NICELY CHROME PLATED RETAINER NUTS AND RH AND LH HANDLES WITH INCLUDED ROLL PINS (18 PIECES). DOES BOTH RH AND LH VENT WINDOW GLASS. ALL PARTS AVAILABLE SEPARATELY. PACKAGED WITH A COLOR LOGO HEADER CARD.

67 CAMARO & FIREBIRD.

W-733 67 Vent Window Pivot Stud And Handle Kit (18 pcs)

67 CAMARO & FIREBIRD, 66-67 A-BODY, 68 CHEVY TRUCK.

GM PART #: STUD - 9707826 GASKET - 9708629 INSERT - 9708694

PLASTIC WASHER - 9708138 SPRING WASHER - 3696038

W-741 66-68 Pivot Stud Assembly, (6 pcs), RH/LH, Each



HARD BRIGHT POLISHED HEAVY CHROME DIE-CAST. ROLL PINS INCLUDED. PACKAGED WITH A COLOR LOGO HEADER CARD. 67 CAMARO, 67 FIREBIRD. GM PART #: RH - 9708670, LH - 9708671

W-576 67 Vent Window Handles, Pair

66-68 VENT WINDOW PIVOT STUD NUT, CHROME▲

NICELY CHROME PLATED SPACER NUT. RETAINS STUD TO VENT WINDOW GLASS. PACKAGED EACH WITH A COLOR LOGO HEADER CARD. 67 CAMARO, 66-67 CHEVELLE, 68 CHEVY TRUCK, 67 FIREBIRD, 66-67 TEMPEST/GTO, 66-67 SKYLARK, 66-67 CUTLASS.

GM PART #: 9708469

W-742 66-68 Vent Window Pivot Stud Nut, Chrome, Each







VENT WINDOW RUN VERTICAL WEATHERSTRIP

SUPERIOR QUALITY MATERIALS AND WORKMANSHIP. TIPS MOLDED RHAND LH, ACCURATELY SIZED. EXACT FIT TO WINDOW CHANNEL. PACKAGED AS A RH AND LH PAIR WITH A COLOR LOGO HEADER CARD. 67 CAMARO, 67 FIREBIRD, 68 CHEVELLE.

GM PART #: RH - 9708650, LH - 9708651

W-101...... Vent Window Run Vertical Weatherstrip, Pair





Over 40 Years of Manufacturing Excellence



67 & 68-69 CAMARO STANDARD DOOR PANEL EMBLEMS

Restoration Parts

Series

CORRECT REPRODUCTION STANDARD DOOR PANEL PRO SHOP EMBLEMS WITH SELF ADHESIVE BACKING.

PACKAGED AS A PAIR WITH A COLOR LOGO HEADER CARD. 67 CAMARO.

Officially Licensed GM Restoration Parts.

GM PART #: 7696122

GM PART #: 7746554



Officially Licensed GM Restoration Parts.

PRO SHOP

W-805 68-69 Standard Door Panel Emblem, Pair





CAMARO DELUXE DOOR PANEL EMBLEMS 🗘

CHROME DIE CAST WITH BONDED BLACK AND WHITE ENAMEL INLAYS. **EXCLUSIVE 'EXTRA LENGTH' MOUNTING STUDS PERMIT EASIER** INSTALLATION ON THE THICKER REPRODUCTION DOOR PANELS. RETAINER CLIPS INCLUDED. PACKAGED AS A PAIR WITH A COLOR LOGO HEADER CARD. 68-69 CAMARO. Restoration Parts

Officially Licensed GM Restoration Parts.

GM PART #: 7754200

PRO SHOP

Series

W-788 68-69 Deluxe Door Panel Emblems, Pair



65-72 STANDARD ARM REST BASE SCREW SET 🗘

F-BODY, CHEVY II, NOVA, CHEVELLE, IMPALA & CORVAIR. ACCURATE REPRODUCTION. MOUNTS BOTH SIDES.

GM PART #: 9824833

W-404A 65-67 Correct Four Screws W-404 68-72 Correct Six Screws



65-67 STANDARD CHROME ARM REST BASE🛦

INJECTION MOLDED REPRODUCTION NICELY CHROME PLATED. SOLD PER PAIR.

67 CAMARO, 65-67 CHEVY II COUPE, 65-67 CORVAIR (EXC STD).

GM PART #: 4493308

W-518......65-67 Arm Rest Base, Chrome, Pair



68-72 INNER DOOR LOCK KNOB FERRULE A

FIRST TIME AVAILABLE! ACCURATE REPRODUCTION OF FACTORY ORIGINALS WITH CORRECT **NARROW** TRIM RING.

PACKAGED PAIR WITH A COLOR LOGO HEADER CARD.

CHEVROLET: 68-72 ALL. PONTIAC: 68-72 ALL. OLDSMOBILE: 68-72 ALL. BUICK: 68-72 ALL.

GM PART #: 7729591

W-90568-72 Door Lock Knob Ferrule, Correct, Pair

Over 40 Years of Manufacturing Excellence





68-69 GM ARM REST BASE STAINLESS STEEL TRIM, PAIRA

OUR OWN PROPRIETARY TOOLING. SUPERIOR QUALITY TOOLING AND MATERIALS. ACCURATE STAMPED REPRODUCTION OF ORIGINAL ARM REST MOLDING. BRIGHT POLISHED STAINLESS STEEL. (MOLDINGS CAN BE ADDED TO ANY 68-72 ARM REST BASE FOR APPEARANCE) PACKAGED IN A COLOR LOGO SLEEVE. 68 CAMARO, 68 NOVA, 68 CHEVELLE, 68 EL CAMINO, 68-69 FULL SIZE CHEVY, 68 FIREBIRD, 68-69 FULL SIZE PONTIAC, 68 TEMPEST, 68 CUTLASS, 68-69 FULL SIZE OLDSMOBILE.

GM PART #: 7745078

W-034...... 68-69 GM Arm Rest Base Stainless Steel Trim, Pair







68-72 GM ARM REST BASES, BLACK

OUR OWN PROPRIETARY TOOLING. SUPERIOR QUALITY TOOLING AND MATERIALS. ACURATE INJECTION MOLDED REPRODUCTION OF ORIGINAL ARM REST BASE WITH CORRECT GRAIN. CORRECT COLOR AND GLOSS AS OE. 68-69 CAMARO, 68-72 NOVA, 68-72 CHEVELLE, 68-72 EL CAMINO, 68-70 FULL SIZE CHEVY, 68-69 FIREBIRD, 68-70 FULL SIZE PONTIAC, 68-72 TEMPEST, 68-72 CUTLASS, 68-70 FULL SIZE OLDSMOBILE.

GM PART #: LH - 8769927, 7756009, RH - 8769926, 7756008, SCREW 9824833

W-076 68-72 GM Arm Rest Base, LH, Black W-077...... 68-72 GM Arm Rest Base, RH, Black

W-404 65-72 Standard Arm Rest Base Screw Set, Six, Correct

GM DOOR FRAME DOOR PANEL MOUNTING PLUG SET

DOOR PANEL RETAINING CLIP PLUG SET (12 CLIPS) MOUNTS BOTH FRONT DOOR PANELS. PACKAGED WITH A COLOR LOGO HEADER CARD. 67-72 CAMARO, 65-69 CHEVELLE, PASS, OTHERS.

GM PART #: 4853962

W-311 Door Frame Plug, Set 0f 12

GM DOOR PANEL INSTALLATION CLIP SET, 12 PIECES

CORRECT DOOR PANEL INSTALLATION CLIPS (ALSO USED ON REAR SIDE PANELS AND EARMUFF BOARDS) 12 CLIPS 67-69 CAMARO, 67-69 FIREBIRD. NUMEROUS OTHER GM APPLICATIONS 64-81.

GM PART #: 4500027

H-119 64-81 GM Door Panel Installation Clip Set, 12 Pieces





<u>Classic Headquarters</u>

Over 40 Years of Manufacturing Excellence



68-69 F-BODY DELUXE DOOR GRAB HANDLE

SUPERIOR REPRODUCTION. ORIGINAL MATERIAL, QUALITY WORKMANSHIP. FAITHFUL ORIGINAL APPEARANCE. BLACK ONLY. 68-69 CAMARO, 68-69 FIREBIRD.

Officially Licensed GM Restoration Parts.

GM PART #: 7770614

W-919 68-69 Deluxe Door Grab Handle, Each

GM PART #: 7779662, 7779663

W-634 68-69 Deluxe Door Grab Bar Bezels, Pair





68-69 DELUXE DOOR PULL HANDLE SCREW SET ...

CORRECT REPRODUCTION. PLATED SET OF FOUR SCREWS. PACKAGED WITH A COLOR LOGO HEADER CARD. 68-69 CAMARO. 68-69 FIREBIRD. NUMEROUS GM APPLICATIONS.

W-405 68-69 Door Grab Handle Screws (4)



R-740

REAR ARM REST ASH TRAY ASSEMBLY

ACCURATE, HEAVY CHROME PLATED REPRODUCTION WITH CORRECT DEEPLY RIBBED COVERS, EACH INCLUDES PLATED DASH TRAY INSERT. PACKAGED IN A COLOR LOGO BOX. 67 CAMARO. 68-71 CHEVELLE. 68-76 FULLSIZE CHEVY. GM PART #: 8761458, 8801663

W-642 67-76 Rear Armrest Ash Tray Assembly W-254 67-76 Rear Ash Tray Insert Only, Each 68-74 CAMARO, 70-72 CHEVELLE, 70-79 NOVA, 69 FULLSIZE CHEVY, 68-75 FIREBIRD, 69-72 GRAND PRIX, 73-75 APOLLO. GM PART #: 8795489, 8761461, 7740365

W-641 68-79 Rear Armrest Ash Tray Assembly W-255 68-79 Rear Ash Tray Insert Only, Each

67-69 F-BODY COUPE REAR ARMREST MOUNTING BRACKET SET **A**

NEW PROPRIETARY TOOLING. ACCURATE REPRODUCTION OF ORIGINALS. USED ON COUPES WITH FOLD DOWN REAR SEAT AND 67 COUPE WITH DELUXE INTERIOR. WELD OR RIVET TO INNER QUARTER PANEL. TWO REQUIRED PER SIDE. PACKAGED SET OF 4 WITH A COLOR LOGO HEADER CARD. 67-69 CAMARO, 67-69 FIREBIRD GM PART # N/A

R-740 67-69 Coupe Rear Armrest Mounting Bracket Set, (4)

Over 40 Years of Manufacturing Excellence Uarters Inc.



67-69 FRONT HEADLINER MOUNT STRIPS, PAIR

FAITHFUL REPRODUCTION IN OEM THICKNESS STAMPED STEEL. MOUNTS FRONT HEADLINER AND WINDLACE TO ROOF PANEL. EDP COATED BLACK. PACKAGED PAIR WITH A COLOR LOGO HEADER CARD. 67-69 CAMARO, 67-69 FIREBIRD. GM PART #: RH - 7745220, LH - 7745221

R-726 67-69 F-Body Front Headliner Mounting Strips, Pair

67-69 REAR HEADLINER MOUNT STRIPS, 3 PIECES▲

QUALITY REPRODUCTION IN OEM THICKNESS STAMPED STEEL. MOUNTS HEADLINER AND WINDLACE. EDP COATED BLACK. PACKAGED AS A SET WITH A COLOR LOGO HEADER CARD. 67-69 CAMARO, 67-69 FIREBIRD.

GM PART #: RH - 7585204, LH - 7585205, CENTER 7585203

R-727..... 67-69 F-Body Rear Headliner Mounting Strips, 3 Pieces

67-69 REAR HEADLINER MOUNT STRIP CLIP SET, 14 PCS

EXACT REPRODUCTION SPECIAL STEEL CLIP TO RETAIN REAR HEADLINER MOUNTING STRIPS TO ROOF PANEL, COATED BLACK. FULL SET PACKAGED WITH A COLOR LOGO HEADER CARD. 67-69 CAMARO, 67-69 FIREBIRD, USED ON MANY OTHER GM COUPES. GM PART #: N.S.

R-730 67-69 Rear Headliner Mount Strip Clip Set, 14 Pieces

70-73 F-BODY FRONT HEADLINER MOUNT STRIP A

FAITHFUL REPRODUCTION IN OEM THICKNESS STAMPED STEEL. MOUNTS HEADLINER AND WINDLACE. EDP COATED BLACK. PACKAGED WITH A COLOR LOGO HEADER CARD. 70-73 CAMARO, 70-73 FIREBIRD GM PART #:N/A

R-728 70-73 F-Body Front Headliner Mounting Strip

70-73 F-BODY REAR HEADLINER MOUNT STRIP

EXACTREPRODUCTION IN OEMTHICKNESS STAMPED STEEL. MOUNTS REAR HEADLINER AND WINDLACE TO ROOF PANEL. EDP COATED BLACK. PACK-AGED WITH A COLOR LOGO HEADER CARD. 70-73 CAMARO, 70-73 FIREBIRD. GM PART #: 8763481

R-729 70-73 F-Body Rear Headliner Mounting Strip



68-72 SHOULDER BELT RETAINER & COVER SET▲

SUPERIOR REPRODUCTION SET IN POLISHED STAINLESS AS ORIGINAL. INCLUDES FOUR SHOULDER BELT WIRE RETAINER CLIPS AND FOUR RETAINER CLIP COVERS. (8 PIECES). PACKAGED WITH A COLOR LOGO HEADER CARD. 68-70 CAMARO, 70-72 NOVA. 69-72 CHEVELLE, 69-72 FULLSIZE CHEVY, 68-70 FIREBIRD.

GM PART #: BELT RETAINER 8769517 GM PART #: RETAINER COVER 8769516


W-732 68-72 Shoulder Belt Retainer & Cover Set





Over 40 Years of Manufacturing Excellence

arters Inc.



67-72 HEADLINER BOW CLIP SET A

NEW CLIPS REPLACE HARDENED, MISSING OR CRACKED ORIGINALS EXACTLY. SET OF FOUR CLIPS DOES ONE ROOF. PACKAGED WITH A COLOR LOGO HEADER CARD. 67-69 CAMARO, 67-71 NOVA, 67-72 CHEVELLE, 67-69 FULLSIZE CHEVY, 67-69 FIREBIRD, 67-72 TEMPEST/GTO, 71-72 VENTURA, 71-72 GRAND PRIX. GM PART #: 7704600

W-600 67-72 GM Headliner Bow Clip Set (4 clips)



70-73 HEADLINER BOW CLIP SET, 20 PIECES 🛦

NEW CLIPS REPLACE HARDENED, MISSING OR CRACKED ORIGINALS EXACTLY. SET OF 20 CLIPS PROVIDES THE CORRECT AMOUNT FOR ONE F-BODY ROOF. CLIPS SLIDE ONTO BOWS, THEN INTO ROOF SLOT AS ORIGINAL. PACKAGED WITH A COLOR LOGO HEADER CARD. 70-73 CAMARO & FIREBIRD, 70-72 FULL SIZE CHEVY, PONTIAC & OLDSMOBILE (CENTER CLIPS).

GM PART #: 9866994

W-545 70-73 GM Headliner Bow Clip Set, 20 Pieces



SIMPLE TOOL ALLOWS PROFESSIONAL HEADLINER INSTALLATION RESULTS. NICE QUALITY, HANDY LITTLE GOOD SELLING TOOL. PLATED.

PACKAGED WITH A COLOR LOGO HEADER CARD.

W-758 Headliner Installation Tool Universal



62-70 ROOF DOME LIGHT LENS A

QUALITY WHITE PLASTIC EXACT REPRODUCTION. PACKAGED WITH A COLOR LOGO HEADER CARD. 67-69 CAMARO, 62-67 CHEVY II, 68-70 NOVA, 64-67 CHEVELLE EXC. EL CAMINO, 60-64 CORVAIR, 65-69 MONZA, 67-68 FIREBIRD. GM PART #: 6279669

W-203 60-70 GM Dome Light Lens



62-70 DOME LIGHT CHROME BASE

EXACT REPRODUCTION DOME LENS REFLECTOR BASE. PACKAGED WITH A COLOR LOGO HEADER CARD. 67-69 CAMARO, 62-70 NOVA/CHEVY II, 64-67 CHEVELLE EXC. EL CAMINO, 60-64 CORVAIR, 65-69 MONZA, 67-68 FIREBIRD.

GM PART #: 4866918

W-117 60-69 GM Dome Lamp Base



70-81 DOME LAMP WIRING HARNESS CLIP SET, 9 PIECES 🛦

DOME LIGHT WIRING HARNESS CLIPS FOR FLAT RIBBON DUAL WIRE. SET OF NINE CLIPS. PACKAGED WITH A COLOR LOGO HEADER CARD. 70-81 CAMARO, MANY OTHER GM CARS.

GM PART #: 367493

W-06470-81 GM Dome Lamp Wiring Harness Clip Set, 9 Pieces

Over 40 Years of Manufacturing Excellence



70-81 ROUND ROOF DOME LIGHT LENS🛦

SUPERIOR QUALITY WHITE PLASTIC EXACT REPRODUCTION. PACKAGED WITH A COLOR LOGO HEADER CARD. 70-81 CAMARO, 71-81 FULLSIZE, 71-81 CHEVELLE, 71-79 NOVA, 71-81 MONTE CARLO, 71-75 VEGA.

GM PART #: 8732777

R-732 . 70-81 GM Round Dome Light Lens

70-81 ROUND ROOF DOME LIGHT CHROME BASE 🗥

EXACT REPRODUCTION ULIKE OTHERS. PACKAGED WITH A COLOR LOGO HEADER CARD. 70-81 CAMARO, 71-81 FULLSIZE, 71-81 CHEVELLE, 71-79 NOVA, 71-81 MONTE CARLO, 71-75 VEGA. GM PART #: 20030351

R-731.. 70-81 GM Round Dome Lamp Base



65-73 GM COUPE SUNVISOR SUPPORT 🗘

SUPERIOR QUALITY, BETTER FITTING REPRODUCTION THAN STILL AVAILABLE GM. ACCURATE SHAFT PLACEMENT AND QUALITY MATERIALS REDUCES CLAMP BREAKAGE COMMON WITH OTHERS. INCLUDES CORRECT CLAMP SCREW. PACKAGED IN A COLOR LOGO BOX. 67-69 CAMARO, 65-68 CHEVY II, 69-73 NOVA, 64-73 CHEVELLE, 65-70 FULLSIZE CHEVY, 65-69 CORVAIR, 67-69 FIREBIRD, 64-72 TEMPEST/GTO, 69-72 GRAND PRIX, 65-72 FULLSIZE PONTIAC, 71-72 VENTURA, 65-72 SKYLARK, 65-70 FULLSIZE BUICK, 73 APOLLO, 64-72 CUTLASS, 65-68 FULLSIZE OLDSMOBILE, 65-70 CADILLAC.GM PART #: 7739850, 7790753

W-339 65-73 GM Coupe Sunvisor Support, Each



W-606

65-73 COUPE SUNVISOR SUPPORT SCREW SET A

THREE CHROME MOUNT SCREWS AND ONE SPECIAL TALL, SLOTTED HEAD VISOR SHAFT CLAMP SCREW. TWO KITS REQUIRED PER CAR. COUPE ONLY. PACKAGED WITH A COLOR LOGO HEADER CARD.

W-606 65-73 Coupe Sunvisor Support Screw Set, Each



SUPERIOR QUALITY THAN STILL AVAILABLE GM PART. FEATURES CORRECTLY CONTOURED BASE CAST FROM ORIGINAL QUALITY MATERIALS TO EXACT SPECIFICATIONS ALOWING CORRECT VISOR RETENTION PACKAGED WITH A COLOR LOGO HEADER CARD. 70-81 CAMARO, 70-81 FIREBIRD, 74-78 X-BODY GM PART #: 9809499

R-720 70-81 GM Coupe Sunvisor Support, Each H-201 70-81 GM Coupe Sunvisor Support Screw Set



GM CORRECT RUBBER FIREWALL PAD FASTENER 🛦

MANY MUSCLECARS ORIGINALLY USED BLACK RUBBER FASTENERS TO HOLD THE FIREWALL PAD TO THE FIREWALL. TODAYS AFTERMARKET PIECES SUPPLIED WITH MOST REPRODUCTION FIREWALL PADS ARE INCORRECT BLACK PLASTIC. PACKAGED WITH A COLOR LOGO HEADER CARD. 67-69 CAMARO, 68-75 NOVA, 64-72 CHEVELLE, 68-82 CORVETTE, OTHERS. GM PART #: 3868790

W-272A Rubber Firewall Pad Fastener Set, (4)





Over 40 Years of Manufacturing Excellence

arters Inc.



Restoration Parts

Series

PRO SHOP "

W-920P (4)

W-920E (4)

60-69 BUCKET SEAT BACK RUBBER STOPPERS▲

CORRECT HEIGHT HARD COMPOUND BUMPERS WITH STEEL TAB INSERTS. SCREWS INCLUDED. PACKAGED AS A PAIR WITH A COLOR LOGO HEADER CARD. 67-69 CAMARO, 64-68 CHEVELLE, 62-68 CHEVY II, 64-65 EL CAMINO, 60-68 CORVAIR, 67-69 FIREBIRD.

GM PART #: 4406843, 7712535

W-387 60-69 With Steel Inserts, Screws, Pair W-387A 60-69 With Steel Inserts, Screws, OE Pair

67-70 F-BODY BUCKET SEAT HINGE ARM COVERS

INJECTION MOLDED WITH UV PROTECTION AND CORRECT MADRID GRAIN PATTERN. DOES ONE BUCKET SEAT (OR OUTERS OF A BENCH). EXACT REPRODUCTIONS INCLUDES CLIPS INCLUDED. BLACK ONLY. PACKAGED WITH A COLOR LOGO HEADER CARD. 67-70 CAMARO, 67-70 FIREBIRD.

GM PART #: RH - 7684911, LH - 7684910

W-690..... 67-70 Seat Hinge Arm Covers, Pair 67-70 CAMARO, 67 CHEVY II, 67-72 CHEVELLE, 69-72 FULLSIZE CHEVY, 67-70 FIREBIRD, 67-72 TEMPEST/GTO, 69-74 ALL PONTIAC.

W-690A 67-74 Fastener Clips Only, Pair

67-70 F-BODY SEAT BOTTOM SPRING REPAIR KIT A

SPRING STEEL COILS REPAIR THE MOST COMMONLY BROKEN PART OF THE SEAT BOTTOM SPRINGS. INCLUDES TWO SIDE SUPPORT SPRINGS WITH FOUR CLIPS. NO WELDING REQUIRED. DOES ONE BUCKET SEAT BOTTOM. PACKAGED WITH A COLOR LOGO HEADER CARD. 67-70 CAMARO, 67-70 FIREBIRD.

W-647..... 67-70 F-Body Seat Bottom Repair Spring Kit

68 CAMARO DELUXE SEAT BACK EMBLEM AND RETAINER

NEW TOOLING. CORRECT SEAT EMBLEM BACKING PLATE ALLOWS FOR CORRECT RECESSED LOOK OF SEAT EMBLEM. CORRECT EMBLEM INCLUDES MOUNTING TABS TO BE FOLDED AS

ORIGINAL. PACKAGED WITH A COLOR LOGO HEADER CARD.

68 CAMARO. Officially Licensed GM Restoration Parts.
GM PART #: RETAINER 7747203

GM PART #: EMBLEM 7746815

W-920 68 Deluxe Seat Emblem Set & Backing Plates (8)

W-920E 68 Deluxe Seat Back Emblem Set (4)

W-920P 68 Deluxe Seat Back Backing Plate Set (4)

67-74 STEERING COLUMN TO FLOOR BOOT

ACCURATE MOLDED REPRODUCTION. PACKAGED WITH A COLOR LOGO HEADER CARD. 67-69 CAMARO, 68-74 NOVA, 67-69 CAMARO. GM PART #: 333708

W-445 67-74 Steering Column To Floor Boot

W-445

Over 40 Years of Manufacturing Excellence



67-(68-69) F-BODY SEAT BACK RETAINERS

67-(68-69) SEAT BACK REATAINERS ARE CORRECT GAUGE STEEL STAMPING AS ORIGINAL, ALSO ALLOWS PLASTIC STYLE PANELS TO BE EASILY INSTALLED ON 67 SEAT FRAMES. METAL STYLE SEAT BACKS REQUIRE 1 RETAINER PER SEAT. 68-69 PLASTIC BACKS REQUIRE 2 PER SEAT. EASILY ATTACHED WITH COMMON HARDWARE (NOT INCLUDED) PACKAGED WITH A COLOR LOGO HEADER CARD. 67 CAMARO, 67 FIREBIRD

GM PART #: N/A

R-735 67-(68-69) F-Body Seat Back Retainers, Pair



GM CARPET FIREWALL GUARD BOLTS, PAIRA

CORRECT BOLTS FOR MOUNTING CARPET FIREWALL GUARD TO FIREWALL. INCLUDES WAX THREAD SEALANT AS ORIGINAL TO PREVENT WATER LEAKS. CORRECT 1" WASHER, 1.5" LONG PACKAGED IN A COLOR LOGO POLY BAG. 67-69 CAMARO, 67-69 FIREBIRD, 68-72 NOVA

GM PART #: 3919089, 9429629

H-197..... Carpet Firewall Guard Bolts, Pair



STEERING COLUMN SHIM (WEDGE), CORRECT 🗘

OE QUALITY REPRODUCTION MANUFACTURED IN ORIGINAL MATERIAL. A NECESSARY ITEM REQUIRED FOR USE ON ALL STEERING COLUMNS FOR CRITICAL RETENTION TO DASH. PACKAGED WITH A COLOR LOGO HEADER CARD. 67-69 CAMARO, 67 CHEVY II, 67 CHEVELLE, 67-69 FIREBIRD.

GM PART #: 1374446

W-423 Steering Column Shim (Wedge), Correct



GM TURN SIGNAL KNOBS

ACCURATE INJECTION MOLDED REPRODUCTIONS. PACKAGED WITH A COLOR LOGO HEADER CARD. 67 CAMARO, 67 FIREBIRD AND OTHERS.

GM PART #: 3898280

W-216 67 GM Knob Only, Black

68-69 CAMARO, AND OTHERS

GM PART #: (68) 3921448 (69) 3921449

W-217..... 68-69 GM Knob Only, Black



68-69 DASH PAD DOG LEG CLIP, 64-67 EL CAMINO ROOF BED CLIP▲

ACCURATE SPRING STEEL REPRODUCTION OF CLIP INSERTED INTO METAL DASH TO HOLD THE DASH PAD DOG LEG STUD. ORIGINAL COLOR. PACKAGED AS A PAIR WITH A COLOR LOGO HEADER CARD. 68 CAMARO, 68-69 FIREBIRD. 64-67 EL CAMINO ROOF BED MOLDING.

GM PART #: 4877401

W-674 68-69 Dash Pad Dog Leg Clip, Pair





Classic Headquarters Over 40 Years of Manufacturing Excellence





SEAT BELT ANCHOR BOLT SETSA

MANUFACTURED IN THE USA TO EXACT GM SPECIFICATIONS AND DOT STANDARDS BY AN OE MANUFACTURER. EXACT REPRODUCTIONS WITH CORRECT HIGH POLISH MIRROR PLATING QUICKLY BUFF TO ORIGINAL CHROME LIKE FINISH. REAR BOLTS GOLD CAD PLATED WITH THREAD SEALANT AS ORIGINAL. SET OF EIGHT SEAT BELT BOLTS FOR CARS WITH OR WITHOUT SHOULDER BELTS. PACKAGED WITH A COLOR LOGO HEADER CARD. 67-69 CAMARO.

W-593 Seat Belt Bolt Set, For Cars Without Shoulder Belts, Eight Bolts 68-69 CAMARO.

W-594 Seat Belt Bolt Set, For Cars With Shoulder Belts, Eight Bolts



SEAT BELT BOLTS

MANUFACTURED IN THE USA TO EXACT GM SPECIFICATIONS AND DOT STANDARDS BY AN OE MANUFACTURER. EXACT REPRODUCTIONS WITH CORRECT HIGH POLISH MIRROR PLATING QUICKLY BUFF TO ORIGINAL CHROME LIKE FINISH. CORRECT SHOULDERED BOLT FOR OUTSIDE FRONT SEAT BELT RETRACTOR OR INSIDE LAP BELT ON TUNNEL (WITHOUT SHOULDER BELT). EACH PACKAGED WITH A COLOR LOGO HEADER CARD. 67-69 CAMARO, 67 CHEVY II, 67 FULLSIZE CHEVY.

GM PART #: 7700983 3985006

W-590 Retractor Bolt (also mount lap belt to floor tunnel)

67-69 CAMARO, 68 CHEVY II, 68-69 CHEVELLE, 68-69 FULLSIZE CHEVY.

GM PART #: 7700986 7765672

W-591 Inner Belt Bolt, Use To Anchor Lap And Shoulder Belt GOLD CAD PLATED WITH THREAD SEALANT AS ORIGINAL. EACH. 67-72 CAMARO, 67-72 NOVA, 67-72 CHEVELLE, 67-72 FULLSIZE CHEVY, 67-69 CORVAIR, 71-72 VEGA.

GM PART #: 7668784

W-592 Rear Belt Bolt, Cad Plated With Sealant

Over 40 Years of Manufacturing Excellence

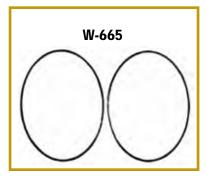


67-68 F-BODY DASH INSTRUMENT BEZEL APPLIQUE

HIGH TECH, ULTRA THIN, NEARLY INDESTRUCTIBLE CHROME MYLAR TRIM EDGING FOR RESTORING ORIGINAL 67-68 CAMARO AND FIREBIRD INSTRUMENT CLUSTER TRIM. DIE CUT TO EXACT SHAPE WITH AN INTEGRATED ADHESIVE BACK. EASILY MAKE AN OTHERWISE GOOD ORIGINAL DASH HOUSING. LOOK LIKE NEW! INCLUDES INSTALLATION INSTRUCTIONS FOR ON AND OFF CAR INSTALLATION.

BY CLASSIC TEMPLATES. PACKAGED IN A LOGO FLAT-PACK ENVELOPE. 67-68 CAMARO, 67-68 FIREBIRD.

W-665..... 67-68 Dash Instrument Bezel Applique



F-BODY INSTRUMENT CARRIER SCREW SET

CORRECT (7) PIECE MOUNTING SCREW SET. CORRECT BLACK OXIDE FINISH AND SMALL HEAD SIZE. PACKAGED WITH A COLOR LOGO HEADER CARD FOR 67-68 CAMARO AND FIREBIRD. NUMEROUS APPLICATIONS.

GM PART #: 9423175

W-403 67-68 F-Body Screw Set, (7 pcs)



67-68 F-BODY INSTRUMENT HOUSING CIRCUIT BOARD

FLEXIBLE PLASTIC WITH COPPER ELECTRICAL RUNS AS ORIGINAL. NONE BETTER ANYWHERE. FITS ALL 67 (WITH OR WITHOUT TACH) AND ALL 68 (WITHOUT TACH).

(NOTE: NOT MANUFACTURED WITH CHQ TOOLING).

67-68 CAMARO, 67-68 FIREBIRD.

GM PART #: 6290020

W-523 67-68 F-Body Without Tach, And 67 With Tach

FOR 68 CAMARO WITH IN-DASH TACH.

GM PART #: 6295093

W-524 68 Camaro With Tach



67 CAMARO DASH BEZEL DECAL SET ...

BRIGHT CHROME MYLAR. SELF ADHESIVE BACK. PACKAGED WITH A COLOR LOGO HEADER CARD. 67 CAMARO, GM PART#: PART OF ASSEMBLIES

W-347 Dash Bezel Chrome Mylar Decal Set





Over 40 Years of Manufacturing Excellence

arters Inc.



W-238







W-078



W-079



68 CAMARO DASH KNOB BEZEL SET

PACKAGED WITH A COLOR LOGO HEADER CARD. 68 CAMARO.

GM PART #: WASHER 3923941, LIGHTS 3923943, LIGHTER 3923944, IGNITION 3897349

W-238 68 Dash Bezel Set

65-68 IGNITION SWITCH BEZEL NUT

HARD CHROME. EXACTLY SIZED AND DEFINED SCREW THREAD UNLIKE OTHERS. PACKAGED WITH A COLOR LOGO HEADER CARD. 67-68 CAMARO, 67 CHEVY II, 67 CHEVELLE, 65-66 FULL SIZE CHEVY, 67-68 FIREBIRD.

GM PART #: 3897349

W-219 65-68 Ignition Switch Bezel Nut

67-69 DASH LIGHT SWITCH KNOB

QUALITY REPRODUCTION CHROME PLASTIC LIGHT SWITCH KNOB WITH ATTACHED SHAFT AS ORIGINAL. PACKAGED WITH A COLOR LOGO HEADER CARD. 67-68 CAMARO, 67 CHEVY II, 67 CHEVELLE, 67-69 CORVAIR.

GM PART #: 3886987

W-268 67-68 Light Switch Knob, With Shaft

67-68 CAMARO HEADLAMP SWITCH NUT

HEAVY CHROME PLATED DIE CAST. AVAILABLE PACKAGED WITH A COLOR LOGO HEADER CARD. 67-68 CAMARO.

GM PART #: 3904861

W-078 67-68 Dash Headlamp Nut

67-69 DASH WIPER SWITCH KNOBS

SUPERIOR REPRODUCTION, HARD CHROME DIE CAST WIPER KNOB WITH QUALITY STEEL SET SCREW. PACKAGED WITH A COLOR LOGO HEADER CARD. 67-68 CAMARO, 67 CHEVY II, 67 CHEVELLE, 67-69 CORVAIR, 67 FULL SIZE.

GM PART #: 3906147

W-214 67-69 GM Wiper Knob, Chrome

67-69 GM CHROME WIPER SWITCH NUT A

HEAVY CHROME PLATED DIE CAST. PACKAGED WITH A COLOR LOGO HEADER CARD. 67-68 CAMARO, 67 CHEVY II, 67 CHEVELLE, 67-69 CORVAIR.

GM PART #: 3904859

W-079 67-69 GM Dash Wiper Nut

Over 40 Years of Manufacturing Excellence Uartes Inc.



67-69 DASH LIGHTERA

REPRODUCTION OF ORIGINAL ROCHESTER TYPE. PACKAGED WITH A COLOR LOGO HEADER CARD. 67-68 CAMARO, 67 CHEVY II, 67 CHEVELLE, 67-69 CORVAIR, 67 FULL SIZE. GM PART #: 3897308, 7031884

W-298C 67-69 Lighter Assembly

GM PART #: PART OF ASSEMBLY

W-298 67-69 Lighter Knob Only

GM PART #: 7021055

W-298B Heating Element, Insulator & Shield Assembly Only

60-69 ROCHESTER LIGHTER CASELOAD AND RETAINER

HIGH QUALITY REPRODUCTION OF ORIGINAL ROCHESTER STYLE DASH LIGHTER CASELOAD AND NEWLY TOOLED REAINER. PACKAGED WITH A COLOR LOGO HEADER CARD. 67-69 CAMARO, 64-68 CHEVY II, 68-69 NOVA, 64-69 CHEVELLE, 62-69 FULLSIZE CHEVY, 60-66 CORVAIR. GM PART #: 7027910

W-421C 60-69 Rochester Lighter Caseload

GM PART #: 3794299, 7002184

W-421E 60-69 Lighter Caseload (Receptical) Retainer

68 GLOVE BOX "CAMARO" EMBLEM▲

CHROME DIE CAST WITH BLACK MATTE AND WHITE ENAMEL INSERTS. INCLUDES SPECIAL RETAINERS. PACKAGED WITH A COLOR LOGO HEADER CARD. 68 CAMARO.

Officially Licensed GM Restoration Parts.

GM PART #: 3921874

W-900.... 68 Glove Box "Camaro" Emblem With Clips

67-68 GLOVE BOX LOCK CATCH PLATE▲

STAMPED STEEL REPRODUCTION CATCH PLATE. PLATED SILVER CAD. INCLUDES TWO MOUNTING SCREWS.

PACKAGED WITH A COLOR LOGO HEADER CARD.

67-68 CAMARO, 67-68 FIREBIRD.

GM PART #: 3891672

W-139 67-68 F-Body Glove Box Catch Plate, With Screws

GM GLOVE BOX SCREW SET

TECHNICALLY CORRECT REPRODUCTION OF ORIGINAL GM GLOVE BOX LARGE PHILLIPS HEAD SCREW WITH SMALL DIAMETER CAPTURED WASHER. BLACK OXIDE PLATED. PACKAGED WITH A COLOR LOGO HEADER CARD. 67-69 CAMARO, 67-69 FIREBIRD, AND NUMEROUS OTHER APPLICATIONS.

GM PART #: 9421851

W-402 GM Glove Box Screw Set (7)



Restoration Parts

PRO SHOP







Over 40 Years of Manufacturing Excellence

ters Inc.

PRO SHOP

Series



67-69 F-BODY GLOVE BOX HINGE WITH SCREWS▲

FAITHFUL REPRODUCTION OF ORIGINAL. CORRECT GAUGE STAMPED STEEL HINGE REPLACES LOST OR RUSTED HINGE PERFECTLY. PACKAGED WITH A COLOR LOGO HEADER CARD. 67-68 CAMARO, 67-69 FIREBIRD.

GM PART #: 3898178

R-200...... 67-69 F-Body Glove Box Door Hinge With Screws

GLOVE BOX DOOR HINGE SCREW SET, CORRECT

EXACT REPRODUCTION OF ORIGINAL BLACK SCREWS. PACKAGED IN SETS OF 2 OR 3 IN A COLOR LOGO BAG. 67-68 CAMARO, 66-67 CHEVY II, 67-69 FIREBIRD.

GM PART #: 9418551

R-201 67-69 F-Body Glove Box Door Screw Set, (2)


R-202...... 66-67 Chevy II Glove Box Door Screw Set, (3)

67-68 F-BODY CENTER DASH PANEL RETAINER

PACKAGED WITH A COLOR LOGO HEADER CARD. 67-68 CAMARO, 67-68 FIREBIRD.

GM PART #: 3893822

W-380A 67-68 Dash Panel Retainer, Top



67-68 CENTER DASH PANEL

MANUFACTURED FROM ORIGINAL THICKNESS MATERIAL WITH AN ACCURATE PEBBLE GRAIN TEXTURED INSERT WITH BONDED BLACK MATTE FINISH,
NONE FINER! BUBBLE SLEEVED AND PACKAGED IN A COLOR LOGO BOX.

Restoration Parts

NONE FINER! BUBBLE SLEEVED AND PACKAGED IN A COLOR LOGO BOX. Officially Licensed GM Restoration Parts.

GM PART #: (WO/AC) 3891665, (W/AC) 3893821

W-380 67-68 Without AC, Black Pebble Grain, OE Material

W-380B 67-68 Without AC, W/Radio Block-off, Black Pebble Grain. (Not an original part.)

W-380C 67-68 Without All, Black Pebble Grain. (Not an original part.)

W-415 67-68 With AC, Black Pebble Grain, OE Material

Over 40 Years of Manufacturing Excellence Over 40 Years of Manufacturing Excellence Over 40 Years of Manufacturing Excellence



68 DELUXE WALNUT CENTER DASH PANEL

FINEST AVAILABLE! OE QUALITY. MANUFACTURED FROM ORIGINAL THICKNESS MATERIAL WITH AN ACCURATE STAMPED CURVATURE TO FIT THE CAMARO DASH PANEL. HIGH POLISHED EDGE TRIM, CORRECT WALNUT WOODGRAIN INSERT WITH OE FACTORY STYLE BONDING METHOD ELIMINATES WOODGRAIN SHRINKAGE AND FLIMSY CONSTRUCTION. BUBBLE SLEEVED AND PACKAGED IN A COLOR LOGO BOX.

Officially Licensed GM Restoration Parts. 68 CAMARO

GM PART #: (WO/AC) 3921857, (W/AC) 3921859

W-983 68 Without AC, Walnut, OE Material

W-983A..... Without AC, Walnut Dash & Ashtray Set W-984..... 68 With AC, Walnut, OE Material

W-984A..... With AC, Walnut Dash & Ashtray Set

68 DELUXE WALNUT WOODGRAIN ASHTRAY▲

OE QUALITY. ACCURATE REPRODUCTION. DIE STAMPED STEEL ASHTRAY WITH CORRECT BONDED WALNUT WOODGRAIN AND FULLY PLATED INNER ASSEMBLY. OUR OWN TOOLING. CORRECT PERCENTAGE GLOSS, WOODGRAIN PATTERN AND WALNUT COLOR AS OE. NONE FINER AVAILABLE! MATCHES OUR DASH PANELS. PACKAGED IN A COLOR LOGO BOX. 68 CAMARO Officially Licensed GM Restoration Parts.

GM PART #: 3921861

W-982 68 Deluxe Walnut Woodgrain Ashtray

68 DELUXE BLACK ASHTRAY A

ACCURATE REPRODUCTION. DIE STAMPED STEEL ASHTRAY WITH CORRECT PERCENTAGE GLOSS SATIN BLACK FACE AND FULLY PLATED INNER ASSEMBLY. OUR OWN NEW TOOLING. PACKAGED IN A LOGO BOX.

68 CAMARO

GM PART #: 3927460

W-982A..... 68 Camaro Deluxe Black Ashtray







67-68 F-BODY RADIO SCREW SET, CORRECT▲

ACCURATE REPRODUCTION OF ORIGINAL LOW PROFILE SCREWS THAT ATTACH RADIO TO DASH.

PACKAGED IN A COLOR LOGO POLY BAG

67-68 CAMARO, 67-68 FIREBIRD. MANY OTHER APPLICATIONS

GM PART #: 3886997

W-533 67-68 F-Body Radio Screw Set, Correct



67-68 CAMARO CENTER DASH RADIO FACE PLATE

FOR FACTORY ORIGINAL AM AND AM/FM RADIO. HEAVY POLISHED CHROME EDGE DIE-CAST REPRODUCTION WITH BONDED MATTE BLACK INSERT (USE WOODGRAIN MATTE PLATE FOR FIREBIRD). PACKAGED WITH A COLOR LOGO HEADER CARD. 67-68 CAMARO. GM PART #: 3886998

W-297 67-68 Camaro, Chrome & Black



W-213 W-197



67-68 CENTER DASH RADIO KNOBS

QUALITYREPRODUCTIONSOFFACTORYORIGINALRADIO CONTROL KNOBS FOR ORIGINAL AM AND AM/FM RADIOS. PACKAGED WITH A COLOR LOGO HEADER CARD. 67-68 CAMARO, 67 CHEVY II, 67-68 CHEVELLE, 67-69 CORVAIR, 68 FULLSIZE CHEVY.

GM PART #: 3897313

W-213 Volume & Tuner Knob, Chrome, Pair 67-68 CAMARO, 67-68 CHEVELLE.

GM PART #: SPACER 3886994, TONE 3886995

W-197 Tone & Dummy Knob, Black, Pair

69-70 DASH RADIO KNOBS

HIGHQUALITYACCURATE REPRODUCTIONS. PACKAGED WITH A COLOR LOGO HEADER CARD. 69-70 CAMARO. 69-70 NOVA, 69-70 CHEVELLE, 69-70 FULLSIZE CHEVY, 68-69 CORVETTE.

GM PART #: 3954238

W-245 Volume And Tuner Knob, Pair GM PART #: KNOB 3954239 SPACER 3954240,

W-231 Tone & Dummy Knob, Mono, Pair W-231A Tone & Fader Knob, Stereo, Pair

67-70 RADIO KNOB SETS



REPRODUCTIONS OF THE ORIGINAL RADIO KNOBS FOR CAMARO, CHEVELLE, CORVETTE, NOVA AND FULL SIZE CHEVROLET WITH FACTORY ORIGINAL AM OR AM/FM RADIOS. 67-68 CHROME PLATED DIE-CAST AND BLACK PLASTIC. 69-70 CORRECT BLACK INSERTS AND CHROME. PACKAGED FOUR PIECE SET WITH A COLOR LOGO HEADER CARD.

GM PART #: KNOB 3897313 SPACER 3886994 TONE 3886995.

W-850 67-68 Mono Radio Knob Set, 4 pcs W-855..... 67-68 Stereo Radio Knob Set, 4 pcs

GM PART #: KNOB 3954238 SPACER 3954240 TONE 3954239. 69-70 CAMARO, 69 NOVA, 69 CHEVELLE.

W-860..... 69-70 Mono Radio Knob Set, 4 pcs 69-70 CAMARO, 69-70 NOVA, 69-70 CHEVELLE, 69-70 FULLSIZE CHEVY, 68-69 CORVETTE.

W-517 69-70 Stereo Radio Knob Set, 4 pcs

Over 40 Years of Manufacturing Excellence



68 F-BODY DASH ASTRO VENT CHROME BEZEL \Lambda

CORRECT RH BEZEL, AND LH BEZEL WITH CORRECT TOP NOTCH FOR DASH CLEARANCE. PACKAGED WITH A COLOR LOGO HEADER CARD. Officially Licensed GM Restoration Parts.

Restoration PRO SHOP Series

Restoration Parts

W-564

Set

PRO SHOP

68 CAMARO, 68 FIREBIRD. GM PART #: LH - 3925741

W-512 LH Chrome Vent Bezel, With Notch

68 CAMARO, 68 FIREBIRD.

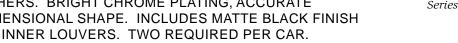
GM PART #: RH - 3937122, 3925742

W-568 RH Chrome Vent Bezel



65-77 CHROME SIDE AIR VENT BALL

SUPERIOR QUALITY REPRODUCTION UNLIKE SOME OTHERS. BRIGHT CHROME PLATING, ACCURATE DIMENSIONAL SHAPE. INCLUDES MATTE BLACK FINISH ON INNER LOUVERS. TWO REQUIRED PER CAR. PACKAGED EACH WITH A COLOR LOGO HEADER CARD.



Officially Licensed GM Restoration Parts.

67-68 CAMARO, 66-69 CHEVELLE, 65-68 FULLSIZE CHEVY, 68-77 CORVETTE, 67-72 TRUCK, 67-68 FIREBIRD.

GM PART#: 3012087, 3856472

W-553 Chrome Side Air Vent Ball, OE Quality

W-553A.... Chrome Side Air Vent Ball, Aftermarket Quality

W-566

W-553

66-69 DASH ASTRO VENT BEZEL RETAINER SET🛦

STAMPED RETAINER PLATE, SCREW CLIP AND BOTH TOP AND BOTTOM BEZEL RETAINER CHROME SCREWS. TWO REQUIRED. PACKAGED WITH A COLOR LOGO HEADER CARD. 67-68 CAMARO, 66-69 CHEVELLE, 67-69 FIREBIRD.

GM PART #: RETAINER 3885180 NUT 445347

W-566..... 66-69 Bezel Retainer, With Nut And Screws

DASH SIDE AIR VENT PULL KNOB & FERRULE 1

ACCURATE REPRODUCTIONS OF UNIQUE PARTS. FERRULES IN CLEAR OR BLACK ACRYLIC. PULL KNOBS IN BLACK WITH CORRECT THIN SHAFT AND FLUTING.

PACKAGED WITH A COLOR LOGO HEADER CARD. 68 CAMARO, 68 FIREBIRD, OTHERS.

GM PART #: KNOB 3935944 FERRULE 7740319

W-564 Dash Knob And Clear Ferrule Set

W-564B Dash Knob And Black Ferrule Set

W-562 Dash Pull Knob, Black, Pair

W-563 Dash Knob Ferrule, Clear, Pair

W-563B Dash Knob Ferrule, Black, Pair







<u>Classic Headquarters</u>

Over 40 Years of Manufacturing Excellence

1969 CAMARO DASH GRAB BAR



69 CAMARO DASH GRAB BAR KIT 🗥

69 CAMARO, EVERYTHING NEEDED INCLUDING HARDWARE. ALL PACKAGED IN ONE COLOR LOGO BOX. PARTS AVAILABLE INDIVIDUALLY.

Officially Licensed GM Restoration Parts.

W-858 69 Grab Bar Kit, W/ Hardware

DASH GRAB BAR BEZELS

69 CAMARO, HEAVY CHROME DIE CAST. Officially Licensed GM Restoration Parts.

GM PART #: RH - 3945986, LH - 3945985

W-807 69 Dash Grab Bar Bezels, Pair



W-807







W-865



69 CAMARO DASH GRAB BAR

SUPERIOR REPRODUCTION. CORRECT ORIGINAL MATERIAL, WITH QUALITY WORKMANSHIP. APPEARANCE EXACTLY LIKE ORIGINAL. ENDS MATE PERFECTLY WITH GRAB BAR BEZELS. ORIGINAL STYLE LOCKING WASHER NUTS INCLUDED. BLACK ONLY. PACKAGED WITH A COLOR LOGO HEADER CARD. 69 CAMARO.

Officially Licensed GM Restoration Parts.

GM PART #: 9787484

W-869 69 Dash Grab Handle With Nuts



PRO SHOP Series

69 CAMARO DASH EMBLEM

SUPERIOR REPRODUCTION. CHROME DIE CAST WITH BLACK AND WHITE BONDED BLACK INLAYS. INCLUDES MOUNTING CLIPS. 69 CAMARO.

Officially Licensed GM Restoration Parts.

GM PART #: 3950003

GM Restoration Parts

PRO SHOP

Series

W-864 69 Dash "Camaro" Emblem With Clips

69 GRAB HANDLE BACKING PLATES

SUPERIOR REPRODUCTION, BLACK OXIDE COATED PACKAGED WITH A COLOR LOGO HEADER CARD. 69 CAMARO.

GM PART #: 3957048

W-865 69 Grab Handle Backing Plate, Pair

69 DASH PANEL MOLDING

TRIM PANEL ABOVE GLOVE BOX USED WITH PASSENGER GRAB BAR. CORRECT BLACK RIBBED FACE WITH CHROME EDGING. ACCURATE REPRODUCTION MOUNTING HARDWARE SET INCLUDED. Restoration Parts PACKAGED IN A COLOR LOGO BOX.

Officially Licensed GM Restoration Parts.

PRO SHOP " Series

GM PART #: PLATE 3939692 FASTENER ASSEMBLY 3922826

W-331 69 Panel Trim Plate, Hardware Set Included W-331A Molding Hardware Set Only

Over 40 Years of Manufacturing Excellence Over 40 Years of Manufacturing Excellence Over 40 Years of Manufacturing Excellence



69-72 DASH SIDE AIR VENT CHROME▲

EXACT REPRODUCTION OF ORIGINAL SIDE DASH MOUNTED AIR VENT ASSEMBLY UNLIKE AVAILABLE LATE MODEL REPLACEMENTS. BRIGHT HEAVY CHROME PLATING WITH CORRECT BLACK INSERTS. EXCELLENT QUALITY, FIT AND FUNCTION. ALTHOUGH THE DIFFERENCE IS MINOR, THESE VENT ASSEMBLIES ARE ACCURATE IN EVERY DETAIL. TWO REQUIRED PER DASH. PACKAGED IN A COLOR LOGO BOX. 69 CAMARO, 69-72 NOVA, 69 FULL SIZE CHEVY.

GM PART #: 3963790, 9791237

W-274 69-72 Dash Side Air Vent Assembly



69 CAMARO DASH RADIO WOODGRAIN PLATE SET A

EMBOSSED ROSEWOOD WOODGRAIN INLAYS BONDED TO STAMPED STEEL MOUNTING PLATE. USED BEHIND RADIO KNOBS. SET PACKAGED WITH A COLOR LOGO HEADER CARD. 69 CAMARO.

GM PART #: RH - 3945978, LH - 3945979

W-384 69 Camaro Radio Trim Plates, Pair



63-75 ORIGINAL RADIO CONTROL SHAFT NUT 🗥

THIN, SPECIAL THREAD NUTS FOR NEARLY ALL EARLY GM, DELCO & MOTOROLA RADIO SHAFTS. PACKAGED WITH A COLOR LOGO HEADER CARD. 67-72 CAMARO, 63-66 CHEVY II, 68-69 NOVA, 64-69 CHEVELLE, 63-69 FULLSIZE CHEVY, 63-69 CORVAIR, 63-67 CORVETTE, 63-72 CHEVY TRUCK, 71-75 CADILLAC AND MANY OTHERS.

GM PART #: 3937646 7279805

W-588 63-75 Radio Retaining Nuts, Pair



69 CAMARO DASH WIPER & HEADLAMP SWITCH PLATE A

EMBOSSED ROSEWOOD WOODGRAIN INLAY BONDED TO STAMPED STEEL MOUNTING PLATE WITH ATTACHED STUDS.

PACKAGED WITH A COLOR LOGO HEADER CARD. 69 CAMARO.

GM PART #: 3945971

W-385 69 Camaro Wiper & Headlamp Trim Plate



69 CAMARO DASH PLATE W/ DEFROSTER OR POWER TOPA

EMBOSSED ROSEWOOD WOODGRAIN INLAY BONDED TO STAMPED STEEL MOUNTING PLATE. CORRECT FOR CONVERTIBLES WITH POWER TOP AND CARS EQUIPPED WITH REAR WINDOW DEFROSTER. PACKAGED WITH A COLOR LOGO HEADER CARD. 69 CAMARO.

GM PART #: 3945973

W-385A..... 69 Woodgrain Plate, With Defroster or Pwr Top



69-74 IN DASH ASH RECEIVER▲

ACCURATE FIT STAMPED STEEL REPRODUCTION, CORRECT SILVER CADMIUM PLATING. PACKAGED WITH A COLOR LOGO HEADER CARD. 69 CAMARO, 69-74 NOVA, 71-74 VENTURA, 73 APOLLO.

GM PART #: 3972005, PART OF ASSEMBLY 3965143


W-486 69-74 Ash Receiver, Plated





<u>Classic Headquarters</u>

Over 40 Years of Manufacturing Excellence



69 CAMARO 140 M.P.H. SPEEDOMETER▲

AUTHENTIC, OE QUALITY REPRODUCTION FACE AND NEEDLE. INCLUDES LICENSED AC LOGO. TECHNICALLY CORRECT NUMERALS AND COLORS. EACH ASSEMBLY PROFESSIONALLY CALIBRATED. PACAGED IN COLOR LOGO BOXED. 69 CAMARO.

Officially Licensed GM Restoration Parts.

GM PART #: 6492575

W-111 69 140 MPH Calibrated Speedometer Assembly



PRO SHOP

Series

SPEEDO CABLE CLIPA

SPRING STEEL CLIP HOLDS SPEEDO CABLE END TO INSTRUMENT. PACKAGED EACH WITH A COLOR LOGO HEADER CARD. 69-72 CAMARO, 69 UP WITH QUICK RELEASE.

GM PART #: 6491006

W-090 69-Up Speedo Cable Instrument Clip, Each





69 CAMARO CENTER DASH FUEL GAUGE

SUPERIOR QUALITY REPRODUCTION. INJECTION MOLDED HOUSING AS ORIGINAL (NOT THERMO-FORMED), METAL SILK SCREENED GAUGE FACE. INCLUDES: LENS HOLDER WITH CORRECT GREEN LENS, SILVER DOT NEEDLE AND INTERNAL RESISTOR. PACKAGED IN A COLOR LOGO BOX. 69 CAMARO.

Officially Licensed GM Restoration Parts.

GM PART #: 6431307

W-511..... 69 Center Dash Fuel Gauge

Restoration Parts

PRO SHOP ™
Series



GREEN LAMP LENS ASSEMBLY. FOR USE WITH CENTER DASH CLOCK AND CENTER DASH FUEL GAUGE. PACKAGED WITH A COLOR LOGO HEADER CARD. 69 CAMARO.

GM PART #: 3951214

W-589..... 69 Instrument Lens Assembly Only



69 CAMARO CENTER DASH PANEL CLOCK 🗥

ACCURATE INJECTION MOLDED REPRODUCTION HOUSING WITH NEW MODERN QUARTZ MOVEMENT. INCLUDES HARD CHROME KNOB AND SPECIAL NUT, LENS HOLDER WITH CORRECT GREEN LENS ASSEMBLY. WILL MOUNT TO ALL 69 INSTRUMENT CARRIERS. PACKAGED IN A COLOR LOGO BOX. 69 CAMARO.

Officially Licensed GM Restoration Parts. GM PART #: 3951213

W-464 69 Center Dash Clock With Quartz Movement

Parts
PRO SHOP

Series



Over 40 Years of Manufacturing Excellence





69 CAMARO AND NOVA DASH KNOB KITSA

69 DASH KNOB KIT INCLUDES EACH OF OUR HIGH QUALITY INDIVIDUALLY AVAILABLE PARTS. LIGHTER ASSEMBLY, LIGHT SWITCH KNOB WITH SHAFT, STEREO OR MONO RADIO CONTROL KNOBS AND WIPER SWITCH KNOB. SEVEN PIECE SET. PACKAGED WITH A COLOR LOGO HEADER CARD.

W-793 69 Camaro Dash Knob Kit (with stereo radio) W-794 69 Camaro Dash Knob Kit (with mono radio)

69-70 LIGHT SWITCH KNOB WITH SHAFT

69-70 CAMARO, 69-70 NOVA, 69-70 CHEVELLE, 69-70 FULLSIZE CHEVY. **GM PART #: 3954310**

W-353 69-70 Light Switch Knob, With Shaft

60-69 DASH LIGHTER AND CASELOAD

REPRODUCTION OF ORIGINAL ROCHESTER TYPE. 69 CAMARO, 69 NOVA. GM PART #: 7027625

W-421A 69 Camaro Lighter Assembly
W-421 69 Camaro Lighter Knob Only
67-68 CAMARO, 67 CHEVY II, 67 CHEVELLE, 67-69 CORVAIR,

67 FULL SIZE..

GM PART #: 7021055

W-298B Element, Insulator & Shield Assembly 67-69 CAMARO, 64-68 CHEVY II, 68-69 NOVA, 64-69 CHEVELLE, 62-69 FULLSIZE CHEVY, 60-66 CORVAIR. GM PART #: 7027910

W-421C 60-69 Rochester Lighter Caseload

56-74 DASH CASELOAD RETAINERA

NEW TOOLING 67-70 CAMARO, 62-68 CHEVY II, 69-75 NOVA, 64-69 CHEVELLE, 59-70 FULLSIZE CHEVY 56-60 PONTIAC, 64-65 TEMPEST/GTO, 67-68 FIREBIRD, 71-74 VENTURA, 64-66 CUTLASS, 65-66 OLDSMOBILE ALL, 67 TORONADO, 73 BUICK APOLLO.GM PART #: 3794299, 7002184

W-421E 56-74 Caseload Retainer

69-71 WIPER SWITCH KNOB▲

69 CAMARO, 69-71 NOVA, 69-71 CHEVELLE.

GM PART # PART OF ASSEMBLY 1993464

W-578 69-71 GM Wiper Knob





<u>Classic Headquarters</u>

Over 40 Years of Manufacturing Excellence



69 CAMARO DASH CLUSTER BULB HOLDER PLATES, PAIRA

NEW PROPRIETARY TOOLING, ACCURATE STAMPED STEEL REPRODUCTION, SEMI-GLOSS BLACK & PLATED. PACKAGED PAIR WITH A COLOR LOGO HEADER CARD. 69 CAMARO

GM PART #: 6482854

R-155 69 Camaro Dash Bulb Holder Plates, Pair



69 CAMARO DASH CLUSTER LAMP LENS PLATES, PAIR ...

NEW PROPRIETARY TOOLING. ACCURATE REPRODUCTION STAMPED STEEL WITH CORRECT BLACK AND WHITE PAINT. INCLUDES GREEN LENS. PACKAGED PAIR WITH A COLOR LOGO HEADER CARD, 69 CAMARO **GM PART #: 6482855**

R-156 69 Camaro Dash Lamp Lens Plates, Pair



68-69 F-BODY ASTRO VENT SCREW SET, CORRECT▲

ACCURATE REPRODUCTION OF ORIGINAL SCREWS TO ATTACH ASTRO VENT DUCTING TO COWL. CORRECT 3/4" OVERSIZED FLAT HEAD, SILVER CAD PLATED. PACKAGED IN SET OF 6 WITH A COLOR LOGO HEADER CARD. 68-69 CAMARO, 68-69 FIREBIRD.

GM PART #: FISHER BODY SUPPLIED

W-528 68-69 F-Body Astro Vent Screw Set, Correct, 6



69 UNDER DASH STEERING COLUMN COVER

ACCURATE REPRODUCTION, INJECTION MOLDED WITH CORRECT GRAIN, COLOR AND PERCENTAGE GLOSS AS OE. PROPRIETARY TOOLING PACKAGED WITH A COLOR LOGO HEADER CARD. 69 CAMARO **GM PART #: 3935995**

W-968..... 69 Camaro Under Dash Steering Coumn Cover



69 UNDER DASH STEERING COLUMN **COVER MOUNTING SET**

HARDWARE SET INCLDES CORRECT SCREWS AND J NUTS TO ATTACH STEERING COLUMN COVER TO INSTRUMENT HOUSING. PACKAGED IN A COLOR LOGO POLY BAG. 69 CAMARO

H-112..... 69 Camaro Under Dash Column Cover Mounting Set



55-79 GLOVE BOX DOOR STOP BUMPER 🛦

ACCURATE REPRODUCTION OF ORIGINAL BUMPER ATTACHES TO END OF GLOVE BOX DOOR ARM. PACKAGED WITH A COLOR LOGO HEADER CARD. 67-69 CAMARO, 62-68 CHEVY II, 69-79 NOVA, 64-65 CHEVELLE, 67-76 FULLSIZE CHEVY, 55-57 CHEVY, 70-77 ASTRE, 67-69 FIREBIRD.

GM PART #: 4566397

R-280....GM Glove Box Door Stop Bumper

Over 40 Years of Manufacturing Excellence





- * Crisp defined details
- * Urethane and dense foam construction over sculpted thermo-plastic spines
- * One piece contour formed steel reinforcement
- * Accurate profiles and dimentions
- * Pad covers exposed VIN # plate rivets perfectly
- * Factory fit to instrument and metal dash panels

69 CAMARO OEM STYLE MOLDED DASH PAD ...

SIX YEARS OF DEVELOPMENT WENT INTO MAKING THIS OEM STYLE MOLDED DASH PAD WITH OUR OWN PROPRIETARY TOOLING. CORRECT GRAIN PATTERN AND STITCHING. FAR SUPERIOR FIT TO ANY OTHER REPRODUCTION DASH PAD. SUPERIOR QUALITY CONSTRUCTION FITS AS GOOD IF NOT BETTER THAN ORIGINAL FACTORY.

PACKAGED IN A HEAVY DOUBLE WALL LOGO BOX.

69 CAMARO

GM PART #: 3935941

W-030 69 Camaro OEM Style Molded Dash Pad Without A/C- Black

GM PART #: 3939653

W-030A..... 69 Camaro OEM Style Molded Dash Pad With A/C- Black

69 CAMARO DASH PAD CLIP 🗥

EXACT SPRING STEEL REPRODUCTION. SET OF 6 CLIPS. PACKAGED WITH A COLOR LOGO HEADER CARD. AVAILABLE IN BULK. 69 CAMARO.

GM PART #: 12338152

W-073 69 Camaro Dash Pad Clip Set (6 pcs) W-073A.... 69 Camaro Dash Pad Clip, Each (bulk)





Over 40 Years of Manufacturing Excellence







R-496

69-70 HEATER CONTROL PANEL LENS

CRYSTAL CLEAR ACRYLIC LENS WITH CORRECT GREEN SCRIPTS FOR CAMARO, INCLUDES A NEW DIE CUT AUTOMOTIVE GRADE BLACK BACKING PLATE PAPER, PACKAGED WITH A COLOR LOGO HEADER CARD, 69 CAMARO, 69-70 NOVA.

GM PART #: 3946918

W-497 69-70 Heater Control Lens Without AC GM PART #: PART OF ASSEMBLY 6273372 / 3959085

W-497A 69-70 Heater Control Lens With AC

71-74 NOVA HEATER CONTROL PANEL LENS

CRYSTAL CLEAR ACRYLIC LENS WITH CORRECT WHITE SCRIPTS FOR NOVA. INCLUDES A NEW DIE CUT BLACK AUTOMOTIVE GRADE BACKING PLATE PAPER.

PACKAGED WITH A COLOR LOGO HEADER CARD. 71-74 NOVA.

GM PART #: 3984609

R-497 71-74 Nova Heater Control Lens Without AC

GM PART #: 3984658, 6273379

R-498...... 71-74 Nova Heater Control Lens With AC

69-74 WHITE HEATER CONTROL PANEL LENS

CUSTOM CRYSTAL CLEAR ACRYLIC LENS WITH BLACK SCRIPTS AND MOISTURE RESISTANT WHITE BACKING PAPER ADDS THAT CUSTOM TOUCH TO YOUR DASH. A GREAT ACCENT TO WHITE FACE GAUGES. PACKAGED WITH A COLOR LOGO HEADER CARD. 69 CAMARO, 69-74 NOVA.

GM PART #: PART OF ASSEMBLY 627337 / 3929078, 356199

R-495...... 69-74 White Heater Control Lens Without AC GM PART #: PART OF ASSEMBLY 6273372 / 3959085

R-496...... 69-74 White Heater Control Lens With AC



65-89 HEATER CONTROL KNOB SET, 4 PIECES 1

CORRECT PLASTIC CHROME PLATED HEATER CONTROL KNOBS. SOLD IN SET OF FOUR.

PACKAGED WITH A COLOR LOGO HEADER CARD.

67-81 CAMARO, 69-79 NOVA, 65-89 FULL SIZE CHEVY, 67-69 CHEVELLE

GM PART #: 7295955

R-426...... 65-89 Heater Control Knob Set, Chrome, 4 Pieces



69-79 HEATER CONTROL LENS CLIP SET, 3 PIECES▲

EXACT REPRODUCTION SPRING CLIP FOR INSTALLING HEATER CONTROL LENS, SOLD IN SET OF THREE.

PACKAGED WITH A COLOR LOGO HEADER CARD.


69-76 CAMARO, 69-74 NOVA WITH AC, 69-79 NOVA WITHOUT AC, 69-70 FULL SIZE CHEVY

GM PART #: NOT SERVICED, ONLY SOLD AS ASSEMBLY

R-410 69-79 GM Heater Control Lens Clip Set, 3 Pieces

Over 40 Years of Manufacturing Excellence





70-81 CAMARO HEATER CONTROL LENSES WITH BACKING PAPER 🕰

CRYSTAL CLEAR ACRYLIC LENS WITH CORRECT WHITE SCRIPTS WITH CORRECT PANTONE COLORS WHERE REQUIRED EXACTLY AS ORIGINAL. INCLUDES A NEW DIE CUT AUTOMOTIVE GRADE BLACK BACKING PAPER. *NOTE ALL LENSES WILL INTERCHANGE ON ANY 70-81 CAMARO CONTROL* PACKAGED WITH A COLOR LOGO HEADER CARD

GM PART #: NOT SERVICED, ONLY SOLD AS ASSEMBLY

R-415 ... 70-72 Heater Control Lens W/O AC R-421 ... 73 Heater Control Lens With AC R-416 ... 73-79 Heater Control Lens W/O AC R-422...74-75 Heater Control Lens With AC R-417.... 80-81 Heater Control Lens W/O AC R-423...76-79 Heater Control Lens With AC R-424 ... 80-81 Heater Control Lens With AC R-420... 70-72 Heater Control Lens With AC

77-81 CAMARO HEATER CONTROL BACKING PLATE 🗥

PROPRIETARY TOOLING. INJECTION MOLDED HEATER CONTROL BACKING PLATE. INCLUDES BUILT-IN LENS RETAINING CLIPS. REPLACES COMMONLY BROKEN HEATER CONTROL SWITCH MOUNT (WITH OR WITHOUT AIR CONDITIONING) EASILY AND RELIABLY.

PACKAGED WITH A COLOR LOGO HEADER CARD. 77-81 CAMARO

GM PART #: NOT SERVICED, ONLY SOLD AS ASSEMBLY

R-425 77-81 Camaro Heater Control Backing Plate, All





Classic Headquarters Over 40 Years of Manufacturing Excellence



67-74 WITH AC DELETE SET, CUSTOM▲

QUALITY DIE STAMPED STEEL PLATES BLOCK OFF BLOWER MOTOR AND HEATER BOX/AC FIREWALL OPENINGS. FOR CUSTOM APPLICATIONS WITH FACTORY AIR CONDITIONING, INCLUDES REPRODUCTION BLOWER MOTOR COVER AND A CUSTOM BLOCK OFF PLATE WITH SAME APPEARANCE AS WITHOUT AC ORIGINAL PLATE. FOR ALL FIREWALLS WITH ORIGINAL AC CUT-OUT. PACKAGED WITH A COLOR LOGO HEADER CARD. 67-69 CAMARO, 68-74 NOVA, 67-69 FIREBIRD, 71-74 VENTURA, 74 GTO.

GM PART #: BLOWER 3823111 - FIREWALL NONE

W-899 67-74 GM AC Delete Firewall Set

65-74 OE STYLE REPRODUCTION HEATER DELETE FIREWALL SET \Lambda



TECHNICALLY CORRECT DIE STAMPED STEEL REPRODUCTION SET OF THE ORIGINAL RARE FACTORY BLOCK OFF PLATES FOR THE FIREWALL HEATER ASSEMBLY AND BLOWER MOTOR OPENINGS. (2 PIECE SET). (NOTE: NOT FOR USE WITH FACTORY AC OPTIONED CARS - USE W-899) PACKAGED WITH A COLOR LOGO HEADER CARD. 67-81 CAMARO. 68-79 NOVA, 68-72 CHEVELLE, 65-70 FULLSIZE CHEVY, 67-81 FIREBIRD, 66-70 ALL PONTIAC, 71-72 TEMPEST/GTO, 71-72 GRAND PRIX, 71-74 VENTURA, 74 GTO, 65-70 OLDSMOBILE

ALL EXC.TORONADO, 71-72 CUTLASS, 65-71 SKYLARK, 65-70 FULLSIZE BUICK, 73 APOLLO.

GM PART #: BLOWER 3823111 FIREWALL 3909136

W-808 65-74 GM Heater Delete Firewall Set

68-81 HEATER CORE SEAL WITHOUT A/C (2" CORE)▲

DENSE, FORM FITTING MOLDED REPRODUCTION AS ORIGINAL. SEALS HEATER CORE TUBES TO FIREWALL WITH 2" HEATER CORE.

PACKAGED WITH A COLOR LOGO HEADER CARD.

68-69 CAMARO (EXC. 396), 70-81 CAMARO, 68-79 NOVA, 68-81 FIREBIRD. GM PART #: 3929024

R-320...... 68-81 GM Heater Core Seal Without A/C (2" Core)

64-68 HEATER CORE SEAL WITHOUT A/C(2-1/2" CORE)

DENSE, FORM FITTING MOLDED REPRODUCTION AS ORIGINAL, SEALS HEATER CORE TUBES TO FIREWALL WITH 2-1/2" HEATER CORE. PACKAGED WITH A COLOR LOGO HEADER CARD.

67-68 CAMARO (EXC. 396), 64-67 CHEVELLE, 64-67 EL CAMINO. 64-70 FULLSIZE CHEVY, 68 NOVA, 67-68 FIREBIRD, 64-67 A-BODY.

GM PART #: 9776917

R-321 64-68 GM Heater Core Seal Without A/C (2-1/2" Core)



Over 40 Years of Manufacturing Excellence



ALUMINUM THERMOSTAT HOUSING

FAITHFUL REPRODUCTION IN HIGH GRADE CAST ALUMINUM INCLUDES CAST GM PART NUMBER AS ORIGINAL. GASKET INCLUDED. PACKAGED IN A COLOR LOGO BOX. 67-69 CAMARO, 66-68 CHEVY II, 69-73 NOVA, 66-73 CHEVELLE, 66-73 FULLSIZE CHEVY, 66-73 CORVETTE. Officially Licensed GM Restoration Parts.

GM PART #: 3877660

W-544 Chevy Thermostat Housing, Aluminum



Restoration Parts

65-74 HEATER BOX FIREWALL COVER

OUR OWN NEW TOOLING, EXACT STAMPING COATED BLACK. 67-81 CAMARO (EXC BB), 68-79 NOVA, 68-72 CHEVELLE, 65-70 FULLSIZE CHEVY, 67-81 FIREBIRD, 6-70 ALL PONTIAC, 71-72 TEMPEST/GTO, 71-72 GRAND PRIX, 71-74 VENTURA, 74 GTO, 65-70 OLDSMOBILE ALL EXC.TORONADO, 71-72 CUTLASS, 65-71 SKYLARK, 65-70 FULLSIZE BUICK, 73 APOLLO.

GM PART #: 3016905, 3013588

W-960 65-74 GM Heater Box Cover



67-70 BB HEATER BOX FIREWALL COVER

OUR OWN NEW TOOLING. ACCURATE STAMPING, FULLY ASSEMBLED WITH COVER PLATE, SEAL, AND CORRECT HARDWARE. FIREWALL TUBE BLOCKOFF SEAL INCLUDED. COATED BLACK. 67-69 CAMARO, 70 NOVA.

GM PART #: 3016905 COVER, 3906096 PLATE, 3906094 FIREWALL SEAL, 3906095 TUBE SEAL

W-961 GM BB Heater Box With Seal Cover Assembly



BIG BLOCK HEATER BOX TUBE FLANGE PLATE

SHOW QUALITY STAMPING. SHARP & CRISP BENDS. ORIGINAL THICKNESS. 67-69 CAMARO, 70 NOVA.

GM PART #: 3906096

W-631 67-70 GM Heater Box Tube Flange Plate



67-70 BB HEATER BOX COVER SEAL SET ...

DIE STAMPED, HEAVY COMPRESSION MATERIAL HEATER TUBE AND FIREWALL BLOCK OFF SEALS. FLANGE FEATURES SHARP & CRISP BENDS. ORIGINAL THICKNESS. 67-69 CAMARO, 70 NOVA.

W-963 GM BB Heater Box Seal Set, (2 peices)



62-83 WITHOUT A/C HEATER RESISTOR, CORRECT A

ACCURATE REPRODUCTION OF ORIGINAL UNLIKE OTHERS, FEATURES CORRECT RESISTANCES FOR PROPER BLOWER MOTOR OPERATION. PACKAGED IN A COLOR LOGO BOX. 67-83 CAMARO, 62-68 CHEVY II. 69-79 NOVA, 64-72 CHEVELLE, 38-70 FULL SIZE CHEVY, 62-80 CORVETTE, 67-83 FIREBIRD.GM PART #: 3929052

R-315 GM Heater Box Blower Resistor Without A/C, Correct





Over 40 Years of Manufacturing Excellence

SPOILER MOUNTING
SPOILER MOUNTING
TEMPLATE INCLUDED!



CAMARO AND FIREBIRD OF QUALITY REAR SPOILERS

FAITHFUL REPRODUCTIONS WITH SUPERIOR QUALITY ORIGINAL MATERIALS AND CONSTRUCTION. HIGH STRENGTH, ORIGINAL APPEARANCE AND EXACT FIT. CRAFTED WITH PRECISION STEEL TOOLING FROM THERMOSET FIBERGLASS AND RESIN (SMC) MELTED, COMPRESSED AND FORMED TO ORIGINAL DIMESIONAL THICKNESS AND SPECIFICATIONS JUST AS FACTORY ORIGINAL. EXCEPTIONALLY CLEAN AND STRAIGHT. INCLUDES ACCURATELY POSITIONED STUD BOLTS (FOUR WITH 'DOGPOINT' ENDS) AND EIGHT FUNCTIONAL FLANGE NUTS. INCLUDED REAR DECK LID SPOILER MOUNTING TEMPLATE FROM CLASSIC

emplates TEMPLATES MAKES LOCATING AND DRILLING NECESSARY SPOILER MOUNTING HOLES IN THE DECK LID QUICK. EASY AND PROFESSIONAL. PACKAGED INSIDE BOX WITH SPOILER. EACH SPOILER PACKAGED IN A SPECIFICALLY DESIGNED HEAVY WALLEND CUSHIONED LOGO BOX SUITABLE FOR RE-SHIPMENT. EACH

LASSIC

BOX IMPRINTED WITH A HIGHLY VISIBLE COLOR 'TEMPLATE INCLUDED' 67-68 CAMARO & FIREBIRD.

GM PART #: 3916633

W-940 67-68 Camaro Rear Spoiler With Template

69 CAMARO & FIREBIRD. GM PART #: 3949798

W-941..... 69 Camaro Rear Spoiler With Template

PRO SHOP ™

Series



GM MARK OF EXCELLENCE DOOR DECALS

CORRECT COLORED EMBOSSED METAL FOIL DOOR JAMB EMBLEM. ACCURATE REPRODUCTION. SELF ADHESIVE BACK. PACKAGED EACH WITH A COLOR LOGO HEADER CARD.

Officially Licensed GM Restoration Parts.

GM PART #: NOT AVAILABLE

67 CAMARO, 67 NOVA, 67 CHEVELLE, 67 FULLSIZE CHEVY **PRO SHOP** AND MANY OTHER 1967 GM CARS.

Series

Restoration Parts

W-856..... 67 (Agua) GM Mark of Excellence Door Decal 68-70 GM ALL.

W-857 68-70 (Blue) GM Mark of Excellence Door Decal

Over 40 Years of Manufacturing Excellence





67-69 CAMARO FRONT SPOILER, SHOW QUALITY A

EXCELLENT REPRODUCTIONS OF GM SPOILERS. ORIGINAL HIGH QUALITY MATERIAL. UNLIKE SOME OTHERS, OUR SHOW QUALITY SPOILERS ARE NOT TOO GLOSSY, TOO THIN, TOO BRITTLE, OR ARRIVE SCRATCHED! EACH SPOILER INDIVIDUALLY PLASTIC SLEEVED AT TIME OF MANUFACTURE FOR FINISH PROTECTION.

GM PART #: 3943249 W-366 67-68 Camaro Front Spoiler, Show Quality

Reproduction

GM PART #: 3938689 W-367...... 69 Camaro Front Spoiler, Show Quality Reproduction

67-69 CAMARO FRONT SPOILER, DRIVER GRADE

REPRODUCTIONS OF GM SPOILERS. UNLIKE SOME OTHERS, OUR SPOILERS ARE NOT TOO GLOSSY, OR ARRIVE SCRATCHED! EACH SPOILER INDIVIDUALLY PLASTIC SLEEVED AT TIME OF MANUFACTURE FOR FINISH PROTECTION. THESE SPOILERS A GOOD LESS EXPENSIVE ALTERNATIVE FOR THE DRIVEN CAR.

GM PART #: 3943249 W-65267-68 Camaro Front Spoiler, Quality Reproduction

GM PART #: 3938689 W-65569 Camaro Front Spoiler, Quality Reproduction

CAMARO FRONT SPOILER MOUNTING BRACKET SETS

QUALITY WORKMANSHIP AND ATTENTION TO DETAIL MAKE THESE HIGHLY ACCURATE REPRODUCTIONS SUPERIOR. COMPETITIVELY PRICED WITH INFERIOR QUALITY AND DESIGNED PRODUCTS. EACH SET INCLUDES ONE CENTER AND TWO OUTER BRACES.

PACKAGED WITH A COLOR LOGO HEADER CARD.

67-68 CAMARO

GM PART #: CENTER BRACE 3943253,

CORNER BRACES 3943251


W-221.....67-68 Camaro Front Spoiler Bracket Set

69 CAMARO

GM PART #: CENTER BRACE 3938690,

CORNER BRACES 3938691

W-22269 Camaro Front Spoiler Bracket Set





Classic Headquarters Over 40 Years of Manufacturing Excellence

Over 40 Years of Manufacturing Excellence Compared to the second of the



W-962

67 SS-350 GAS CAP

INCLUDES ATTACHED CABLE ASSEMBLY (NOT SHOWN). PLASTIC SLEEVED AND



Restoration Parts

PACKAGED IN A COLOR LOGO BOX. 67 CAMARO. **Officially Licensed GM Restoration Parts.**

GM PART #: 3910045

W-259 67 SS 350 Gas Cap



67-68 SUPER SPORT GAS CAPA PRO SHOP Serie

INCLUDES ATTACHED CABLE ASSEMBLY. PLASTIC SLEEVED AND PACKAGED IN A COLOR LOGO BOX. 67-68 CAMARO.

Officially Licensed GM Restoration Parts.

GM PART #: 3910045

W-258 67-68 SS Gas Cap



67-68 RALLYSPORT GAS CAP

PRO SHOP ™
Series

INCLUDES ATTACHED CABLE ASSEMBLY. PLASTIC SLEEVED AND PACKAGED IN A COLOR LOGO BOX. 67-68 CAMARO.

Officially Licensed GM Restoration Parts.

GM PART #: 3910189

W-257 67-68 RS Gas Cap

67-68 CAMARO STANDARD GAS CAPA

SUPERIOR REPRODUCTION OF ORIGINAL STANDARD GAS CAP. PRIMERED, READY TO PAINT TO MATCH BODY COLOR. PROPER FIT TO BODY WITH CORRECT CONTOURS AS ORIGINAL. PACKAGED WITH A COLOR LOGO HEADER CARD. 67-68 CAMARO.

GM PART #: 3910043

W-962 67-68 Camaro Standard Gas Cap



Over 40 Years of Manufacturing Excellence



67-68 F-BODY FUEL FILLER NECK A

OUR OWN TOOLING, FAITHFUL REPRODUCTION ALLOWS FOR CORRECT ALIGNMENT OF THE GAS CAP. PACKAGED WITH A COLOR LOGO HEADER CARD.

67-68 CAMARO, 67-68 FIREBIRD.

GM PART #: 3893113

W-969..... 67-68 F-Body Fuel Filler Neck



67-69 F-BODY FUEL TANK STRAPS

ACCURATE STAMPING. CORRECT ORIGINAL FINISH AND MATERIAL. NORTH AMERICAN MADE.

PACKAGED WITH A COLOR LOGO HEADER CARD. 67-69 CAMARO, 67-69 FIREBIRD.

GM PART #: 3908341

W-616 67-69 F-Body Fuel Tank Straps, Pair



70-73 F-BODY FUEL TANK STRAPS

ACCURATE STAMPING. CORRECT ORIGINAL FINISH AND MATERIAL, NORTH AMERICAN MADE. PACKAGED WITH A COLOR LOGO HEADER CARD.

70-73 CAMARO. 70-73 FIREBIRD.

GM PART #: 3965632

W-52270-73 F-Body Fuel Tank Straps, Pair

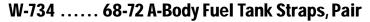


68-72 A-BODY FUEL TANK STRAPS

ACCURATE STAMPING. CORRECT ORIGINAL FINISH AND MATERIAL, NORTH AMERICAN MADE. PACKAGED WITH A COLOR LOGO HEADER CARD. 68-72 CHEVELLE, 68-72 TEMPEST/GTO, 68-72 SKYLARK,

GM PART #: 398235, 401794

68-72 CUTLASS.





F-BODY FUEL TANK ANTI-SOUEAK KIT 🗘

USED TO CUSHION GAS TANK FROM BODY AND STRAPS TO REDUCE METAL TO METAL NOISE. 5 PIECE SET. PACKAGED WITH A COLOR LOGO HEADER CARD. 67-69 CAMARO, 67-69 FIREBIRD.

GM PART #: 3785997




W-862 Fuel Tank Anti Squeak Kit

UNIVERSAL GM FUEL TANK ANTI-SQUEAK KIT 🗘 USED TO CUSHION GAS TANK FROM BODY AND STRAPS TO REDUCE METAL TO METAL NOISE. CUSIONS ARE 38" LONG AND INCLUDES TANK ANTI-POP PAD. 5 PIECE SET. CUT TO LENGTH. PACKAGED WITH A COLOR LOGO HEADER CARD. 58-88 GM PRODUCTS.

GM PART #: N/A

W-862A..... 58-88 Universal Fuel Tank Anti Squeak Kit



67-69 F-BODY / 68-74 NOVA TRANSMISSION CROSSMEMBERS

EXCLUSIVE! PROPRIETARY TOOLING. NOT YOUR GENERIC AFTERMARKET PARTS. EACH REPRODUCTION HAS THE CORRECT SHAPE AND DESIGN OF THE ORIGINALS FOR THE APPLICATIONS LISTED. ACCURATE STAMPING FROM HEAVY OF GAUGE STEEL, UNLIKE OTHERS, WITH CORRECT SPOT WELDS AND APPEARANCE. BLACK EDP COATED.



67-69 CAMARO / 68-74 NOVA STANDARD TRANSMISSION CROSSMEMBER

67-69 CAMARO, 68-74 NOVA. (ALL WITHOUT BB, WITHOUT TH-400). GM PART #: 3899006

W-952 67-74 Standard Crossmember



67-69 CAMARO / 68-74 NOVA TH-400 **CROSSMEMBER**

CORRECT FOR 67-69 CAMARO AND 68-72 NOVA WITH TH-400. **GM PART #: 3912573**

W-954 67-72 Crossmember TH-400



67-69 FIREBIRD TH-400 CROSSMEMBER & NON-ORIGINAL 67-69 CAMARO WITH SBA

CORRECT FOR 67-69 FIREBIRD WITH TH-400. BRACKET IS OFFSET ON THE TUBE AND LONGER UNLIKE THE CAMARO CROSSMEMBER WITH A SHORTER CENTERED MOUNTING BRACKET. WILL WORK FOR SMALL BLOCK CAMAROS WITH TH-400 TRANSMISION. 67-69 FIREBIRD. GM PART #: 3914856

W-951 67-69 Firebird TH-400 Crossmember



67-69 CAMARO/68-74 NOVA BB **CROSSMEMBER**

TECHNICALLY CORRECT FOR BIG BLOCK 4 SPEED 67-69 CAMARO AND 68-72 NOVA. GM PART #: 3912570

W-950 67-72 Big Block 4 Speed Crossmember



65-70 CHEVY ENGINE LIFT BRACKETS 🗥

HEAVY STAMPED STEEL. ACCURATE REPRODUCTION OF ORIGINALS FOR LISTED APPLICATIONS WITH STAMPED ORIGINAL MARKINGS.

PACKAGED WITH A COLOR LOGO HEADER CARD. 65-70 ALL CHEVROLET SMALL BLOCK.

GM PART #: FRONT - 3923240. REAR - 3923243

W-931 65-70 SB Chevy Engine Lift Bracket Set

65-70 BIG BLOCK ALL

GM PART #: PART OF ASSEMBLY

W-930 65-70 BB Chevy Engine Lift Bracket Set







OE QUALITY SPEEDO CABLE ASSEMBLY (WITH CORRECT INSTALLED FIREWALL GROMMET)

MANUFACTURED TO EXACT ORIGINAL FACTORY SPECIFICATIONS. COMPLETE ASSEMBLY WITH HIGH QUALITY FIREWALL CABLE GROMMET PRE-INSTALLED SOLVES THE DIFFICULTY OF INSTALLING THE GROMMET WITHOUT DESTROYING IT, OR THE CABLE! ORIGINAL APPEARANCE WITH CORRECT STYLE FITTINGS, CRIMP STYLE, CASING MATERIAL AND INNER CABLE. CORRECT REPRODUCTION FIREWALL GROMMET WITH HIGH TENSION THREE TAB SPRING STEEL INSERT HOLDS GROMMET FIRMLY TO FIREWALL. SHOW QUALITY. READY TO INSTALL. PACKAGED WITH A COLOR LOGO HEADER CARD. NUMEROUS OTHER APPLICATIONS, CHECK REQUIRED LENGTH, GROMMET SIZE AND END DESIGN. 67-68 CABLES SCREW TO SPEEDOMETER AND 69 CABLES ARE SLIP ON WITH A RETAINING CLIP.

W-870 67-68 Camaro Cable Assembly, With	Grommet, 58"
W-871 67-68 Camaro Cable Assembly, With	Grommet, 69"
W-873 67-68 Camaro Cable, Lower 23.5" (w/	o grommet)
W-872 67-68 Camaro Cable Assembly, With	Grommet, 73"
W-874 67-68 Camaro Cable Assembly, Uppe	r, With Grommet, 37.5"
W-876 69 Camaro Cable Assembly, With Gro	ommet, 62"
W-877 69 Camaro Cable Assembly, With Gro	ommet, 71"

SPEEDO CABLE FIREWALL GROMMETA

ACCURATE REPRODUCTION OF THE ORIGINAL FIREWALL SPEEDO CABLE GROMMET. CORRECT HIGH TENSION SPRING STEEL FIREWALL GROMMET INSERT HOLDS GROMMET FIRMLY TO FIREWALL UNLIKE INFERIOR OTHERS. SHOW QUALITY. ALL GM WITH ONE INCH DIAMETER FIREWALL HOLE. PACKAGED WITH A COLOR LOGO HEADER CARD. 67-69 CAMARO, 67-69 FIREBIRD, ALL GM WITH 1" HOLE. GM PART #: 3792008, 3900894, 3884967

W-875 Speedo Cable Firewall Grommet







AUTOMATIC FLOOR SHIFTER ASSEMBLY

100% COMPLETE SHIFTER ASSEMBLY FOR CONSOLE EQUIPPED CARS. FOR ALL TWO AND THREE SPEED TRANSMISSIONS. INCLUDES BRIGHT HEAVY CHROME DIE-CAST HANDLE, HANDLE COVER WITH CORRECT GRAIN PATTERN AND SILVER MYLAR ACCENT BANDS, POLISHED STAINLESS PULL-UP MECHANISM AND SPRING. STAMPED BASE, WITH NEUTRAL SAFETY SWITCH BRACKET AND SWITCH SCREWS, SHIFT CABLE ADJUSTING BRACKET WITH ATTACHED CABLE STUD, CORRECT SPACERS, BUSHINGS, WAVE WASHERS AND ALL HARDWARE. FULLY ASSEMBLED, READY TO INSTALL. NO OTHER PARTS NECESSARY. BASE ASSEMBLY AND ALL COMPONENTS INCLUDE PLATED FINISHES TO ENSURE A CONCOURS APPEARANCE. PACKAGED IN A DOUBLE WALL LOGO BOX.

Officially Licensed GM Restoration Parts.

68-69 CAMARO. GM PART #: SHIFTER ASSEMBLY 3920267

W-625 68-69 Camaro A/T Shifter Assembly

Officially Licensed GM Restoration Parts.

70-72 CAMARO. GM PART #: SHIFTER ASSEMBLY 3972240

W-640 70-72 Camaro A/T Shifter Assembly

68-72 CHEVELLE. GM PART #: SHIFTER ASSEMBLY 3952863 Officially Licensed GM Restoration Parts.

W-630 68-72 Chevelle A/T Shifter Assembly







NEUTRAL SAFETY AND BACKUP LIGHT SWITCHA

EXACT REPLACEMENT WITH OF QUALITY.

68-72 CAMARO, 68-72 CHEVELLE, 67-69 FULL SIZE

GM PART#: 1993434

W-373B..... 68-72 Neutral Safety Switch

67-69 F-BODY SHIFT TUNNEL REPAIR PANEL

DIE STAMPED REPAIR PANEL FOR COMMONLY DAMAGED FLOOR TUNNEL HUMP AT THE SHIFTER LOCATION. ORIGINAL GAUGE. ACCURATE STAMPING. EDP COATED. OVERALL SIZE: 19 1/2" LENGTH 6" HEIGHT. PACKAGED BUBBLE WRAPPED IN A LOGO BOX.

67-69 CAMARO, 67-69 FIREBIRD.

GM PART #: PART OF FISHER BODY ASSEMBLY

W-832 67-69 F-Body Shift Tunnel Repair Panel

Over 40 Years of Manufacturing Excellence



AUTO FLOOR SHIFTER HANDLE ASSEMBLY

BEAUTIFUL CHROME PLATED DIECAST REPRODUCTION OF THE ORIGINAL HORSESHOE AUTOMATIC FLOOR SHIFTER HANDLE. INCLUDES CORRECT GRAINED BLACK HANDLE COVER WITH SILVER MYLAR ACCENT BANDS AND ACCURATE REPRODUCTION OF THE INNER SHIFT HANDLE PULL-UP MECHANISM ASSEMBLY WITH POLISHED

STAINLESS ARMS. SHOW QUALITY, SPRING, SELECTOR BAR WITH RETAINING CLIPS INCLUDED.



Officially Licensed GM Restoration Parts.

GM PART #: HANDLE 3920269, HANDLE COVER 3920270, CONTROL LEVER ASSEMBLY (PULL-UP

MECHANISM) 3920271

68-72 CAMARO, 68-72 CHEVELLE, 70-72 MONTE CARLO, 68-69 FULLSIZE CHEVY.

W-622 68-72 Pull-Up Mechanism, Stainless

68-72 CAMARO, 68-72 CHEVELLE, 68-69 FULLSIZE CHEVY.

W-575 68-72 Shifter Handle With Handle Cover

68-72 CAMARO, 68-72 CHEVELLE, 68-69 FULLSIZE CHEVY.

W-624 68-72 Shifter Handle Assembly (handle, cover, pull-up, fully assembled)

68-72 OE QUALITY REPRODUCTION AUTO FLOOR SHIFT CABLE (WITH CORRECT FLOOR GROMMET)

OE QUALITY TECHNICALLY CORRECT REPRODUCTION CABLE ASSEMBLY. FOR RESTORERS AND HIGH PERFORMANCE APPLICATIONS. HIGH QUALITY ENSURES SMOOTH CABLE OPERATION AND ELIMINATES BINDING AND END SEPARATION SOMETIMES EXPERIENCED IN LESSER QUALITY GENERIC IMPORTS. WITH ORIGINAL APPEARANCE TUBE CRIMPS, SHIELD (CASING), FITTINGS, BOOT AND CABLE LINKS. INCLUDES AN INSTALLED TECHNICALLY CORRECT THRU-FLOOR RUBBER GROMMET WITH A HEAVY SPRING STEEL SPINE INSERT. THREE CORRECT SPRING STEEL MOUNTING TABS ENSURE GROMMET REMAINS FIRMLY ATTACHED TO FLOOR, EVEN UNDER THE MOST "ACTIVE" SHIFTER MOVEMENTS.

68-72 CAMARO, 68-72 CHEVELLE.

GM PART #: 3956765

W-810 68-72 Automatic Floor Shift Cable (with grommet)



67-81 CLUTCH ROD FIREWALL COVER & SEAL SET 🗥

ACCURATE REPRODUCTION. DIE STAMPED STEEL BLOCK OFF PLATE USED ON ALL FACTORY AUTOMATIC EQUIPPED CARS. BLOCKS & SEALS WHAT WOULD OTHERWISE BE THE FIREWALL CLUTCH UPPER PUSH ROD OPENING. ORIGINAL STYLE AND APPEARANCE. DIE MOLDED HEAVY SEAL INCLUDED. 67-81 CAMARO, 68-79 NOVA, 67-81 FIREBIRD, 71-74 VENTURA, 74 GTO, 73-74 APOLLO.

GM PART #: COVER 3886689 SEAL 3903466

W-769 67-81 Firewall Clutch Rod Cover & Seal Set



W-624 (both)







<u>Classic Headquarters</u>

Over 40 Years of Manufacturing Excellence

ters Inc.



64-72 TH-400 SHIFT CABLE MOUNTING BRACKET

CORRECT SILVER CADMIUM PLATED SHIFT CABLE TRANSMISSION MOUNTING BRACKET FOR TH-400 AUTOMATIC FLOOR SHIFT CARS. PACKAGED WITH A COLOR LOGO HEADER CARD.

68-69 CAMARO, 68-72 CHEVELLE, 68-69 FULL SIZE CHEVY.

GM PART #: 3945494

W-971..... 64-72 TH-400 Shift Cable Mount Bracket



TH-350/TH-400 TRANS GEAR SELECTOR LEVER

ACCURATE PLATED REPRODUCTION USED WITH ALL FLOOR MOUNTED FACTORY TH-350 AND 400 AUTOMATIC SHIFTERS. PACKAGED WITH A COLOR LOGO HEADER CARD. 68-69 CAMARO, 68 CHEVELLE, 68 FULLSIZE CHEVY.

GM PART #: 3950176

W-632 TH-350/TH-400 Transmission Gear Selector Lever



SHIFT CABLE INSTALLATION KIT, 3 PIECES

CORRECT CLIPS FOR MOUNTING SHIFTER CABLE. PACKAGED IN A COLOR LOGO POLY BAG. 68-72 CAMARO, 68-72 CHEVELLE, 68-72 ELCAMINO.

GM PART #: 3950176

H-177..... Shift Cable Instalation Kit, 3 Pieces



68-78 PIN STUD ASSEMBLY - TRANS LEVER

HARDENED PIN STUD, LOCK WASHER, NUT, AND SHIFT CABLE RETAINING CLIP. ACCURATE PLATED REPRODUCTION SET. PACKAGED WITH A COLOR LOGO HEADER CARD. ALL TH-350 AND TH-400 WITH CABLE SHIFT. UNIVERSAL CUSTOM APPLICATIONS. 68-78 CAMARO, 68-77 CHEVELLE, 68-69 FULLSIZE CHEVY, 68-78 CORVETTE, 67-78 FIREBIRD, 69-74 GRAND PRIX.

GM PART #: PIN STUD 1382792, 9779348, CLIP 12338114

W-682 68-78 Pin Stud, Clip, Nut And Lock Washer

67-72 POWERGLIDE KICKDOWN UPPER LINKAGE ROD

SATIN PLATED REPRODUCTION ROD AND SWIVEL, FROM CARB LEVER TO BELLHOUSING BELLCRANK. PACKAGED WITH A COLOR LOGO HEADER CARD. 67-72 CAMARO, 67-72 NOVA, 67-72 CHEVELLE, 67-72 FULLSIZE CHEVY.

GM PART #: 3904254 (2V)

W-666..... 2V Kickdown Rod & Swivel 67-72 CAMARO, 67-72 NOVA, 67-72 CHEVELLE, 67-72 FULLSIZE CHEVY, 67-68 CORVETTE.

GM PART #: 3904060 (4V)

W-667 4V Kickdown Rod & Swivel



Over 40 Years of Manufacturing Excellence



38-92 TRANSMISSION LINKAGE GROMMET / BUSHING🛦

ACCURATE REPRODUCTION. INJECTION MOLDED BUSHING, USED ON ALMOST ALL GM COLUMN SHIFT CARS AND TRUCKS ALSO USED ON 69 UP WITH LOCKING STEERING. I.D. .500", O.D. .625" THICKNESS .190": PACKAGED IN A COLOR LOGO POLY BAG.

GM PART #: 3975131

W-913B..... 38-92 GM Transmission Linkage Grommet / Bushing



W-636

67-69 CAMARO & NOVA QUADRA-JET **4V THROTTLE ROD & SWIVEL**

ACCURATE PLATED REPRODUCTIONS OF ORIGINAL SB RODS FOR USE WITH ROCHESTER 4 BBL CARBS. INCLUDES CORRECT SWIVEL. UNIVERSAL ROD FOR ALL APPLICATIONS.

PACKAGED WITH A COLOR LOGO HEADER CARD. 67-69 CAMARO, 68-72 NOVA

W-636 Throttle Rod, Universal

GM PART #: ROD 3909981 SWIVEL 3899075

W-636A..... Throttle Rod, 67 Camaro 327/350 4V Quadrajet

GM PART #: ROD 3923539 SWIVEL 3899075

W-636B Throttle Rod, 68-69 Camaro & 68-72 Nova 327/350 4V Quadrajet

W-636A W-636B

BIG BLOCK 375 HP ADJUSTABLE THROTTLE RODA

ACCURATE REPRODUCTION OF 2 PIECE ORIGINAL ADJUSTABLE THROTTLE ROD. PLATED SATIN FINISH. CORRECT FOR 67-69 BIG BLOCK WITH HOLLEY CARB AND ALUMINUM HIGH RISE INTAKE.

PACKAGED WITH A COLOR LOGO HEADER CARD. 67-69 CAMARO.

GM PART #: ROD 3912601, ROD 3923549 (THREADED)

W-651 396/375 Camro Throttle Rod, Adjustable

67-69 Z-28 (302) ADJUSTABLE THROTTLE ROD

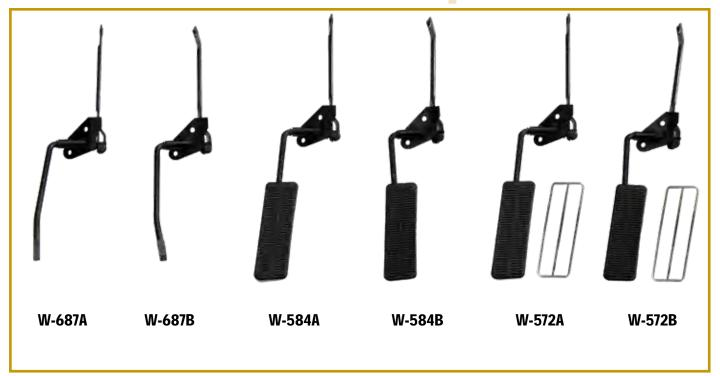
ACCURATE REPRODUCTION OF 2 PIECE ORIGINAL ADJUSTABLE THROTTLE ROD. PLATED SATIN FINISH. CORRECT FOR 67-69 Z28 WITH HOLLEY CARB AND ALUMINUM HIGH RISE INTAKE.

PACKAGED WITH A COLOR LOGO HEADER CARD. 67-69 CAMARO.

GM PART #: ROD 3912601, ROD 3923551 (THREADED)

W-650 67-69 Camaro Z-28 Throttle Rod, Adjustable





67 BASIC V-8 ACCELERATOR PEDAL ASSEMBLIES

BASIC V8 ACCELERATOR PEDAL ASSEMBLY FOR CARS WITH SMALL BLOCK OR BIG BLOCK. INCLUDES ALL INDIVIDUALLY AVAILABLE COMPONENTS: THERMOPLASTIC STYLE FIREWALL SUPPORT, V-8 THROTTLE ARM WITH HARDWARE, HEAT TREATED THRU FIREWALL ROD. FULLY ASSEMBLED.

PACKAGED WITH A COLOR LOGO HEADER CARD. 67 SMALL BLOCK CAMARO.

W-687A..... 67 Small Block V-8 Gas Pedal Linkage Assembly, Basic 67 BIG BLOCK CAMARO.

W-687B..... 67 Big Block V-8 Gas Pedal Linkage Assembly, Basic

67 V-8 ACCELERATOR PEDAL ASSEMBLIES A

COMPLETE ACCELERATOR PEDAL ASSEMBLY FOR BIG BLOCK OR SMALL BLOCK CARS. INCLUDES ALL INDIVIDUALLY AVAILABLE COMPONENTS: THERMOPLASTIC STYLE FIREWALL SUPPORT, THROTTLE ARM, HEAT TREATED THRU FIREWALL ROD, GAS PEDAL PAD, PIN AND SPRING. FULLY ASSEMBLED (WITH OR WITHOUT PEDAL TRIM).

PACKAGED WITH A COLOR LOGO HEADER CARD. 67 SMALL BLOCK CAMARO.

W-584A..... 67 Small Block V8 Thru Firewall Assembly, With Pad Only 67 BIG BLOCK CAMARO.


W-584B..... 67 Big Block V8 Thru Firewall Assembly, With Pad Only 67 SMALL BLOCK CAMARO.

W-572A 67 Small Block V8 Thru Firewall Assembly, With Pad & Trim 67 BIG BLOCK CAMARO.

W-572B 67 Big Block V8 Thru Firewall Assembly, With Pad & Trim

Over 40 Years of Man<mark>ufacturing Excell</mark>ence





68-72 BASIC V-8 ACCELERATOR PEDAL ASSEMBLIES▲

BASIC V8 ACCELERATOR PEDAL ASSEMBLY FOR CARS WITH OR WITHOUT COWL INDUCTION. INCLUDES ALL INDIVIDUALLY AVAILABLE COMPONENTS: CORRECT 68-69 THERMOPLASTIC STYLE FIREWALL SUPPORT, V-8 THROTTLE ARM WITH HARDWARE, HEAT TREATED THRU FIREWALL ROD. FULLY ASSEMBLED.

PACKAGED WITH A COLOR LOGO HEADER CARD. 68-69 CAMARO, 68-72 NOVA.

W-687 V-8 Gas Pedal Linkage Assembly, Basic 69 CAMARO WITH COWL INDUCTION.

W-861 V-8 (w/CI) Gas Pedal Linkage Assembly, Basic

68-72 V-8 ACCELERATOR PEDAL ASSEMBLIES A

COMPLETE ACCELERATOR PEDAL ASSEMBLY FOR CARS WITH OR WITHOUT COWL INDUCTION. INCLUDES ALL INDIVIDUALLY AVAILABLE COMPONENTS: CORRECT 68-69 THERMOPLASTIC STYLE FIREWALL SUPPORT, COWL INDUCTION THROTTLE ARM, HEAT TREATED THRU FIREWALL ROD, GAS PEDAL PAD, PIN AND SPRING. FULLY ASSEMBLED (WITH OR WITHOUT PEDAL TRIM). PACKAGED WITH A COLOR LOGO HEADER CARD. 68-69 CAMARO, 68-72 NOVA.

W-572 V8 Thru Firewall Assembly, With Pad And Trim 69 CAMARO WITH COWL INDUCTION.

W-633..... V8 (with CI) Assembly, With Pad & Trim 68-69 CAMARO, 68-72 NOVA.

W-584...... V8 Thru Firewall Assembly, With Pad Only 69 CAMARO.

W-585 V8 (w/CI) Assembly, With Pad Only



Over 40 Years of Manufacturing Excellence



64-74 THRU FIREWALL GAS PEDAL ROD SUPPORT

A CORRECT REPRODUCTION OF THE ORIGINAL THERMOPLASTIC STYLE SUPPORT. TOUGH INJECTION MOLDED MATERIAL MANUFACTURED TO EXACT TO LERANCES FOR EASY MOUNTING AND OPERATION, PACKAGED WITH A COLOR LOGO HEADER CARD, 67-69 CAMARO, 68-72 NOVA, 64-67 CHEVELLE, 65-70 FULLSIZE CHEVY, 68-69 FIREBIRD, 71-74 VENTURA, 74 GTO.

GM PART #: 3924409

W-67564-74 Gas Pedal Rod Support



67-72 THRU FIREWALL GAS PEDAL ROD

ACCURATE DROP FORGED AND HEAT TREATED REPRODUCTION OF ORIGINAL V8 THRU FIREWALL GAS PEDAL ROD ENSURES EASY INSTALLATION AND SMOOTH OPERATION OF THROTTLE. PACKAGED WITH A COLOR LOGO HEADER CARD. 67-69 CAMARO, 68-72 NOVA.

GM PART #: 3909980

W-676 67-72 Thru Firewall Gas Pedal Rod

67 SMALL BLOCK ACCELERATOR THROTTLE ARM

ACCELERATOR LEVER (THROTTLE ARM) CORRECT FOR 67 SMALL BLOCK. INCLUDES CORRECT CLAMP BOLT, WASHER AND NUT. EDP COATED. PACKAGED WITH A COLOR LOGO HEADER CARD. 67 CAMARO.

GM PART #: 3912540

W-096 67 Small Block Throttle Lever Arm



NEVER BEFORE AVAILABLE! ACCELERATOR LEVER (THROTTLE ARM) CORRECT FOR 67 BIG BLOCK. INCLUDES CORRECT CLAMP BOLT, WASHER AND NUT, EDP COATED. PACKAGED WITH A COLOR LOGO HEADER CARD. 67 CAMARO.

GM PART #: 3912599

W-096B 67 Big Block Throttle Lever Arm

68-72 ACCELERATOR THROTTLE ARM▲

V-8 GAS PEDALASSEMBLY THROTTLE ARM INCLUDES CLAMP BOLT AND NUT. EDP COATED. PACKAGED WITH A COLOR LOGO HEADER CARD. 68-69 CAMARO, 68-72 NOVA 350 ENGINE.

GM PART #: (69) 3923503

W-140A 68-72 V-8 Throttle Lever Arm

69 CAMARO COWL INDUCTION THROTTLE ARM

GAS PEDAL ASSEMBLY THROTTLE ARM INCLUDES CLAMP BOLT AND NUT. EDP COATED. USE WITH COWL INDUCTION EQUIPPED ENGINES. PACKAGED WITH A COLOR LOGO HEADER CARD.

69 CAMARO WITH COWL INDUCTION.

GM PART #: 3959113

W-140..... 69 Cowl Induction Throttle Arm

CALL TOLL FREE 800-441-3866







W-140 W-140A

Over 40 Years of Manufacturing Excellence





70-72 DUAL SNORKEL AIR CLEANER ASSEMBLY A

FAITHFUL REPRODUCTION COWL AIR CLEANER ASSEMBLY IN GLOSS BLACK OR POLISHED CHROME AS ORIGINAL. INCLUDES 4 BARREL CARB BASED BODY WITH ATTACHED BREATHER TUBE, INSTALLED STAINLESS FLAME ARRESTOR, HIGH PLEAT COUNT PERFORMANCE AIR FILTER, BLACK LID WITH INTEGRAL OUTER SEAL. SHIPS ASSEMBLED, INDIVIDUALLY SHRINK WRAPPED. PACKAGED IN A LOGO DOUBLE WALL BOX. READY TO INSTALL. 70-72 CAMARO. GM PART #: 6485241

W-460 Dual Snorkel Air Cleaner Assembly With Chrome Lid W-460A...... Dual Snorkel Air Cleaner Assembly With Black Lid

65-72 OPEN ELEMENT AIR CLEANER ASSEMBLY A

SUPERIOR QUALITY REPRODUCTION OF ORIGINAL SPECIAL HIGH PERFORMANCE AIR CLEANER. INCLUDES GLOSS BLACK BODY WITH ATTACHED BREATHER TUBE (1" HOSE), HIGH PLEAT COUNT PERFORMANCE AIR FILTER AND OUR ACCURATE



REPRODUCTION OF QUALITY TRIPLE CHROME PLATED LID. (SPACER NEEDED FOR AFTERMARKET CARBS WITH ELECTRIC CHOKE). PACKAGED SHRINK WRAPPED IN A COLOR LOGO HEAVY WALL BOX. 67-69 CAMARO 302, 396, 68-69 NOVA 396, 66-69 CHEVELLE 396, 65-69 FULLSIZE CHEVY 427, 65-72 CORVETTE. Officially Licensed GM Restoration Parts.

GM PART #: 6423272, 6423907, 6422188

W-813 Air Cleaner Assembly, Base, Chrome Lid & Filter **GM PART #: 6422188**

W-814 Air Cleaner Base With Breather Tube Only



70 Z-28 & 67 CLOSED ELEMENT AIR CLEANER LID

ACCURATE REPRODUCTION OF ORIGINAL LID FOR DUAL SNORKEL AIR CLEANER. TRIPLE CHROME SHOW PLATED OR GLOSS BLACK. INCLUDES INSTALLED LID TO BASE RUBBER SEAL. FITS ALL WITH BASE DIAMETER OF 16-7/8". (ALSO VERY CLOSE APPEARANCE MATCH WITH 67 CAMARO 4 BARREL CARB AIR CLEANER APPLICATION.) PACKAGED IN HEAVY PLASTIC.

67 CAMARO, 70-72 CAMARO.

GM PART #: PART OF ASSEMBLY 6422191 - 6421914, (1967) 6423297

W-461 Chrome Lid With Installed Seal

GM PART #: (1970) 6483843, (1967) 6423297

W-462 Black Lid With Installed Seal





69 CAMARO COWL INDUCTION SYSTEM KITS A

COMPLETE CAMARO COWL INDUCTION SYSTEM. INCLUDES ALL OUR INDIVIDUALLY AVAILABLE SUPERIOR QUALITY PARTS: FAITHFUL REPRODUCTION AIR CLEANER BODY WITH FOUR BARREL CARB BASE (ROCHESTER/HOLLEY), ATTACHED BREATHER TUBE (1" HOSE), STAINLESS SPARK ARRESTOR, HIGH PLEAT COUNT PERFORMANCE AIR FILTER, ORIGINAL GAUGE GLOSS BLACK LID, EXTENSION RING (302,350), COWL SEAL FLANGE, FLANGE TO HOOD SEAL, FLAPPER VALVE SEAL, FLAPPER VALVE, VALVE RETAINERS, FLAPPER FRAME AND SEAL, OE QUALITY LICENSED SOLENOID (WITH PART NUMBER) AND FIREWALL RELAY, CONCOURS QUALITY FACTORY-FIT© WIRING HARNESS, HOOD GROMMET, COWL INDUCTION THROTTLE ARM WITH HARDWARE, SWITCH AND RETAINER, CORRECT SMALL BLOCK VALVE COVER ELBOW AND GROMMET. ALL HARDWARE AND INSTALLATION INSTRUCTIONS INCLUDED. ORIGINAL HIGH GLOSS COATED BLACK FINISH. SHIPS PROTECTIVELY SHRINK WRAPPED AND PACKAGED IN A HEAVY DOUBLE WALL LOGO BOX.

W-677 302 Cowl Induction System Kit W-678 350 Cowl Induction System Kit W-679 396 Cowl Induction System Kit



COWL INDUCTION AIR CLEANER ASSEMBLY A

FAITHFUL REPRODUCTION COWL AIR CLEANER ASSEMBLY IN GLOSS BLACK AS ORIGINAL. INCLUDES 4 BARREL CARB BASED BODY WITH ATTACHED BREATHER TUBE, HIGH PLEAT COUNT PERFORMANCE AIR FILTER, ORIGINAL GAUGE GLOSS BLACK LID, EXTENSION RING (302,350) AND COWL SEAL FLANGE. SHIPS ASSEMBLED, PROTECTIVELY SHRINK WRAPPED AND PACKAGED IN A HEAVY DOUBLE WALL LOGO BOX. READY TO INSTALL. GM PART #: 6485235 69 CAMARO.

W-668...... 302 Cowl Induction Assembly GM PART #: 6485233 69 CAMARO.

W-669..... 350 Cowl Induction Assembly GM PART #: 6485235 69 CAMARO, 70 CHEVELLE.

W-670 396 Cowl Induction Assembly



AIR CLEANER FILTER ELEMENT 🗥

HIGH PLEAT COUNT PERFORMANCE FILTER MANUFACTURED BY AN OE SUPPLIER FOR ALL OPEN ELEMENT, COWLINDUCTION AND RAM AIR SYSTEMS OR ANY 14" AFTERMARKET APPLICATION. EXCEEDS REPLACEMENT AFTERMARKET AND DELCO IN CONSTRUCTION, FLOW QUALITY AND MESH APPEAR-ANCE. CHIPBOARD BOXED WITH A LOGO LABEL. 67-74 CAMARO, 66-68 CHEVY II, 69-70 NOVA, 66-72 CHEVELLE, 65-69 FULLSIZE CHEVY, 68 CHEVY TRUCK, 65-72 CORVETTE, 67-74 PONTIAC, 69-74 BUICK, 68-72 OLDSMOBILE.

GM PART #: 6421746 DELCO #: A212CW

W-260H Air Cleaner Filter Element

Over 40 Years of Manufacturing Excellence











69-72 COWL AIR CLEANER SET 🗥

69 CAMARO 70-72 CHEVELLE. ACCURATE REPRODUCTION, HIGH QUALITY. INCLUDES BASE WITH ATTACHED BREATHER TUBE, HIGH PLEAT COUNT PERFORMANCE AIR FILTER, BLACK OR CHROME LID. SHIPS ASSEMBLED, INDIVIDUALLY PACKAGED IN A LOGO DOUBLE WALL BOX. 69 CAMARO, 70-72 CHEVELLE. GM PART #: ASSEMBLY 6485233-35-36

W-260 Cowl Air Cleaner Set, Black Lid W-260C Cowl Air Cleaner Set, Chrome Lid



W-294

70-72 CHEVELLE COWL INDUCTION FLANGE

ACCURATE REPRODUCTION STAMPED STEEL. GM PART #: 3975986

W-295 70-72 Chevelle Flange

69 CAMARO COWL INDUCTION FLANGE

ACCURATE REPRODUCTION STAMPED STEEL. GM PART #: 3955230

W-295A 69 Camaro Flange

W-244A

69-75 COWL INDUCTION HOOD SEALS

NEW REPRODUCTION WITH SOFTER, THICKER MATERIAL & CORRECT BLACK SEAM TAPE STRIP AS ORIGINAL (GM REPLACEMENT DOES NOT). 69 CAMARO, 70-72 CHEVELLE GM PART #: 3955231

W-267..... Hood To Flange Seal, Camaro & Chevelle CORRECT DIAMETER, 73-75 CORVETTE, GM PART #: 3955231

W-267A Hood To Flange Seal, Corvette



CAMARO COWL INDUCTION EXTENSION RING

ACCURATE REPRODUCTION STAMPED STEEL, 69 CAMARO.

GM PART #: (302) 3955233, (350) 3955232

W-293 69 Extension (302) W-294 69 Extension (350)

65-72 AIR CLEANER LIDS

OE QUALITY TRIPLE CHROME PLATED ACCURATE REPRODUCTION 4 BARREL CARB AIR CLEANER LID. NOT A GENERIC MASS MARKET CHROME PART. ORIGINAL GAUGE STAMPING. FITS ALL GM OPEN ELEMENT, COWL INDUCTION OR RAM AIR SYSTEMS. BAGGED IN HEAVY PLASTIC. 67-69 CAMARO, 66-69 NOVA, 66-69 CHEVELLE, 69 FULL SIZE PASS, 68 CHEVY TRUCK, 66-72 CORVETTE.GM PART #: 6421832

W-244 Air Cleaner Lid, Polished Triple Chrome 69 CAMARO, 65 CORVETTE.

GM PART #: PART OF ASSEMBLY 6485233 - 35 - 36

W-244A..... Air Cleaner Lid, Black (Correct for Cowl Induction)



Over 40 Years of Manufacturing Excellence

rters Inc.



69-76 COWL INDUCTION SOLENOID▲

ACCURATE HIGH QUALITY REPRODUCTION COWL INDUCTION SOLENOID INCLUDES IMPRINTED PART NUMBER ON CASE AS ORIGINAL. PACKAGED WITH A COLOR LOGO HEADER CARD. 69 CAMARO, 70-72 CHEVELLE, 73-76 CORVETTE.

Officially Licensed GM Restoration Parts.

GM PART #: 1114427

W-772 69-76 Cowl Induction Solenoid



69-72 COWL INDUCTION FLAPPER VALVE FRAME (A.)

ACCURATE STAMPED STEEL FRAME. INCLUDES CORRECT SOLENOID SCREW AND WELDED BLIND NUT. BLACK FINISH. PACKAGED WITH A COLOR LOGO HEADER CARD. 69 CAMARO, 70-72 CHEVELLE. GM PART #: 3955225

W-430 69-72 Cowl Flapper Valve Frame



69-76 COWL INDUCTION FLAPPER VALVE

INJECTION MOLDED HIGH STRENGTH ABS. ACCURATE REPRODUCTION OF ORIGINAL COWL INDUCTION FLAPPER VALVE. PACKAGED WITH A COLOR LOGO HEADER CARD. 69 CAMARO, 70-72 CHEVELLE, 73-76 CORVETTE.

GM PART #: 3955226

W-431 69-76 Cowl Inducion Flapper Valve



64-72 AIR CLEANER FLAME ARRESTOR

SUPERIOR REPRODUCTION OF ORIGINAL AIR CLEANER BREATHER TUBE SPARK ARRESTOR. DOUBLE STAINLESS MESH, QUALITY ASSEMBLY. FITS ALL ONE INCH BREATHER TUBES. PACKAGED WITH A COLOR LOGO HEADER CARD. 67-69 CAMARO, 64-67 CHEVY II, 64-71 CHEVELLE, 71 MONTE CARLO, 65-66 & 69 CHEVY TRUCK, 64-72 CORVETTE, 66 OLDSMOBILE.

Officially Licensed GM Restoration Parts. GM PART #: 3849856 W-513 64-72 Air Cleaner Flame Arrestor Mesh Cap



69-70 COWL INDUCTION THROTTLE SWITCH

QUALITY REPRODUCTION OF ORIGINAL THROTTLE ARM MOUNTED SOLENOID SWITCH. PACKAGED WITH A COLOR LOGO HEADER CARD. 69 CAMARO, 70 CHEVELLE.

Officially Licensed GM Restoration Parts. GM PART #: 3959115 W-176 69-70 Cowl Induction Throttle Switch



COWL INDUCTION SWITCH RETAINER

CORRECT FINISH ACCURATE REPRODUCTION. ULIKE OTHERS CLIP IS THE CORRECT DIAMETER FOR PROPER AND EASY INSTALATION. PACKAGED WITH A COLOR LOGO HEADER CARD. 69 CAMARO.GM PART #: 9788460

R-209..... Cowl Induction Throttle Switch Retainer

Over 40 Years of Manufacturing Excellence



69-76 COWL INDUCTION FLAPPER RETAINER SET ...

SET OF THREE INJECTION MOLDED ABS CLIPS HOLD VALVE TO FRAME. PACKAGED WITH A COLOR LOGO HEADER CARD. 69 CAMARO, 70-72 CHEVELLE, 73-76 CORVETTE. GM PART #: 3955227

W-505 69-76 Valve Retainers, Set Of Three



69-72 COWL INDUCTION RELAY

OE QUALITY COWL INDUCTION FIREWALL RELAY. BRASS CONTACTS AND PHENOLIC STYLE INJECTION MOLDED BASE, UNLIKE OTHERS. PACKAGED IN A COLOR LOGO BOX. 69 CAMARO, 70-72 CHEVELLE.

Restoration Parts

PRO SHOP Series

W-771

Officially Licensed GM Restoration Parts.

GM PART #: 7729602

W-771 69-72 Cowl Induction Relay

69-72 COWL INDUCTION HOOD GROMMET **A**

RUBBER GROMMET WITH STAMPED SPRING STEEL INSERT KEEPS COWL INDUCTION WIRING HARNESS FROM CHAFING AGAINST HOOD. PACKAGED WITH A COLOR LOGO HEADER CARD. 69 CAMARO, 70-72 CHEVELLE. GM PART #: 3955229

W-296 69-72 Cowl Induction Hood Grommet



BIG BLOCK VALVE COVER ELBOW

CORRECT FINISH ACCURATE REPRODUCTION. PACKAGED WITH A COLOR LOGO HEADER CARD. 67-70 CAMARO, 69-70 NOVA, 66-70 CHEVELLE, 68-70 PASS, 65-73 CORVETTE.

GM PART #: 3868842

W-608 Big Block Chevy Valve Cover Elbow

SMALL BLOCK VALVE COVER ELBOW A

CORRECT FINISH ACCURATE REPRODUCTION. PACKAGED WITH A COLOR LOGO HEADER CARD. 69-72 CAMARO, 69-72 NOVA, 69-72 CHEVELLE, 69-72 PASS, 68-74 CORVETTE.

GM PART #: 3923260

W-609 Small Block Chevy Valve Cover Elbow

CHOKE COIL COVER (4V)▲

CORRECTLY PLATED EXACT REPRODUCTION OF ORIGINAL GM CARB CHOKE COVER.

PACKAGED WITH A COLOR LOGO HEADER CARD. 67-70 CAMARO, 66-68 CHEVY II, 69-70 NOVA, 66-70 CHEVELLE, 66-70 FULL SIZE CHEVY, 66-70 CORVETTE.

GM PART #: 3864866

W-830 Choke Coil Cover (4 Barrel Carb.)



Each packaged with a color logo header card.

REPRODUCTION GAS PEDAL SPRING & PINA

67-81 CAMARO, 68-79 NOVA, 68-75 CHEVELLE, 71-72 FULLSIZE CHEVY, 68-82 CORVETTE, 67-81 FIREBIRD, 69-73

TEMPEST/GTO, 69-73 GRAND PRIX, 71-73 FULLSIZE PONTIAC, 71-74 VENTURA, 74 GTO.

GM PART #: SPRING 3909982, 368077, PIN 368078, 3921677

W-565..... Gas Pedal Spring

67-81 CAMARO, 68-79 NOVA, 68-77 CHEVELLE, 70-77 MONTE CARLO, 72-75 FULLSIZE CHEVY, 71-76 VEGA, 68-82 CORVETTE, 71-72 CHEVY TRUCK, 68-81 FIREBIRD, 69-73 TEMPEST/GTO, 69-73 GRAND PRIX, 71-74 VENTURA, 74 GTO, 72-73 FULLSIZE PONTIAC, 73-74 BUICK APOLLO.

W-571 Gas Pedal Rod Pin

BRAKE PEDAL PADA

67-75 CAMARO, 67-72 CHEVELLE, 68-74 NOVA, 67-68 FIREBIRD.

GM PART #: 3935721

W-120 Disc Brake Pedal Pad, Manual

67-70 CAMARO, 68-71 NOVA, 71-72 VENTURA.

GM PART #: 3930091

W-163 Disc Brake Pedal Pad, Automatic

67-81 CAMARO, 68-77 NOVA, 67-81 CAMARO, 67-81 FIREBIRD EXC. 69. GM PART #: 3888682

W-236 Automatic Brake Pedal Pad

PARK BRAKE PADA

67-68 CAMARO, 64-75 CHEVELLE, 68 NOVA, 67-68 FIREBIRD, 71-72 GTO, 71-72 GRAND PRIX, 71-72 FULLSIZE PONTIAC, 64-74 ALL BUICK (EXC. APOLLO), 64-72 CUTLASS.

GM PART #: 3893181

W-229 Park Brake Pedal pad

69-75 CAMARO, 69-77 NOVA, 71-74 FIREBIRD, 71-74 VENTURA, 74 GTO, 73-74 BUICK APOLLO. GM PART #: 3945593

W-230 Park Brake Pedal Pad

PARK BRAKE PAD TRIMA

67-68 CAMARO, 68 NOVA, 67-68 FIREBIRD, (WILL ALSO WORK ON 64-75 CHEVELLE ALTHOUGH NOT ORIGINAL).

GM PART #: 3893182

W-108 Park Pad Stainless Trim (fits W-229)

69-81 CAMARO, 69-77 NOVA, 69-70 FULLSIZE CHEVY.

GM PART #: 3954594

W-122 Park Pad Stainless Trim (fits W-230)

AUTO BRAKE PEDAL STAINLESS TRIM

67-81 CAMARO, 67-70 PASS, 68-74 NOVA, 68-72 CORVETTE 67-81 FIREBIRD EXC 69 FIREBIRD, 71-74 VENTURA, 74 GTO.

GM PART #: 3888683

W-133 Auto Brake Pad Stainless Trim, (fits W-236 & W-163)



Over 40 Years of Manufacturing Excellence



GAS PEDAL & TRIMA

68-81 CAMARO, 68-79 NOVA, 68-77 CHEVELLE, 70-77 MONTE CARLO, 71-76 VEGA, 71-72 CHEVY TRUCK, 68-81 FIREBIRD, 69-73 TEMPEST/GTO, 69-73 GRAND PRIX, 71-74 VENTURA, 74 GTO, 72-73 FULL SIZE PONTIAC, 73-74 BUICK APOLLO.

GM PART#: 3920296

W-143 Gas Pedal Pad

67-81 CAMARO, 68-79 NOVA, 68-77 CHEVELLE, 71-75 VEGA, 67-81 FIREBIRD, 69-73 TEMPEST/GTO, 69-73 GRAND PRIX. 69-73 FULL SIZE PONTIAC.

GM PART #: 3923611

W-132 Gas Pedal Stainless Trim

CLUTCH OR MANUAL BRAKE PAD AND TRIMA

67-81 CAMARO, 64-72 CHEVELLE, 68-75 NOVA, 68-79 CORVETTE, 67-81 FIREBIRD, 64-74 TEMPEST/GTO, 71-74 VENTURA, 74 GTO, 65-71 GRAND PRIX, 65-70 PONTIAC FULL SIZE, 73-74 BUICK APOLLO.

GM PART #: 3921648

W-191 Clutch Or Brake Pedal Pad

67-81 CAMARO, 64-72 CHEVELLE, 68-75 NOVA, 68-79 CORVETTE, 67-81 FIREBIRD, 64-74 TEMPEST/GTO, 71-74 VENTURA, 74 GTO, 65-71 GRAND PRIX, 65-70 PONTIAC FULL SIZE, 73-74 BUICK APOLLO.

GM PART #: 3923615

W-192 Clutch Or Brake Pedal Pad Stainless Trim

72-81 CLUTCH PEDAL PAD AND TRIM

HIGH QUALITY RUBBER PAD FITS PEDALS THAT ARE SLIGHTLY OVER 2" AT WIDEST PART OF THE PEDAL.

(Note: 1972 F-bodys had both 2" and 3" clutch pedals, check pedal size)

PACKAGED WITH A COLOR LOGO HEADER CARD. 71-81 CAMARO, 73-79 NOVA, 71-75 VEGA, 72-81 FIREBIRD, 73-74 VENTURA, 73-75 OMEGA, 73-79 APOLLO

GM PART #: 332515

W-204 72-81 Clutch Pedal Pad

73-81 CAMARO, 73-79 NOVA, 73-81 FIREBIRD.

GM PART #: NOT LOCATED

W-752..... 73-81 Clutch Pedal Pad Stainless Trim

64-72 CHEVELLE AUTOMATIC PEDAL PAD

HIGH QUALITY, EXACT REPRODUCTION RUBBER PAD. UNLIKE SOME OTHERS OURS ARE MADE TO FIT EXACTLY! PACKAGED WITH A COLOR LOGO HEADER CARD.

64-72 CHEVELLE **GM PART #: 3858199**

R-233...... 64-72 Automatic Pedal Pad







W-191

W-192



W-204





R-233



CAMARO PEDAL PAD & TRIM KITS A

EACH KIT INCLUDES ALL OUR SAME HIGH QUALITY RUBBER PADS AND MATCHING BRIGHT STAINLESS TRIM AVAILABLE INDIVIDUALLY. WITH DISC KITS INCLUDE BRAKE PEDAL PAD WITH STAINLESS CENTER INSERT DISC. EACH PART INDIVIDUALLY SLEEVED. THEN BAGGED WITH A COLOR LOGO HEADER CARD.



W-880 67-68 Manual Trans, With Disc Emblem W-881 67-68 Manual Trans, w/o Disc Emblem W-882 69-71 Manual Trans, With Disc Emblem W-883 69-71 Manual Trans, w/o Disc Emblem W-884 67-68 Auto Trans, With Disc Emblem W-885 67-68 Auto Trans, w/o Disc Emblem W-886 69-81 Auto Trans, With Disc Emblem W-887 69-81 Auto Trans, w/o Disc Emblem



72-81 NARROW CLUTCH PEDAL PAD 🗥

A HIGH QUALITY RUBBER PAD THAT FITS PEDALS THAT ARE SLIGHTLY OVER 2" AT WIDEST PART OF THE PEDAL. (Note: 1972 F-bodys had both 2" and 3" clutch pedals, check pedal size)

PACKAGED WITH A COLOR LOGO HEADER CARD. 71-81 CAMARO, 73-79 NOVA, 71-75 VEGA, 72-81 FIREBIRD, 73-74 VENTURA, 73-75 OMEGA, 73-79 APOLLO

GM PART #: 332515

W-204 72-81 Narrow Clutch Pedal Pad

72-81 PEDAL PAD AND TRIM KITS 🛦

EACH KIT INCLUDES ALL OUR SAME HIGH QUALITY RUBBER PADS AND MATCHING BRIGHT STAINLESS TRIM AVAILABLE INDIVIDUALLY. WITH DISC KITS INCLUDE BRAKE PEDAL PAD WITH STAINLESS CENTER INSERT DISC. PADS AND TRIM KITS FIT ALL APPLICATIONS (ALTHOUGH TRIM MAY NOT BE ORIGINAL FOR THAT APPLICATION). NICE ADDITION TO BRIGHTEN UP THOSE PLAIN BLACK PEDALS. SHOW EVERYONE YOU HAVE DISC BRAKES.

EACH PART INDIVIDUALLY SLEEVED, THEN BAGGED WITH A COLOR LOGO HEADER CARD. 72-81 CAMARO, 73-79 NOVA, 73-74 FIREBIRD, 73-74 VENTURA, 73-75 OMEGA

W-842 72-81 Manual W/ Disc Brakes Emblem Pedal Pad & Trim Kit

W-843 72-81 Manual Transmission Pedal Pad & Trim Kit

Over 40 Years of Manufacturing Excellence



67-72 AUTOMATIC BRAKE PEDAL ASSEMBLY A

ACCURATE REPRODUCTION AUTOMATIC BRAKE PEDAL ASSEMBLY. QUALITY HEAT TREATED MATERIAL (PIN AND BUSHINGS NOT INCLUDED). BLACK EDP COATED.

PACKAGED WITH A COLOR LOGO HEADER CARD. 67-69 CAMARO, 68 CHEVY II, 69-72 NOVA, 67-69 FIREBIRD, 71-72 VENTURA.

GM PART #: 3923545, 39953291

W-831 67-72 Automatic Brake Pedal Assembly

67-72 A-BODY AUTO BRAKE PEDAL ASSEMBLY A

ACCURATE REPRODUCTION AUTOMATIC BRAKE PEDAL ASSEMBLY FOR ALL 67-72 CHEVELLES. QUALITY HEAT TREATED MATERIAL (PIN AND BUSHINGS NOT INCLUDED). BLACK EDP COATED. PACKAGED WITH A COLOR LOGO HEADER CARD. 67-72 CHEVELLE, 67-72 EL CAMINO, 67-72 CUTLASS

GM PART #: 3937893

R-232...... 67-72 A -Body Automatic Brake Pedal Assembly

63-81 AUTOMATIC BRAKE PEDAL PIVOT PINA

ACCURATE REPRODUCTION AUTOMATIC BRAKE PEDAL PIN. QUALITY HEAT TREATED MATERIAL (5/8" DIAMETER)
PACKAGED WITH A COLOR LOGO HEADER CARD.

67-69 CAMARO, 62-68 CHEVY II, 69-76 NOVA, 64-72 CHEVELLE, 63-81 CORVETTE, 67-69 FIREBIRD, 71-72 VENTURA.

GM PART #: 3923545/39953291

W-628 63-81 GM Automatic Brake Pedal Pivot Pin

63-81 PEDAL SHAFT RETAINING CLIP, A/T OR M/T

SPRING STEEL RETAINING CLIP FOR CLUTCH PEDAL PIN ON MANUAL TRANSMISSION CARS AND BRAKE PEDAL PIN ON AUTOMATIC TRANSMISSION CARS. ONE CLIP REQURED PER CAR. CLIP IS INCLUDED ON CLUTCH AND BRAKE PEDAL ASSEMBLY (W-597, W-598 AND W-839)

PACKAGED EACH WITH A COLOR LOGO HEADER CARD. 63-81 GM CARS.

GM PART #: 3828428

W-597A..... 63-81 gm Pedal Shaft Retaining Clip, A/T or M/T

60-81 BRAKE & CLUTCH PEDAL BUSHING SET A

SET OF FOUR REPRODUCTION PEDAL SHAFT BUSHINGS. PACKAGED WITH A COLOR LOGO HEADER CARD. 67-81 CAMARO, 68-72 CHEVELLE, 60-75 GM ALL.

GM PART #: 3798256, 3965692, 15594358

W-083 60-81 Bushing Set, Brake & Clutch Pedal, 4 pcs



<u>Classic Headquarters</u>

Over 40 Years of Manufacturing Excellence Control of Co



W-839

68-72 CHEVELLE / EL CAMINO CLUTCH & BRAKE PEDAL ASSEMBLY A

ACCURATE, HIGH QUALITY HEAT TREATED REPRODUCTION PEDAL ASSEMBLY WITH SET OF 4 SHAFT BUSHINGS AND PIN RETAINING CLIP. BLACK EDP.

PACKAGED IN HEAVY PLASTIC WITH A COLOR LOGO HEADER CARD. 68-72 CHEVELLE. 68-72 EL CAMINO

GM PART #: CLUTCH 3967783, BRAKE 3937889, BUSHING 332536

W-839 68-72 Chevelle Clutch & Brake Pedal Assembly



W-597

67-68 F-BODY CLUTCH & BRAKE PEDAL ASSEMBLY A

FAITHFUL REPRODUCTION PEDAL SET WITH 4 SHAFT BUSHINGS AND RETAINING CLIP. QUALITY MATERIALS AND WORKMANSHIP. TECHNICALLY CORRECT FOR 67-68. (NOTE: WILL WORK ON 69, BUT BRAKE PEDAL WILL BE MUCH LOWER THAN CLUTCH PEDAL). PACKAGED IN HEAVY PLASTIC WITH A COLOR LOGO HEADER CARD. 67-68 CAMARO, 67 FIREBIRD.

GM PART #: CLUTCH 3890609, BRAKE 3923541, BUSHING 332536

W-597 67-68 F-Body Clutch & Brake Pedal Assembly



W-598

68-74 F & X BODY CLUTCH & BRAKE PEDAL ASSEMBLY A

FAITHFUL REPRODUCTION PEDAL SET WITH 4 SHAFT BUSHINGS AND RETAINING CLIP. QUALITY MATERIALS AND WORKMANSHIP. PACKAGED IN HEAVY PLASTIC WITH A COLOR LOGO HEADER CARD. **69 CAMARO**, 68 CHEVY II, 69-72 NOVA, 68 FIREBIRD, 71-74 VENTURA, 74 GTO.

GM PART #: CLUTCH 3965689, BRAKE 3953287, BUSHING 332536

W-598..... 68-74 Clutch & Brake Pedal Assembly



W-372

1969 3 & 4 SPEED NEUTRAL SAFETY SWITCH LINKAGE ROD ASSEMBLY

CLUTCH PEDAL ARM TO NEUTRAL SAFETY SWITCH. TECHNICALLY CORRECT REPRODUCTION ASSEMBLY. SATIN PLATED ROD, PAIR NYLON BUSHINGS, CORRECT CIRC-CLIP AND HAIRPIN TYPE CLIPS. PACKAGED WITH A COLOR LOGO HEADER CARD. 69 CAMARO. 69 NOVA.

GM PART #: ROD 3954282 BUSHING 3954290 CLIP 148145

W-372 69 Linkage Rod Assembly

Over 40 Years of Manufacturing Excellence Uarters Inc.



70-81 CLUTCH & BRAKE PEDAL ASSEMBLIES A

ACCURATE, QUALITY HEAT TREATED REPRODUCTIONS, EACH WITH FOUR BUSHINGS, PIVOT BOLT, SLEEVES AND LOCKING NUT. 72-81 CLUTCH PEDAL ARM **INCLUDES** CORRECT INSTALLED PUSHROD BUSHING AND PEDAL PAD BASE.

PACKAGED IN HEAVY PLASTIC WITH A COLOR LOGO HEADER CARD. 70-71 CAMARO 70-71 FIREBIRD.

GM PART #: CLUTCH 3965693 BRAKE 3965697, BUSHING 332536

W-327 70-71 F-Body Clutch And Brake Pedal Set 72-81 CAMARO 72-81 FIREBIRD.

GM PART #: CLUTCH 332519, 3998671 BRAKE 368063,

BUSHING 332536

W-328 72-81 F-Body Clutch And Brake Pedal Set

70-83 CLUTCH PEDAL PUSH ROD BUSHING A

ACCURATE REPRODUCTION. INJECTION MOLDED HARD PLASTIC BUSHING. (INCLUDED WITH W-328)

PACKAGED IN COLOR LOGO POLY BAG.

72-83 CAMARO, 71-75 CHEVY FULSIZE, 73-75 CHEVELLE, 72-83 FIREBIRD, 70-72 CUTLASS.

GM PART #: 406172

W-328A..... 70-83 GM Clutch Pedal Push Rod Bushing

70-81 STOP LAMP SWITCH STRIKER SET A

QUALITY DIE-STAMPED BRACKET. INCLUDES CORRECT NUT & BOLT. PACKAGED WITH A COLOR LOGO HEADER CARD. 70-81 CAMARO (EXC CRUISE), 70-81 FIREBIRD.

GM PART #: 3965694, 347449

W-816 70-81 F- Body Stop Switch Bracket Set

64-72 CLUTCH FORK

MANUFACTURED TO MEET OR EXCEED ALL ORIGINAL OEM SPECIFICATIONS. CORRECT FOR SMALL OR BIG BLOCK. EXACT REPLACEMENT. UNLIKE OTHERS OFFERED, OURS FUNCTIONS PERFECTLY FOR LISTED APPLICATIONS.

PACKAGED IN A COLOR LOGO BOX.

67-72 CAMARO, 64-72 CHEVELLE, 68-72 NOVA. 70-72 FIREBIRD, 71-72 OMEGA.

GM PART #: 3892632

W-692 64-72 GM Clutch Fork

60-81 BRAKE & CLUTCH PEDAL BUSHING SET A

SET OF FOUR REPRODUCTION PEDAL SHAFT BUSHINGS. PACKAGED WITH A COLOR LOGO HEADER CARD. 67-81 CAMARO, 68-72 CHEVELLE, 60-75 GM ALL.

GM PART #: 3798256, 3965692, 15594358

W-083 60-81 Bushing Set, Brake & Clutch Pedal, 4 pcs.







SMALL BLOCK CLUTCH LINKAGE KIT **A**

67-69 CAMARO, 68-72 CHEVY II/NOVA, COMPLETE WITH ALL TECHNICALLY CORRECT COMPONENTS NEEDED FROM PEDAL TO CLUTCH FORK. DIAGRAM INCLUDED. PACKAGED IN A HEAVYWEIGHT LOGO BOX.

1 UPPER PUSH ROD 1 UPPER ROD BOOT 1 FRAME SIDE BRACKET 3 ROD CLIPS 1 BLOCK SIDE STUD 1 FRAME SIDE BALL STUD 2 BELLCRANK FELTS 1 LOWER ADJUSTABLE ROD 1 RETURN SPRING 1 EXTENSION WIRE

1 CLUTCH FORK TO BELLHOUSING RUBBER BOOT

1 BELLCRANK ASSEMBLY WITH PIVOT KIT

W-685 Small Block Clutch Linkage Kit



SMALL BLOCK CLUTCH BELLCRANK 🗥

ACCURATE REPRODUCTION INCLUDES INSTALLED GREASE ZERK FITTING, FRAME SIDE PIVOT BALLAND SEAT ASSEMBLY WITH NUT AND WASHER. HEAT TREATED.

67-69 CAMARO, 68-72 CHEVY II/NOVA, 67-69 FIREBIRD ALL.

GM PART #: 3899013 AND 3998652

W-686 Small Block Clutch Bellcrank



CLUTCH BELLCRANK FELT SEALS, PAIR ...

USED ON END(S) OF CLUTCH BELLCRANK TO PREVENT LEAKAGE OF GREASE. 9/16" I.D., 1-1/2" O.D. DIE CUT HEAVY FIBER. PACKAGED WITH A COLOR LOGO HEADER CARD. 62-75 ALL, 76-81 A & F-BODY GM PART #: 3743360

W-686B Clutch Bellcrank Felt Seals, Pair



CLUTCH BELLCRANK PIVOT KIT (4 PIECE)

USED WITH ALL GM OR REPRODUCTION CLUTCH BELLCRANKS. THREE NYLON PIVOT BALL SEATS (ONLY TWO REQUIRED) AND SPRING STEEL RETAINER CLIP. FOR SMALL OR BIG BLOCK BELLCRANKS. PACKAGED WITH A COLOR LOGO HEADER CARD. 62-81 ALL.

GM PART #: SEAT 3743349, CLIP 3750696

W-686A Clutch Bellcrank Pivot Kit (4 piece)



CLUTCH FRAMESIDE PIVOT BRACKETS

ACCURATE REPRODUCTION OF 1967 ONLY FRAME BRACKET. HEAVY STAMPED STEEL COATED BLACK. (NOTE: THIS BRACKET HAS A DIFFERENT BOLT HOLE PATTERN THAN LATER. ORIGINAL 67 SUBFRAMES PREVIOUSLY HAD TO BE DRILLED TO ACCEPT THE 68-69 STYLE [W-208] BRACKET.) PACKAGED WITH A COLOR LOGO HEADER CARD. 67 CAMARO, 67 FIREBIRD. GM PART #: 3899019

W-683 67 Frame Side Pivot Mounting Bracket

EXACT STAMPING. PACKAGED WITH A COLOR LOGO HEADER CARD. 68-69 CAMARO, 68-74 NOVA, 68-69 FIREBIRD, 71-74 VENTURA, 74 GTO. **GM PART #: 3932760**

W-208 68-74 Frame Side Pivot Mounting Bracket



L TOLL FREE 800-441-3866

Over 40 Years of Manufacturing Excellence Control of Manufacturing Excellence Contr



W-201

W-146A

58-81 CLUTCH PIVOT BALL AND STUD

HEAT TREATED. PACKAGED WITH A COLOR LOGO HEADER CARD. 67-69 CAMARO, 64-69 CHEVELLE, 62-67 CHEVY II, 68-72 NOVA, 60-69 CORVAIR, 63-71 CORVETTE, 64-69 FULLSIZE CHEVY, 63-72 CHEVY TRUCK.

GM PART #: 3866568

W-200 58-81 Block Side Pivot Ball Stud

67-81 CAMARO, 62-68 CHEVY II, 69-79 NOVA, 64-77

CHEVELLE, 70-72 MONTE CARLO, 63-72 CORVETTE, 58-64 FULLSIZE CHEVY, 71-75 FULLSIZE CHEVY, 63-66 CHEVY TRUCK, 60-64 CORVAIR, 65-67 TEMPEST / GTO,

73-74 APOLLO, 73-74 REGAL, 73-74 CENTURY. GM PART #: 3898610

W-201 58-81 Frame Side Pivot Stud

SB CLUTCH RETURN SPRING AND EXTENSION A

67-69 CAMARO, 68-72 NOVA, 67-69 FIREBIRD, 71-72 VENTURA.

GM PART #: EXTENSION 3899022, SPRING 3899021

W-146 SB Return Spring Extension Wire

W-146A SB Clutch Return Spring

W-146

W-194

W-200

67-72 CLUTCH UPPER PUSHROD▲

OTHERS ARE PLAIN MILD STEEL. OUR ACCURATE REPRODUCTIONS ARE HEAT TREATED FOR HARDNESS. BLACK OXIDE FINISH AS ORIGINAL. PACKAGED WITH A COLOR LOGO HEADER CARD. 67-69 CAMARO, 68-72

NOVA, 67-69 FIREBIRD, 71-72 VENTURA. GM PART #: 3920262

W-194 67-72 GM Upper Push Rod

67-75 CLUTCH UPPER PUSHROD BOOT A

HIGH QUALITY CORRECT REPRODUCTION. MOLDED RUBBER BOOT WITH EMBEDDED METAL MOUNTING FLANGE. PACKAGED WITH A COLOR LOGO HEADER CARD. 67-69 CAMARO, 68-75 NOVA, 67-69 FIREBIRD. GM PART #: 3909071

W-239 67-75 GM Upper Push Rod Seal Assembly

64-81 CLUTCH LOWER ADJUSTABLE PUSHROD

HEAT TREATED. PACKAGED WITH A COLOR LOGO HEADER CARD. 67-81 CAMARO, 64-67 CHEVELLE, 68-72 NOVA, 67-81 FIREBIRD, 71-74 VENTURA, 74 GTO.

GM PART #: ROD 3849703/3973076, NUT 124829, ROD {THREADED} 3840843

W-209 64-81 GM Lower Adjustable Pushrod, (3 pcs.)

61-81 BELL HOUSING TO CLUTCH FORK BOOT A

PACKAGED WITH A COLOR LOGO HEADER CARD. 67-81 CAMARO, 68-79 NOVA, 64-81 CHEVELLE, 70-72 MONTE CARLO, 61-75 FULLSIZE CHEVY, 63-81 CORVETTE, 67-81 FIREBIRD, 64-74 TEMPEST/GTO, 71-74 VENTURA, 74 GTO 73-74 APOLLO, 73-74 OMEGA. GM PART #: 3841738 – 3993851 - 14007355

W-478..... 61-81 GM Clutch Fork Boot













BIG BLOCK CLUTCH LINKAGE KIT

67-69 CAMARO, 68-72 CHEVY II/NOVA. COMPLETE WITH ALL TECHNICALLY CORRECT COMPONENTS NEEDED FROM PEDAL TO CLUTCH FORK. DIAGRAM INCLUDED.

PACKAGED IN A HEAVYWEIGHT LOGO BOX.

1 UPPER PUSH ROD 1 UPPER ROD BOOT

3 ROD CLIPS 1 FRAME SIDE BRACKET

1 BLOCK SIDE STUD 1 FRAME SIDE BALL STUD

2 BELLCRANK FELTS 1 LOWER ADJUSTABLE ROD

1 RETURN SPRING 1 SPRING EXTENSION PLATE

1 CLUTCH FORK TO BELLHOUSING RUBBER BOOT

1 BELLCRANK ASSEMBLY WITH PIVOT KIT

W-781 Big Block Clutch Linkage Kit



BIG BLOCK CLUTCH BELLCRANK

ACCURATE REPRODUCTION OF THE BIG BLOCK (Z-BAR, CROSS SHAFT OR BELLCRANK) INCLUDES AN INSTALLED GREASE ZERK FITTING, FRAME SIDE PIVOT BALL AND SEAT ASSEMBLY WITH NUT AND WASHER. HEAT TREATED.

PACKAGED WITH A COLOR LOGO HEADER CARD 67-69 CAMARO, 68-72 NOVA.

GM PART #: 3912602

W-780 67-72 Big Block Clutch Bellcrank



BB CLUTCH RETURN SPRING AND EXTENSION A

ACCURATE REPRODUCTION. BRACKET USED ON BIG BLOCK APPLICATIONS ONLY. MOUNTS TO EXHAUST MANIFOLD STUD. DIE STAMPED STEEL.

PACKAGED WITH A COLOR LOGO HEADER CARD. 67-69 CAMARO, 68-72 NOVA.

GM PART #: SPRING 3914896, EXTENSION 3899022

W-146C 67-72 Big Block Clutch Return Spring

W-782 67-72 Big Block Clutch Return Spring Extension



F-BODY BB, ALL A-BODY CLUTCH LOWER ADJUSTABLE PUSHROD

PLATED AND HEAT TREATED EXACT REPRODUCTION ROD AND SWIVEL. USED WITH BIG BLOCK AND SMALL BLOCK APPLICATIONS.

PACKAGED WITH A COLOR LOGO HEADER

CARD. 67-69 CAMARO, 68-72 NOVA, SB 75 NOVA, 68-72 CHEVELLE 67-69 FIREBIRD

GM PART #: ROD 3939116, SWIVEL 3840845

W-783 A & BB F-Body Lower Pushrod With Swivel

Over 40 Years of Manufacturing Excellence



70-81 CAMARO CLUTCH LINKAGE KITS

ALL SMALL OR BIG BLOCK. COMPLETE WITH ALL TECHNICALLY CORRECT COMPONENTS NEEDED FROM PEDAL TO CLUTCH FORK. QUALITY HEAT TREATED MATERIALS. DIAGRAM INCLUDED.

PACKAGED IN A HEAVYWEIGHT LOGO BOX.

1 UPPER PUSH ROD 1 UPPER ROD BOOT 3 ROD CLIPS 1 FRAME SIDE BRACKET 1 BLOCK SIDE STUD 1 FRAME SIDE BALL STUD 2 BELLCRANK FELTS 1 LOWER ADJUSTABLE ROD

1 RETURN SPRING 1 CLUTCH FORK TO BELLHOUSING

RUBBER BOOT

1 BELLCRANK ASSY - INSTALLED BALL STUD, PIVOT KIT, ZERK FITTING.

W-322 70-71 Camaro Clutch Linkage Kit W-323 72-81 Camaro Clutch Linkage Kit



ACCURATE REPRODUCTION INCLUDES INSTALLED GREASE ZERK FITTING, FRAME SIDE PIVOT BALL WITH NUT AND WASHER, PIVOT SEAT ASSEMBLY. QUALITY HEAT TREATED PRODUCT. ALL SMALL OR BIG BLOCK. PACKAGED WITH A COLOR LOGO HEADER CARD. 70-81 CAMARO. GM PART #: 3973082

W-316 70-81 Clutch Bellcrank Assembly

70-81 CLUTCH UPPER PUSH ROD FIREWALL BOOT 🛦

CORRECT REPRODUCTION. HIGH QUALITY MOLDED RUBBER WITH HEAVY STAMPED STEEL INSERT RING AS ORIGINAL. PACKAGED WITH A COLOR LOGO HEADER CARD. 70-81 CAMARO, 75-79 NOVA, 70-81 FIREBIRD.

GM PART #: 3973089

W-329 70-81 Clutch Upper Push Rod Firewall Boot

70-81 CLUTCH FRAMESIDE BELLCRANK BRACKET

ACCURATE REPRODUCTION IN STAMPED STEEL WITH BLACK EDP FINISH.

PACKAGED WITH A COLOR LOGO HEADER CARD. 70-81 CAMARO.

GM PART #: 3973086

W-694 70-81 Frameside Bellcrank Bracket

W-694

W-329



ACCURATE OF QUALITY REPRODUCTION OF UPPER CLUTCH PUSH ROD, HARDENED LIKE GM. PACKAGED WITH A COLOR LOGO HEADER CARD. 68-72 CHEVELLE, 68-72 EL CAMINO.

GM PART #: 3920618

W-521..... 68-72 Chevelle Upper Clutch Push Rod











70-81 CHEVY CLUTCH UPPER PUSHRODS A

OUR ACCURATE REPRODUCTIONS ARE HEAT TREATED FOR HARDNESS AS ORIGINAL. CORRECT DIAMETER ENDS FOR 70-71 AND 72-81 CLUTCH PEDAL ATTACHMENT. ORIGINAL BLACK OIL FINISH. PACKAGED WITH A COLOR LOGO HEADER CARD.

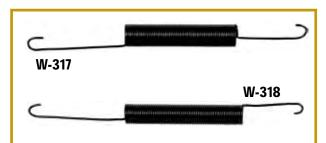
70-71 CAMARO, 71-72 FULLSIZE CHEVY.

GM PART #: 3973087

W-276 70-71 Upper Push Rod

72-81 CAMARO. **GM PART #: 3998670**

W-277 72-81 Upper Push Rod



70-81 GM CLUTCH RETURN SPRINGS 🛕

ACCURATE REPRODUCTION. CORRECT DIMENSIONAL SHAPE AND LENGTH. ORIGINAL BLACK OIL FINISH. PACKAGED WITH A COLOR LOGO HEADER CARD. 70-71 CAMARO, 71-72 FULLSIZE CHEVY.

GM PART #: 3973088

W-317 70-72 Clutch Return Spring 73-81 CAMARO.

GM PART #: 332519

W-318 73-81 Camaro Clutch Return Spring



58-81 CLUTCH PIVOT BALL AND STUD

ACCURATE REPRODUCTIONS HEAT TREATED FOR HARDNESS. CORRECT LENGTH FRAME SIDE BALL STUD FOR 70-81 CAMARO. BLOCK SIDE BALL WITH INTEGRAL SEAL FOR 58-81 ALL. 67-69 CAMARO, 64-69 CHEVELLE, 62-67 CHEVY II, 68-72 NOVA, 60-69 CORVAIR, 63-71 CORVETTE, 64-69 FULLSIZE CHEVY, 63-72 CHEVY TRUCK. GM PART #: 3866568

W-200 58-81 Block Side Screw In Pivot Ball 70-81 CAMARO, 70-75 NOVA, 70-73 FULLSIZE CHEVY. GM PART #: 3935289

W-319 70-81 Frame Side Ball Stud



64-81 GM CLUTCH LOWER ADJUSTABLE PUSHROD

CORRECT HIGH QUALITY HEAT TREATED REPRODUCTION.

PACKAGED WITH A COLOR LOGO HEADER CARD. 67-81 CAMARO,
64-67 CHEVELLE, 68-72 NOVA, 67-81 FIREBIRD, 71-74 VENTURA, 74 GTO.

GM PART #: ROD 3849703/3973076, NUT 124829, ROD {THREADED} 3840843

W-209 64-81 GM Lower Adjustable Pushrod, (3 pcs.)



61-81 GM BELL HOUSING TO CLUTCH FORK BOOT 🗘

CORRECT REPRODUCTION. QUALITY MOLDED RUBBER. 67-81 CAMARO, 68-79 NOVA, 64-81 CHEVELLE, 70-72 MONTE CARLO, 61-75 FULLSIZE CHEVY, 63-81 CORVETTE, 67-81 FIREBIRD, 64-74 TEMPEST/GTO, 71-74 VENTURA, 74 GTO 73-74 APOLLO, 73-74 OMEGA. GM PART #: 3841738 - 3993851 - 14007355

W-478..... 61-81 GM Clutch Fork Boot

CALL TOLL FREE 800-441-3866





68-72 CHEVELLE / EL CAMINO MASTER CLUTCH LINKAGE KITS 🗥

ALL SMALL OR BIG BLOCK. COMPLETE WITH ALL TECHNICALLY CORRECT COMPONENTS NEEDED FROM PEDAL TO CLUTCH FORK. QUALITY HEAT TREATED MATERIALS. DIAGRAM INCLUDED.

PACKAGED IN A HEAVYWEIGHT BOX.

1 UPPER PUSH ROD 1 UPPER ROD BOOT 3 ROD CLIPS 1 FRAME SIDE BRACKET 1 BLOCK SIDE STUD 1 FRAME SIDE BALL STUD 2 BELLCRANK FELTS 1 LOWER ADJUSTABLE ROD

1 CLUTCH FORK TO BELLHOUSING 1 RETURN SPRING 1 RETURN SPRING BRACKET (71-72) 1 FIREWALL RUBBER BOOT

1 CLUTCH FORK 2 PEDAL PADS

1 BELLCRANK ASSY - INSTALLED BALL STUD, PIVOT KIT, ZERK FITTING

1 CLUTCH AND BRAKE PEDAL ASSEMBLY WITH BUSHINGS AND CLIP

R-206...... 68-70 Chevelle/El Camino Master Clutch Linkage Kit R-207 71-72 Chevelle/El Camino Master Clutch Linkage Kit

68-72 CHEVELLE / EL CAMINO CLUTCH LINKAGE KITS A

ALL SMALL OR BIG BLOCK. COMPLETE WITH ALL TECHNICALLY CORRECT COMPONENTS NEEDED FROM PEDAL TO CLUTCH FORK. QUALITY HEAT TREATED MATERIALS. DIAGRAM INCLUDED.

PACKAGED IN A HEAVYWEIGHT LOGO BOX.

1 UPPER ROD BOOT 1 UPPER PUSH ROD 3 ROD CLIPS 1 FRAME SIDE BRACKET 1 BLOCK SIDE STUD 1 FRAME SIDE BALL STUD **2 BELLCRANK FELTS** 1 LOWER ADJUSTABLE ROD

1 RETURN SPRING 1 CLUTCH FORK TO BELLHOUSING 1 RETURN SPRING BRACKET (71-72) 1 FIREWALL RUBBER BOOT 1 BELLCRANK ASSY - INSTALLED BALL STUD, PIVOT KIT, ZERK FITTING.

R-208...... 68-70 Chevelle/El Camino Clutch Linkage Kit R-210 71-72 Chevelle/El Camino Clutch Linkage Kit







Over 40 Years of Manufacturing Excellence

rters Inc.



68-72 CHEVELLE CLUTCH BELLCRANK ASSEMBLY

OE QUALITY HEAT TREATED REPRODUCTION INCLUDES INSTALLED GREASE ZERK FITTING, FRAME SIDE PIVOT BALL WITH NUT AND WASHER AND PIVOT SEAT ASSEMBLY. ALL SMALL OR BIG BLOCK. PACKAGED WITH A COLOR LOGO HEADER CARD.

68-72 CHEVELLE, 68-72 EL CAMINO. GM PART #: 3920615

R-211..... 68-72 Chevelle Clutch Bellcrank Assembly



68-72 CLUTCH FRAMESIDE BELLCRANK BRACKET **A**

ACCURATE REPRODUCTION IN STAMPED STEEL WITH EDP COATED. FINISH. PACKAGED WITH A COLOR LOGO HEADER CARD.

68-72 CHEVELLE, 68-72 EL CAMINO. GM PART #: 3918098

R-212 68-72 Chevelle Frameside Bellcrank Bracket



71-72 CLUTCH RETURN SPRING BRACKET

EXACT REPRODUCTION OF ORIGINAL IN STAMPED STEEL WITH BLACK EDP COATED FINISH.

PACKAGED WITH A COLOR LOGO HEADER CARD. 71-72 CHEVELLE 71-72 EL CAMINO.

GM PART #: 3992305

R-213 71-72 Chevelle Clutch Return Spring Bracket



68-72 CHEVELLE CLUTCH RETURN SPRINGS

CORRECTDIMENSIONAL SHAPE, LENGTHANDTENSIONAS ORIGINAL WITH BLACK OIL FINISH. SMALL OR BIG BLOCK. PACKAGED WITH A COLOR LOGO HEADER CARD. 68-70 CHEVELLE, 68-70 EL CAMINO 6 5/8"

GM PART #: 3920614

R-216 68-70 Chevelle Clutch Return Spring

71-72 CHEVELLE, 71-72 EL CAMINO. 4 5/8" USE WITH FRAME BRACKET

GM PART #: 3992306

R-214 71-72 Chevelle Clutch Return Spring



68-72 CHEVELLE UPPER CLUTCH PUSH RODA

OE QUALITY REPRODUCTION OF UPPER CLUTCH PUSH ROD, UNLIKE OTHERS THAT WEAR OUT PREMATURELY, OURS ARE HARDENED STEEL LIKE ORIGINAL GM. PACKAGED WITH A COLOR LOGO HEADER CARD. 68-72 CHEVELLE, 68-72 EL CAMINO. GM PART #: 3920618

W-521...... 68-72 Chevelle Upper Clutch Push Rod



68-72 CLUTCH UPPER PUSH ROD FIREWALL BOOT A

CORRECT REPRODUCTION. HIGH QUALITY MOLDED RUBBER AS ORIGINAL. PACKAGED WITH A COLOR LOGO HEADER CARD.

68-72 CHEVELLE. 68-72 EL CAMINO

GM PART #: 3999904

R-215 68-72 Clutch Upper Push Rod Firewall Boot

<u>Classic Headquarters</u>

Over 40 Years of Manufacturing Excellence





69 SMALL BLOCK 4 SPEED LOWER LOCK OUT ROD

ACCURATE REPRODUCTION IN HEAT TREATED STEEL OF ORIGINAL FORGED ROD. CORRECT LENGTH FOR SMALL BLOCK. INCLUDES CORRECT SMALL BLOCK NUMERAL STAMPING. 69 CAMARO SB. GM PART #: 3955773



W-910 69 SB 4 Speed Lower Lock Out Rod, #5773



69 BIG BLOCK 4 SPEED LOWER LOCK OUT ROD▲

ACCURATE REPRODUCTION IN HEAT TREATED STEELOF ORIGINAL FORGED ROD. CORRECT LENGTH FOR BIG BLOCK. INCLUDES CORRECT BIG BLOCK NUMERAL STAMPING. 69 CAMARO BB. GM PART #: 39455776



W-912 69 BB 4 Speed Lower Lock Out Rod, #5776

67-69 UPPER LOCK OUT ROD, ALLA

ACCURATE REPRODUCTION IN STEEL OF ORIGINAL

FORGED ROD. FITS ALL MANUAL AND AUTOMATIC APPLICATIONS. NO STAMPING AS ORIGINAL. 67-69 CAMARO. GM PART #: 3945599

W-911 67-69 Upper Lock Out Rod, All

W-911

W-914A

69-72 4 SPEED LOCK OUT BELLCRANK ASSEMBLEY 🛦

INTERLOCK FRAME BELLCRANK ASSEMBLY FOR 302, 350, AND 396 WITH 4 SPEED TRANS. CORRECT STAMPINGS WITH ALL FACTORY MARKINGS. QUALITY WORKMANSHIP AND MATERIALS FOR AN EXACT, ORIGINAL APPEARANCE. PLATED GRAY PHOSPHATE. INCLUDES UPPER ROD BUSHING, SWIVEL, CUP, NUT AND WASHER. PACKAGED WITH A COLOR LOGO HEADER CARD. 69 CAMARO, 69-72 NOVA. GM PART#: 3945595 SUPPORT, 3955780 LEVER, 3792168 BUSHING,

W-913 69-72 4 Speed Lock Out Bellcrank Assembly



69 4 SPEED LOCK OUT LINKAGE🛦

3685801 CLIP

NONE FINER AVAILABLE INTERLOCK LINKAGE

SET FOR MUNCIE 4 SPEED. SUPERIOR QUALITY. ACCURATE STAMPINGS, QUALITY MATERIALS HEAT TREATED FOR HARDNESS AS ORIGINAL. INCLUDES FULLY ASSEMBLED BELLCRANK ASSEMBLY, UPPER AND LOWER (WITH STAMPED NUMERALS) LOCKOUT RODS FOR SMALL OR BIG BLOCK APPLICATION AND NECESSARY HARDWARE.

PACKAGED WITH A COLOR LOGO HEADER CARD. 69 CAMARO.

W-914A 69 SB 4 Speed Lock Out Linkage Set W-914B..... 69 BB 4 Speed Lock Out Linkage Set





67-72 SMALL BLOCK ENGINE FRAME MOUNTS

ACCURATE REPRODUCTIONS IN OEM THICKNESS STAMPED STEEL, TECHNICALLY CORRECT EXACT DIMENSIONAL HEIGHT AND WIDTH ALLOWS PROPER "FACTORY FIT" BLACK EDP COATED. PACKAGED AS A PAIR IN A COLOR LOGO BOX. 67-68 CAMARO 302, 327, 350, 69 CAMARO 307& 327, 68-69 NOVA 327, 69-72 NOVA 307

Officially Licensed GM Restoration Parts.

GM PART #: RH - 3892734, 3980938, LH - 3892733, 3955183

W-992 67-72 SB Engine Frame Mounts, Pair



69-74 302/350 ENGINE FRAME MOUNTS **A**

FAITHFUL REPRODUCTIONS IN OEM THICKNESS STAMPED STEEL. MOUNTS INCLUDE CORRECT PART NUMBER STAMPING AS ORIGINAL. EDP COATED BLACK FINISH. PACKAGED AS A PAIR IN A COLOR LOGO BOX. 69 CAMARO 302, 350, 69-74 NOVA 350.

Officially Licensed GM Restoration Parts.

GM PART #: RH - 3945507, LH - 3945508

R-270 69-70 302/350 Frame Mounts, Pair



67-68 BIG BLOCK ENGINE FRAME MOUNTS

FAITHFUL REPRODUCTIONS IN OEM THICKNESS STAMPED STEEL. EDP COATED BLACK FINISH. (NOTE: 67-68 MOUNTS CORRECT WITHOUT PART NUMBERS.) PACKAGED AS A PAIR IN A COLOR LOGO BOX. 67-68 CAMARO.

Officially Licensed GM Restoration Parts.

GM PART #: RH - 3912598, 3912090, LH - 3912597, 3912089

W-643 67-68 Big Block Frame Mounts, Pair



69-70 BIG BLOCK ENGINE FRAME MOUNTS

FAITHFUL REPRODUCTIONS IN OEM THICKNESS STAMPED STEEL. MOUNTS INCLUDE CORRECT PART NUMBER STAMPING AS ORIGINAL. EDP COATED BLACK FINISH. PACKAGED AS A PAIR IN A COLOR LOGO BOX. 69 CAMARO, 69-70 NOVA.

Officially Licensed GM Restoration Parts.

GM PART #: RH -3950114, 3980942, LH - 3950113, 3980941

W-649 69-70 Big Block Frame Mounts, Pair

Over 40 Years of Manufacturing Excellence



70-72 (FITS TO '81) CAMARO BIG BLOCK ENGINE FRAME MOUNTS, RH & LH, PAIR

ACCURATE REPRODUCTIONS IN OEM THICKNESS STAMPED STEEL. TECHNICALLY CORRECT FOR THE RELATIVELY RARE 70-72 FACTORY CAMARO BIG BLOCKS. COMPLETE WITH CORRECT FONT & SIZE STAMPED PART NUMBERS AND LOGO MARK. EXACT DIMENSIONAL HEIGHT AND WIDTH ALLOW PROPER "FACTORY FIT" (ENGINE MOUNT ATTACHMENT) OF ALL NEW BIG BLOCK INSTALLATIONS UP TO 1981. BLACK EDP COATED FINISH. PACKAGED IN A COLOR LOGO BOX. 70-81 CAMARO.

Officially Licensed GM Restoration Parts.

GM PART #: RH - 3964886, LH - 3982307

W-324 70-81 Big Block Engine Frame Mounts, Pair



64-67 CHEVELLE SB ENGINE FRAME MOUNTS

FAITHFUL REPRODUCTIONS IN OEM THICKNESS STAMPED STEEL. EDP COATED BLACK FINISH.

PACKAGED AS A PAIR IN A COLOR LOGO BOX.

64-67 CHEVELLE

Officially Licensed GM Restoration Parts.

GM PART #: RH - 3872816, LH -3872815

W-993 64-67 Small Block Frame Mounts, Pair



68-72 CHEVELLE SB/BB ENGINE FRAME MOUNTS▲

ACCURATE REPRODUCTIONS IN OEMTHICKNESS STAMPED STEEL, TECHNICALLY CORRECT EXACT DIMENSIONAL HEIGHT AND WIDTH ALLOWS PROPER "FACTORY FIT" BLACK EDP COATED FINISH. PACKAGED AS A PAIR IN A COLOR LOGO BOX.

68-72 CHEVELLE

Officially Licensed GM Restoration Parts.

GM PART #: RH - 3964886, LH - 3982307

W-995 68-72 Engine Frame Mounts, Pair



SB VALVE COVER TWO SLOT PLUG WIRE RETAINER SET **A**

FIRST TIME AVAILABLE! HIGH QUALITY AUTHENTIC TWO SLOT PLUG WIRE RETAINER AS ORIGINAL. (LATER REPLACEMENTS ARE 3 SLOT). SET INCLUDES FOUR RETAINERS, WITH STAMPED "AR" TEXT, SILVER CAD PLATING WITH BLACK COATED ENDS AS ORIGINAL. PACKAGED WITH A COLOR LOGO HEADER CARD. 67 CAMARO, 64-67 CHEVELLE, AND OTHER EARLY SB CHEVY APPLICATIONS PRIOR TO 1969

GM PART #: 3900494

W-972 SB Valve Cover Plug Wire Retainer Set (4)





Over 40 Years of Manufacturing Exce<mark>ll</mark>ence

arters Inc.



66-70 BIG BLOCK LOWER ALTERNATOR BRACKET

EXACT CAST IRON REPRODUCTION OF ORIGINAL BLOCK MOUNTED ALTERNATOR BRACKET.

PACKAGED WITH A COLOR LOGO HEADER CARD. 67-68 CAMARO, 68 CHEVY II, 66-68 CHEVELLE, 66-68 FULL SIZE CHEVY,

68-70 CHEVY TRUCK. GM PART #: 3925526

W-436 66-70 BB Lower Bracket, Cast Iron





65-68 BB CHEVELLE UPPER ALTERNATOR BRACKET▲

QUALITY STAMPING FROM ORIGINAL THICKNESS MATERIAL. FAITHFUL FACTORY APPEARANCE AND FUNCTION FOR CHEVELLE BIG BLOCKS. INCLUDES CORRECT TAB BRACKET. GLOSS BLACK. PACKAGED WITH A COLOR LOGO HEADER CARD. 65-68 CHEVELLE.

Officially Licensed GM Restoration Parts.

GM PART #: 3884506

W-888 65-68 BB Chevelle Upper Alternator Bracket



67-68 BB CAMARO UPPER ALTERNATOR BRACKET A

QUALITY STAMPING FROM ORIGINAL THICKNESS MATERIAL. FAITHFUL FACTORY APPEARANCE FOR BIG BLOCK CAMARO. GLOSS BLACK.

PACKAGED WITH A COLOR LOGO HEADER CARD.

67-68 CAMARO.

Officially Licensed GM Restoration Parts.

GM PART #: 3884506

W-889 67-68 BB Camaro Upper Alternator Bracket



69-72 BIG BLOCK ALTERNATOR MOUNTING SET🛦

OUR ORIGINAL 4 PIECE SET PACKAGING REMAINS AVAILABLE: UPPER ALTERNATOR BRACE, LOWER WATER PUMP BRACE AND STUD BOLT WITH NUT INCLUDED. ACCURATE, CRISP AND CLEAN STAMPINGS FOR 69-72 BIG BLOCK ENGINES. GLOSS BLACK FINISH. PACKAGED IN A COLOR LOGO BOX.

69-72 CAMARO, 69-72 CHEVELLE, 69-72 NOVA, 69-72 FULL SIZE CHEVY

Officially Licensed GM Restoration Parts.

GM PART #: UPPER 3940941, LOWER 3940939, STUD 3940944

W-417 69-72 All Big Block Alternator Bracket Set (4 pcs) W-417A 69-72 All Big Block Alternator Stud Bolt & Nut Only

W-417E 69-72 All Big Block Alternator Upper & Lower

Brackets Only (2pcs)

Over 40 Years of Manufacturing Excellence



69-72 BIG BLOCK ALTERNATOR MOUNTING SET 🛦

ORIGINAL HEAVY GAUGE STAMPED STEEL REPRODUCTIONS. TOP BRACKET, LOWER FRONT BRACKET, REAR SPACER AND BRACE WITH LOGO MARK AND PIVOT STUD BOLT SET WITH HARDWARE. ACCURATE ORIGINAL GAUGE STAMPINGS. ALL PARTS WITH FACTORY ORIGINAL FINISH. ALLTECHNICALLY CORRECT BRACKETS AND HARDWARE NEEDED FOR BIG BLOCK ALTERNATOR INSTALLATION ON 69 (LONG NECK WATER PUMP) ENGINE INSTALLATION. NINE PIECE SET. PACKAGED IN A COLOR LOGO BOX. 69-72 CAMARO, 69-72 NOVA, 69-72 CHEVELLE, 69-72 FULL SIZE CHEVY.

Officially Licensed GM Restoration Parts.

GM PART #: UPPER 3940941, LOWER 3940939, STUD 3940944

W-779 69-72 BB Alternator Bracket Set (9 piece)

69-72 BIG BLOCK ALTERNATOR MOUNTING REAR BRACE & SPACER ▲

FAITHFUL REPRODUCTION REAR BRACKET AND SPACER SET FOR BIG BLOCKS. INCLUDES ORIGINAL STAMPED LOGO MARK ON PLATED BRACE AND CORRECT ROUNDED ENDS ON SPACER WITH BLACK FINISH. 69-72 CAMARO, 69-72 NOVA, 69-72 CHEVELLE, 69-72 FULLSIZE CHEVY.

Officially Licensed GM Restoration Parts.

GM PART #: BRACE 3940942, SPACER 3940943

W-786 69-72 BB Rear Alternator Brace & Spacer

69-72 BIG BLOCK ALTERNATOR MOUNTING BOLT SET A

HEATTREATED LONG PIVOT STUD BOLT, NUT, SMALLADJUSTING BRACKET BOLT, LOCK WASHER, AND SPECIAL THICK WASHER. BLACK OIL FINISH. PACKAGED WITH A COLOR LOGO HEADER CARD.

69-72 CAMARO, 69-72 NOVA, 69-72 CHEVELLE, 69-72 FULLSIZE CHEVY.

GM PART #: PIVOT: 3940944

W-736 69-72 BB Alternator Mount Bolt Set (5 piece)

65-68 BIG BLOCK POWER STEERING BRACKETS▲

SUPERIOR REPRODUCTION BB CRADLE BRACKET DEEP DRAWN, ONE PIECE STAMPED STEEL AS ORIGINAL WITH FACTORY LOGO MARK. REAR BRACE INCLUDES CRIMPS AS ORIGINAL. TECHNICALLY CORRECT SET WITH ACCURATE GEOMETRY. EDP COATED BLACK. PACKAGED IN A COLOR LOGO BOX. 67-68 CAMARO, 68 CHEVY II, 65-68 FULLSIZE CHEVY. Officially Licensed GM Restoration Parts.

GM PART #: CRADLE 3876788, ADJUSTER 3863146

W-798 67-68 Camaro Bracket Set (2 pcs) 67-68 CAMARO, 68 CHEVY II, 65-68 FULLSIZE CHEVY.

Officially Licensed GM Restoration Parts. GM PART #: CRADLE 3876788

W-688 65-68 BB Cradle Bracket

67-68 CAMARO, 68 CHEVY II, 65-68 FULLSIZE CHEVY.

Officially Licensed GM Restoration Parts.

GM PART #: ADJUSTER 3863146

W-689..... 65-68 BB Rear Adjuster Brace







Over 40 Years of Manufacturing Excellence

arters Inc.



69-72 SMALL BLOCK ALTERNATOR BRACKET KITA

CORRECT REPRODUCTIONS FOR USE WITH LONG NECK WATER PUMP SMALL BLOCK ENGINES. CRISP STAMPINGS. LOWER BRACE FAITHFUL REPRODUCTION OF ORIGINAL UNLIKE CURRENT GM REPLACEMENT PIECE THAT WILL NOT ALLOW SMOG INSTALLATION. SET PACKAGED IN A COLOR LOGO BOX. 69-72 CAMARO, 69-72 NOVA, 69-72 CHEVELLE, 69-72 FULLSIZE CHEVY.

Officially Licensed GM Restoration Parts.

GM PART #: UPPER 3932410, LOWER 3951500,

REAR 3951574 PIVOT BOLT: 3932414

W-789 69-72 SB Alternator Bracket Set (7 pcs)



W-570 GM Restoration Parts





W-747

69-74 SMALL BLOCK ALTERNATOR BRACKETS

CORRECT REPRODUCTION FOR USE WITH LONG NECK WATER PUMP SMALL BLOCK ENGINES. CRISP STAMPINGS. PACKAGED WITH A COLOR LOGO HEADER CARD 69-72 CAMARO, 69-72 NOVA, 69-72 CHEVELLE, 69-72 FULLSIZE CHEVY, 69-72 CHEVY TRUCK.

Officially Licensed GM Restoration Parts.

GM PART #: UPPER 3932410

W-570 69-72 SB Upper Bracket Only

LOWER BRACE FAITHFUL REPRODUCTION OF ORIGINAL UNLIKE CURRENT GM REPLACEMENT PIECE THAT WILL NOT ALLOW SMOG INSTALLATION.

PACKAGED WITH A COLOR LOGO HEADER CARD 69-74 CAMARO, 69-74 NOVA, 69-74 CHEVELLE, 69-74 FULLSIZE CHEVY.

Officially Licensed GM Restoration Parts.

GM PART #: LOWER 3951500

W-787 69-74 SB Lower Bracket Only

PACKAGED WITH A COLOR LOGO HEADER CARD 69-72 CAMARO, 69-72 NOVA, 69-72 CHEVELLE, 69-72 FULLSIZE CHEVY.

Officially Licensed GM Restoration Parts.

GM PART #: REAR 3951574

W-747 69-72 SB Rear Brace & Spacer Only



69-72 SMALL BLOCK ALTERNATOR MOUNTING BOLT SET

SET INCLUDES A LOWER PIVOT BOLT WITH CORRECT RBW HEAD MARKING, UPPER MOUNTING HARDWARE (3 PIECE) INCLUDING THE SPECIAL THICK WASHER. 69-72 ALL.

Officially Licensed GM Restoration Parts.

GM PART #: PIVOT: 3932414

W-737 69-72 SB Alternator Mount Bolt Set (4 piece)

Over 40 Years of Manufacturing Excellence



67-68 Z-28/SS-350 POWER STEERING BRACKETS🛦

EXACT REPRODUCTIONS OF FACTORY ORIGINALS. ACCURATELY STAMPED STEEL CRADLE BRACKET AND REAR BRACE. EDP COATED BLACK. TWO PIECE SET IS PACKAGED IN A COLOR LOGO BOX. 67-68 CAMARO, 68 CHEVY II, 69 CHEVY TRUCK.

Officially Licensed GM Restoration Parts.

W-095 67-68 302/SS-350 Power Steering Bracket Set

GM PART #: 3892698

W-095A..... 67-68 302/SS-350 P/S Cradle Bracket

GM PART #: 3896900

W-095B 67-68 302/SS-350 P/S Rear Brace





69 BIG BLOCK POWER STEERING PUMP BRACKET SET 🗥

SET INCLUDES ALL THREE CORRECT REPRODUCTION STAMPED STEEL BRACKETS AND THE WATER PUMP MOUNTING LONG PIVOT BOLT. EDP BLACK FINISH. PACKAGED IN A COLOR LOGO BOX. 69 CAMARO, 69 NOVA, 69 CHEVELLE, 69 FULLSIZE CHEVY.

Officially Licensed GM Restoration Parts.

GM PART #: CRADLE 3946018, ADJUSTER 3946016, **SUPPORT 3946017**

W-418 69 BB Bracket Set (4 pcs)

W-418A Small Rear Support Bracket Only





69-76 SMALL BLOCK POWER STEERING BRACKETS

CORRECT REPRODUCTIONS FOR USE WITH LONG NECK WATER PUMP SMALL BLOCK ENGINES. CRISP STAMPINGS. SET PACKAGED IN A **Restoration** COLOR LOGO BOX. 69 CAMARO, 69 NOVA, 69 CHEVELLE, PRO SHOP 69 FULLSIZE CHEVY, 71 ALL, 72 ALL (EXC AC).

Officially Licensed GM Restoration Parts.

GM PART #: CRADLE 3941102, REAR BRACE 3959558, SIDE BRACKET 3941103

W-799 69-72 SB Power Steering Bracket Set (3 pieces)

69-76 CAMARO ,69-76 NOVA, 69-76 CHEVELLE, 69-76 FULLSIZE CHEVY.

GM PART #: 3941102

Officially Licensed GM Restoration Parts.

W-799B..... G9-76 SB Power Steering Cradle Bracket Only

69-72 CAMARO, 69-72 NOVA, 69-70 CHEVELLE, 69-70 FULLSIZE CHEVY, 71 ALL, 72 ALL (EXC AC).

Officially Licensed GM Restoration Parts.

GM PART #: 3959558

W-799A...... 69-72 SB Power Steering Rear Brace Only

69-76 CAMARO, 69-76 NOVA, 69-76 CHEVELLE, 69-76 FULLSIZE CHEVY. Mestoration Parts Officially Licensed GM Restoration Parts.

GM PART #: 3941103

W-799C...... 69-76 SB "S" Side Bracket Only



Restoration Parts

Series

PRO SHOP "



W-799A

W-799B





Over 40 Years of Manufacturing Excellence









59-67 CHEVROLET SCRIPT CHROME AND PAINTED VALVE COVERSA

ACCURATE REPRODUCTIONS OF ORIGINAL "CHEVROLET" SCRIPT VALVE COVERS IN CHROME OR READY FOR PAINT. CORRECT WIRE RETAINERS. ORIGINAL FACTORY QUALITY CHROME PLATING BY A TS/16-944 CERTIFIED OE SUPPLIER. (RE-CHROMED ORIGINALS LOOSE THEIR SHARP DEFINITIONS DURING THE RE-PLATING PROCESS; LOOKING "OVERDONE" IN APPEARANCE.) RH AND LH SET. SEPARATELY PACKAGED IN A COLOR LOGO DIVIDER BOX. 67 CAMARO, 67 CHEVY II, 64-67 CHEVELLE, 64-67 FULL SIZE. 67 TRUCK, 59-67 CORVETTE.

Officially Licensed GM Restoration Parts.

GM PART #: 3910297 3910298, 3903395

W-540 67 SS-350/Vette Valve Covers, Chrome, Pair

GM PART #: 3850049

W-541 SB Scripted Valve Covers, Painted, Pair



PRO SHOP ™ Series

68 Z-28/SS-350 CHROME AND PAINTED VALVE COVERS

ACCURATE REPRODUCTIONS OF ORIGINAL NEW DESIGN VALVE COVERS IN CHROME OR READY FOR PAINT. CORRECT WIRE RETAINERS AND FACTORY STAMPING MARK INCLUDED AS ORIGINAL. ORIGINALAPPEARANCE FACTORY QUALITY CHROME PLATING BY A TS/16-944 CERTIFIED OE SUPPLIER. (RE-CHROMED ORIGINALS LOOSE THEIR SHARP DEFINITIONS AND READABLE MARKS DURING THE RE-PLATING PROCESS; GIVING AN "OVERDONE" APPEARANCE.) RH AND LH SET. PACKAGED SEPARATELY IN A COLOR LOGO DIVIDER BOX. 68 CAMARO, 68 CHEVY II, 68 CHEVELLE, 68 FULL SIZE, 68 CORVETTE. Officially Licensed GM Restoration Parts.

GM PART #: 3923226

W-542 68 Valve Covers, Chrome Plated, Pair W-543 68 Valve Covers, Painted, Pair

Restoration Parts

PRO SHOP ™ Series



69-70 302/350 TIMING CHAIN COVER 8" BALANCER A

FAITHFUL REPRODUCTION IN OEM THICKNESS STAMPED STEEL INCLUDES CORRECT TIMING TAB WITH "A O R" MARKINGS WELDED TO COVER AS ORIGINAL. NOT A LOW QUALITY GENERIC AFTERMARKET COVER, EDP COATED BLACK.

PACKAGED IN A LOGO BOX.

69-70 CAMARO, 69-70 NOVA 69-70 CHEVELLE, 69-70 FULLSIZE CHEVY, 69-70 CORVETTE.

GM PART #: 3946870

R-260...... 69-70 302/350 Timing Chain Cover, 8" Balancer



66-70 BIG BLOCK TIMING CHAIN COVER 7" BALANCER▲

FAITHFUL REPRODUCTION IN OEM THICKNESS STAMPED STEEL INCLUDES CORRECT TIMING TAB WITH "A O R" MARKINGS WELDED TO COVER AS ORIGINAL. THERE ARE SMALL. BUT IMPORTANT DIFFERANCES BETWEEN THE YEARS. ONLY THE 66 COVER HAS A PROVISION FOR A BOLT TO GO THROUGH THE OIL PAN TO TIMING COVER, 66 & 67-68 HAVE NO PROVISION FOR LOCATING DOWL PINS. 69-70 HAS DOWL PIN HOLES. NOT A LOW QUALITY GENERIC AFTERMARKET COVER, EDP COATED BLACK. PACKAGED IN A LOGO BOX.

67-70 CAMARO, 68-70 NOVA 66-70 CHEVELLE, 66-70 FULLSIZE CHEVY, 65-70 CORVETTE.

GM PART #: 3882820, 3935443

R-263...... 66 Big Block Timing Chain Cover, 7" Balancer R-264...... 67-68 Big Block Timing Chain Cover, 7" Balancer R-265...... 69-70 Big Block Timing Chain Cover, 7" Balancer



66-70 BIG BLOCK TIMING CHAIN COVER 8" BALANCER

FAITHFUL REPRODUCTION IN OEM THICKNESS STAMPED STEEL INCLUDES CORRECT TIMING TAB WITH "A O R" MARKINGS WELDED TO COVER AS ORIGINAL. THERE ARE SMALL, BUT IMPORTANT DIFFERANCES BETWEEN THE YEARS. ONLY THE 66 COVER HAS A PROVISION FOR A BOLT TO GO THROUGH THE OIL PAN TO TIMING COVER. 66 & 67-68 HAVE NO PROVISION FOR LOCATING DOWL PINS. 69-70 HAS DOWL PIN HOLES. NOT A LOW QUALITY GENERIC AFTERMARKET COVER. EDP COATED BLACK. PACKAGED IN A LOGO BOX.

67-70 CAMARO, 68-70 NOVA 66-70 CHEVELLE, 66-70 FULLSIZE CHEVY, 65-70 CORVETTE.

GM PART #: 3885054, 3935444

R-266...... 66 Big Block Timing Chain Cover, 8" Balancer R-267 67-68 Big Block Timing Chain Cover, 8" Balancer R-268...... 69-70 Big Block Timing Chain Cover, 8" Balancer















CORRECT IGNITION COIL BRACKETS, OE A

PROPRIETARY TOOLING. OEM THICKNESS STAMPED STEEL. EXACT FIT, SUPERIOR WORKMANSHIP. COIL BRACKETS INCLUDES CORRECT SHOULDERED RETAINING SCREW AS ORIGINAL. EACH BRACKET HAS CORRECT ANGLE TO ENSURE PROPER FITMENT, CLEAR ZINC PLATED. ALL APPLICATIONS ARE FROM PRE 1972 GM PARTS MANUALS. LATER GM BOOKS ADD OLDER APPLICATIONS DUE TO SUPPERSEDED PART NUMBERS.

PACKAGED WITH A COLOR LOGO HEADER CARD. 67-68 CORVETTE 427, 69 CORVETTE 427 WITH T. IGN., 70-72 CORVETTE 454, 67 CAMARO 327 2BBL., 68-69 CAMARO 307, 327, 350, 396 EXC. COWL HOOD, 70-72 CAMARO EXC. Z-28, 68 CHEVY II 327 EXC. HP, 69-74 NOVA V-8, 68 CHEVELLE 327 EXC HP., 69-72 CHEVELLE, 71-72 MONTE CARLO, 68-70 FULLSIZE CHEVY EXC PG, 71-72 FULLSIZE CHEVY EXC 400 & 454, 68-72 CHEVY TRUCK EXC TILT.

GM PART #: 1970344

R-145 Coil Bracket 25 Degree With Bolt, Correct

67 CAMARO 327 4BBL., 69 CAMARO 302 & 350 WITH COWL HOOD, 70-72 CAMARO Z-28, 68 CORVETTE EXC 427, 69 CORVETTE EXC T IGN. & 427, 70-72 CORVETTE 350, 66-67 CHEVY II & CHEVELLE 327 EXC HP.

GM PART #: 1966876

R-146 Coil Bracket 35 Degree With Bolt, Correct

68 CAMARO 302, 69 CAMARO 302 WITHOUT COWL HOOD. 68 NOVA & CHEVELLE 327 SP H/PERF.

GM PART #: 1971011

R-147..... Coil Bracket 30 Degree With Bolt, Correct

69 Z-28 LH REAR PLUG WIRE TOWER▲

ACCURATE REPRODUCTION FINISHED IN CHEVY ORANGE. PACKAGED WITH A COLOR LOGO HEADER CARD. 69 CAMARO.

GM PART #: PART OF ENGINE ASSEMBLY

W-791 69 LH Rear Plug Wire Tower



SB VALVE COVER TWO SLOT PLUG WIRE RETAINER SET 🗥

FIRST TIME AVAILABLE! HIGH QUALITY AUTHENTIC TWO SLOT PLUG WIRE RETAINER AS ORIGINAL. (LATER REPLACEMENTS ARE 3 SLOT). SET INCLUDES FOUR RETAINERS, WITH STAMPED "AR" TEXT, SILVER CAD PLATING WITH BLACK COATED ENDS AS ORIGINAL.

PACKAGED WITH A COLOR LOGO HEADER CARD. 67 CAMARO, 64-67 CHEVELLE, AND OTHER EARLY SB CHEVY APPLICATIONS PRIOR TO 1969 **GM PART #: 3900494**

W-972 Small Block Valve Cover Plug Wire Retainer Set (4)

Over 40 Years of Manufacturing Excellence



302 (Z-28) SMALL BLOCK PISTONS▲

HI-TECH HYPEREUTECTIC HIGH PERFORMANCE PISTONS ARE ENGINEERED AND UPGRADED FROM THE ORIGINAL Z-28 PISTONS. THE ENGINEERING, TOOLING AND MANUFACTURER OF THESE PISTONS WAS DONE BY OUR QS-9000 & ISO-9001 PISTON MANUFACTURER WHO HAS OVER 30 YEARS EXPERIENCE IN PISTON MANUFACTURE FOR THE OE'S, AFTERMARKET, AND THE PERFORMANCE RACING MARKET. CAST WITH 16-18% CERTIFIED SILICON ALLOY, HYPEREUTECTIC PISTONS ARE T-6 HARDENED, SUITABLE FOR EVEN VERY HIGH PERFORMANCE APPLICATIONS. PRECISION MACHINED USING CNC MACHINES AND DIAMOND TOOLING, OUR SUPER HIGH PERFORMANCE PISTON RETAINS THE ORIGINAL DOME DESIGN FOR ALL 302 ENGINES, STOCK COMPRESSION RATIO (11:1 WITH 64 CC HEADS). ALL NEW TOOLING WAS SPECIFICALLY MADE INCLUDING A MASTER MACHINING CAM DESIGNED TO ACCURATELY MACHINE THE PROFILE AND TAPER OF THE PISTON EXACTLY AS THE ORIGINAL. (MOST MANUFACTURERS JUST HAVE A FEW GENERIC CAMS AND THEY PICK THE CLOSEST ONE TO DO THIS JOB). EACH ALLOY BATCH IS TESTED AND CERTIFIED BY AN INDEPENDENT LABORATORY BEFORE CASTING. PISTONS ARE HARDENED TO EXACT SPECS IN COMPUTER CONTROLLED HARDENING CHAMBERS. EXCLUSIVE - THE UNDERSTRUCTURE OF OUR PISTON WAS RE-ENGINEERED USING A SPECIAL DESIGN. THIS DESIGN ALLOWS FOR PISTON DOME MACHINING (0.143") TO SAFELY REDUCE THE COMPRESSION RATIO TO 10:1 WHILE MAINTAINING ENGINE BALANCE AND PISTON STRENGTH. FREE FLOATING WRIST PIN AND SPIROLOCK RETAINERS INCLUDED. USES 5/16" COMPRESSION RINGS, 3/16" OIL RING. COMPRESSION HEIGHT OF 1.80". SORTED IN SETS OF EIGHT BY SIZE AND WEIGHT TO BALANCE AND BLUEPRINT TOLERANCES. [+/- .0004" & 1.5 GRAMS OR BETTER]. COMPARE THIS WARRANTY TERM TO OTHERS! - TWO FULL YEARS IN STREET CARS. INDIVIDUALLY PLASTIC SLEEVED AFTER FACTORY SORTING AND SHIPPED IN SPECIAL FOUR DIVIDER FULL COLOR LOGO BOXES.

EP-630 302 11:1 Piston, Standard, Set 8 GM PART# 3946876 EP-631 302 11:1 Piston, .030 Over, Set 8 GM PART# 3946882 EP-632 302 11:1 Piston, .040 Over, Set 8 GM PART# N/A EP-633 302 11:1 Piston, .060 Over, Set 8 GM PART# N/A





<u>Classic Headquarters</u>

Over 40 Years of Manufacturing Excellence



SHORT WATER PUMP CRANKSHAFT & P/S DRIVER PULLEYS 🗥

CORRECT STAMPED NUMERALS AND TEXT, STANDARD GROOVE FOR LISTED APPLICATIONS. EDP COATED BLACK.

67-68 CAMARO, 64-68 CHEVY II & CHEVELLE, 55-68 FULL SIZE, 64-72 CHEVY TRUCK, 66-67 CORVETTE. GM PART #: 3755820 STAMPED 3755820-BC GM

W-970 55-72 SB Single Groove Crankshaft Pulley w/out AC, (6-3/4" Diameter)

67-68 CAMARO, 64-68 CHEVY II, 64-68 CHEVELLE, 64-68 CHEVY FULLSIZE, 67-74 CORVETTE, 67-72 CHEVY TRUCK.

GM PART #: 3751232 STAMPED 3751232 GM-BB-RF

W-938 67-74 SB Power Steering Driver Pulley, (6-3/4" Diameter)

67-68 CAMARO, 65-68 CHEVELLE, 65-68 FULLSIZE CHEVY.

GM PART #: 3874416 STAMPED 3874416 BP

W-939 65-68 BB Power Steering Driver Pulley, (6-5/8" Diameter)



W-395



W-396



W-394

LONG WATER PUMP BIG BLOCK & Z-28 **DEEP GROOVE PULLEYS**

69 302 (Z28), 396/375, 427, 454. FAITHFUL REPRODUCTIONS INCLUDES CORRECT PART NUMBER. STAMPING. AND CODING AS ORIGINAL. STAMPED STEEL. 69-74 CAMARO, 69-70 NOVA, 69-71 CHEVELLE, 71-72 MONTE CARLO, 69 FULLSIZE CHEVY.

GM PART #: 3941105

W-395 69-74 Power Steering Pulley, Deep Single Groove

DEEP DOUBLE GROOVE. FAITHFUL REPRODUCTION INCLUDES CORRECT PART NUMBER STAMPING AND CODING AS ORIGINAL. STAMPED STEEL. 69-70 CAMARO, 69-70 NOVA, 69-70 CHEVELLE, 69-70 FULLSIZE CHEVY.

GM PART #: 3955291

W-396..... 69-70 396 375HP Crank Pulley, Deep Double Groove

FAITHFUL REPRODUCTION INCLUDES CORRECT PART NUMBER STAMPING AND CODING AS ORIGINAL. 69 CAMARO, 69 NOVA, 69 CHEVELLE.

GM PART #: 3947824

W-394 69 396 375HP Water Pump Pulley, Deep Single Groove

Over 40 Years of Manufacturing Excellence

Classic

WATER PUMP PULLEY REINFORCEMENT PLATEA

NICE REPRODUCTION OF ORIGINAL. EDP COATED. A MUST FOR CORRECT PULLEY ALIGNMENT. PACKAGED WITH A COLOR LOGO HEADER CARD. 68 CAMARO, 64-68 CHEVELLE, 66-68 CHEVY II, 58-61 & 67-68 CORVETTE, 55-68 TRUCK, 55-68 FULL SIZE CHEVY

GM PART #: 3720616

W-031 55-68 Water Pump Pulley Reiforcement



69 Z-28 (302) DEEP GROOVE WATER PUMP PULLEY▲

ACCURATE FAITHFUL REPRODUCTION INCLUDES CORRECT PART NUMBER STAMPING AND CODING AS ORIGINAL. STAMPED STEEL. EDP COATED BLACK FINISH. 69 CAMARO.

GM PART #: 3841738-3993851-14007355

W-851 69 Z-28 Water Pump Pulley, Deep Single Groove



69 Z-28 (302) DEEP GROOVE CRANK PULLEY▲

69302 (Z28). REPRODUCTION INCLUDES CORRECT PART NUMBER STAMPING AND CODING AS ORIGINAL. STAMPED STEEL. EDP COATED BLACK FINISH. 69-74 CAMARO.

GM PART #: 3956668

W-457..... 69 Z-28 Crank Pulley, Deep Double Groove



69-75 3 GROOVE (WITH A/C) CRANKSHAFT PULLEYSA

TRIPLE GROOVE. FAITHFUL REPRODUCTION INCLUDES CORRECT PART NUMBER STAMPING AND CODING AS ORIGINAL. STAMPED STEEL. EDP COATED BLACK FINISH.

69-75 CAMARO, 69-75 NOVA, 69-75 CHEVELLE, 69-75 FULLSIZE CHEVY.

GM PART #: 3972180

W-036 69-75 SB, Triple Groove Crankshaft Pulley With AC

GM PART #: 3937787

W-037 69-75 BB, Triple Groove Crankshaft Pulley With AC



69-72 BIG BLOCK CRANKSHAFT PULLEY 2 GROOVE

FAITHFUL STAMPED STEEL REPRODUCTION WITH CORRECT PART NUMBER AND CODE DIE STAMPED AS ORIGINAL. SHALLOW GROOVE PULLEY FOR LONG WATER PUMP BIG BLOCKS: 396/325-350 HP ALSO 402 & 427 EXCEPT HI-PERFORMANCE.

69-72 CAMARO, 69-72 NOVA, 69-72 CHEVELLE, 69-72 FULLSIZE CHEVY.

GM PART #: 3952990

W-396AD ... 69-72 BB, Double Groove Crankshaft Pulley Exc. Hi-Perf







DEEP GROOVE ALTERNATOR PULLEYS

ACCURATE PLATED REPRODUCTION WITH STAMPED PART NUMBER, 65-66 FULL SIZE CHEVY, 66 CHEVELLE, 67 CAMARO. 65-69 CORVETTE.

GM PART #: 3829387

W-644 65-69 Deep Groove Alternator Pulley 68-70 CAMARO, 68-70 CHEVELLE, AND 69-72 CORVETTE WITH SPECIAL/HI-PERF 396, 69 Z28 CAMARO, 69 FULL SIZE WITH SP/HI-PERF 427, 71 Z-28, 68 FULL SIZE WITH 42 AMP ALT. ACCURATE PLATED REPRODUCTION WITHOUT A STAMPED PART NUMBER, AS ORIGINAL.

GM PART #: 1970831

W-645 68-72 Deep Groove Alternator Pulley

64-81 ALTERNATOR FAN PULLEY NUT, PLATED 🗥

CORRECT ZINC PLATED ALTERNATOR PULLEY NUT. 11/16-20 THREAD 15/16 HEX

64-81 GM CARS AND TRUCKS

GM PART #: N/A

H-163 64-81 Alternator Fan Pulley Nut, Plated





CORRECT 11 BLADE ALTERNATOR FANS

PROPRIETARY TOOLING. OEM THICKNESS STAMPED STEEL. EXACT FIT, SUPERIOR WORKMANSHIP. BOTH FANS WERE FACTORY INSTALLED FROM 1968 TO 1970 PLEASE RESEARCH FOR CORRECT APPLICATION. THERE ARE MANY OPINIONS AS TO WHICH IS CORRECT FOR SPECIFIC NEED. PACKAGED WITH A COLOR LOGO HEADER CARD, 68-69 ALL GM

1969488 GM PART #:

R-301 68-69 Correct Alternator Fan With Hook

69-70 ALL GM

GM PART #: 1966990

R-300...... 69-70 Correct Alternator Fan Without Hook







RESTORATION DISC BRAKE BACKING PLATESA

CORRECT CAD SILVER PLATING WITH CORRECT STAMPED PART NUMBERS. PACKAGED AS A PAIR IN A COLOR LOGO BOX.

Officially Licensed GM Restoration Parts. 67-68 CAMARO, 68 CHEVY II, 67-68 CHEVELLE, 67-68 FIREBIRD, 67-68 TEMPEST/GTO.

GM PART #: RH - 1381722, LH - 138123

W-416 67-68 Disc Backing Plates, Pair 69 CAMARO, 69-72 NOVA, 69 FIREBIRD.

W-383A ... 69-72 Disc Backing Plates, Pair

GM PART #: RH - 5463496, LH - 5463497

A-BODY DISC BRAKE BACKING PLATESA

CORRECT SILVER PLATING WITH CORRECT STAMPED PART NUMBERS. ENGINEERED TO FIT ORIGINAL AND SLIGHTLY LARGER DIAMETER HUB REPLACEMENT ROTORS. PACKAGED AS A PAIR IN A COLOR LOGO BOX. 69-72 CHEVELLE, 69-72 TEMPEST/ GTO, 69-72 GRAND PRIX, 69-72 SKYLARK.

Officially Licensed GM Restoration Parts. GM PART #: RH - 5463566, LH - 5463565

W-383 69-72 A-Body Backing Plate. Pair





69-74 REPRODUCTION DISC CALIPER DUST CAPA

TECHNICALLY CORRECT BRAKE BLEEDER VALVE CAPS. ACCURATE REPRODUCTIONS IN CORRECT BLUE COLOR KEEP GREASE FITTINGS CLEAN. PACKAGED WITH A COLOR LOGO HEADER CARD.

GM PART #: 3925047

W-561 Bleeder Fitting Dust Cap, Blue, Pair



SUBFRAME MOUNT PLATE REPAIR SET A

HEAVY DIE STAMPED, PLATED STEEL PLATES ACCURATELY REPAIR THE FRONT, MIDDLE AND REAR SUBFRAME TOP MOUNTING POINTS. SET OF SIX PLATES. WELDING REQUIRED. PACKAGED WITH A COLOR LOGO HEADER CARD. 67-69 CAMARO, 68-74 NOVA, 67-69 FIREBIRD, 71-74 VENTURA, 73-74 APOLLO.

W-646 Subframe Mount Plate Repair Set



SUBFRAME MOUNTING HOLE REPAIR SET **A**

FOUR CORRECT GAUGE AND HOLE SIZE PLATED METAL PLATES REPAIR RUSTED, ENLARGED HOLE OR THIN TOPS OF THE FOUR SUBFRAME TO BODY MOUNTING BRACKETS. WELDING REQUIRED. PACKAGED WITH A COLOR LOGO HEADER CARD. 67-81 CAMARO, 68-74 NOVA, 67-81 FIREBIRD, 71-74 VENTURA, 73-74 APOLLO.

W-696..... Subframe Mounting Hole Repair Set



Over 40 Years of Manufacturing Excellence

arters Inc.



PARK BRAKE LEVER, BAR AND SPRING KITSA

OE QUALITY HEAT TREATED REPRODUCTION STAMPED STEEL PARK BAKE LEVER KIT. GM 9-1/2" REAR BRAKES.
PACKAGED WITH A COLOR LOGO HEADER CARD.
67-81 CAMARO, 64-79 NOVA, 64-83 CHEVELLE / MALIBU, 64-87 EL CAMINO, 70-77,82-87 MONTE CARLO, 77-80 FULL SIZE (WITH 9 1/2" BRAKES), 82-93 S-10

GM PART #: RH - 458484, LH - 458483 AC DELCO : RH - 179-2013, LH - 179-2012

R-514 Park Brake Lever, Bar And Spring Kit, LH R-515 Park Brake Lever, Bar And Spring Kit, RH



PARK BRAKE HORIZONTAL GUIDE BAR, EACH 🗥

EXACT REPRODUCTION OF ORIGINAL IN STAMPED STEEL PACKAGED WITH A COLOR LOGO HEADER CARD 67-81 CAMARO, 64-79 NOVA, 64-83 CHEVELLE / MALIBU, 64-87 EL CAMINO, 70-77,82-87 MONTE CARLO, 77-80 FULL SIZE (WITH 9 1/2" BRAKES), 82-93 S-10.

R-512 Park Brake Horizontal Guide Bar, Each



PARK BRAKE GUIDE BAR SPRING, PAIRA

CORRECT REPRODUCTION GREEN SPRINGS.
PACKAGED WITH A COLOR LOGO HEADER CARD
67-81 CAMARO, 64-79 NOVA, 64-83 CHEVELLE / MALIBU, 64-87 EL
CAMINO, 70-77,82-87 MONTE CARLO, 77-80 FULL SIZE
(WITH 9 1/2" BRAKES), 82-93 S-10.

R-513 Park Brake Guide Bar Springs, Pair



PARK BRAKE CABLE RETAINING CLIP SET ...

HOLDS FRONT AND BOTH REAR PARK BRAKE CABLES TO SUBFRAME AND BODY. 67-69 CAMARO AND MOST OTHER GM. SETS PACKAGED IN A COLOR POLY BAG.

GM PART #: 3875092

W-228A..... 67-69 Cable Retaining Clips, Three W-228..... 67-69 Cable Clip, Each (bulk)



PARK BRAKE FRAME GUIDE BAR

ACCURATE REPRODUCTION, HARDENED STEEL PACKAGED WITH A COLOR LOGO HEADER CARD. 67-69 CAMARO, 68-74 NOVA, 67-69 FIREBIRD, 71-74 VENTURA, 74 GTO. 73-74 APOLLO.

GM PART #: 3925047

W-397 67-72 Frame Guide Bar

Over 40 Years of Manufacturing Excellence



OE "SPIRAL WOUND" PARK BRAKE SYSTEM PARTS 🚣

EACH A CONCOURS QUALITY ACCURATE REPRODUCTION. "SPIRAL WOUND" CABLES MANUFACTURED BY OUR ISO/TS16944 CERTIFIED OF MANUFACTURER TO ORIGINAL FACTORY SPECIFICATIONS AND EXACT ORIGINAL APPEARANCE.

EACH PACKAGED WITH A COLOR LOGO HEADER CARD.

67-69 F-BODY OE PARK BRAKE SYSTEM KIT 🗘

TECHNICALLY CORRECT. PACKAGED IN A COLOR LOGO BOX.

W-863 0E Park Brake System Kit, (13 pieces)

GM PART #: 1ST DESIGN - 3892741 - 2ND DESIGN - 9793660

W-330 OE Front "spiral wound" Cable

GM PART #: 3934646 - 3934645 67-69 CAMARO & 68-75 NOVA.

W-278OE Rear "spiral wound" Cable, Each

GM PART #: 3914813

W-273 OE Center Park Brake Cable, 79"

TECHNICALLY CORRECT FOR THE FOLLOWING: 60-68 CORVAIR, 64-69 CHEVELLE, 67-71 CAMARO, 68-71 NOVA, 65-70 PASS, 64-68 CORVETTE, 67-69 CHEVY TRUCK. WILL WORK FOR MOST MODELS UP TO 1982.

GM PART #: BEFORE 6/1972 - 6256437 - AFTER 6/1972 - 1497525

W-902Park Brake Equalizer, Correct

W-863 Kit

TECHNICALLY CORRECT FOR: CHEVROLET - 67-81 CAMARO, 64-79 CHEVELLE, 68-79 NOVA, 65-79 PASS, 60-68 CORVAIR. PONTIAC - 64-74 ALL. OLDSMOBILE - 64 CUTLASS, 65-70 ALL EXC TORONADO, 71-72 ALL. BUICK - 66-74 ALL.

GM PART #: 537485

W-903 Park Brake Connector, Correct, Pair

GM PART #: 3875092

W-228A.....Park Cable Retaining Clips, Three

W-904Cable Adjustment Nuts, Pair

67-69 CAMARO, 68-72 CHEVELLE.

GM PART #: 3925047

W-397Frame Center Cable Guide Bar





REPLACEMENT REAR PARK BRAKE CABLE

HIGH QUALITY OE MANUFACTURER REPLACEMENT CABLE. IDENTICAL TO CURRENT GM REPLACEMENT WITH CONDUIT STYLE CASING. PACKAGED WITH A COLOR LOGO HEADER CARD. 67-69 CAMARO AND FIREBIRD, 68-75 NOVA. GM PART #: 3934646 - 3934645

W-854Rear Park Brake Cable, Replacement



Over 40 Years of Manufacturing Excellence Control of Manufacturing Excellence Contr

OE OUALITY REPRODUCTION FACTORY FRONT END REBUILD PARTS



CLASSIC SUSPENSION

CORRECT IN APPEARANCE WITH ORIGINAL FACTORY INSTALLED COMPONENTS. HIGH QUALITY REPRODUCTIONS FROM CLASSIC SUSPENSIONS. MANUFACTURED BY QS-9000 AND ISO/TS16-944 CERTIFIED OE SUPPLIERS TO MODERN TECHNICAL SPECIFICATIONS WHILE OFFERING GM CLASSIC RESTORERS AN ORIGINAL APPEARANCE AND EXACT FIT REPLACEMENT OF THE ORIGINAL. FEATURES CAST LOOK PLATING INHIBITING CORROSION AND ENSURING A FRESH CAST LOOK.

Officially Licensed GM Restoration Parts.





Parts

REPRODUCTION BALL JOINT ASSEMBLIES A

PACKAGED IN A COLOR LOGO CHIPBOARD BOX. 67-69 CAMARO, 68-74 NOVA, 65-72 CHEVELLE, 70-72 MONTE CARLO, 67-69 FIREBIRD, 69-72 GRAND PRIX, 67-72 TEMPEST/GTO, 71-74 VENTURA, 67-72 CUTLASS, 73-74 OMEGA, 67-72 SKYLARK, 73-74 APOLLO.

Officially Licensed GM Restoration Parts.

GM PART #'S: 3963842, 3877058, 9758711 (TRW 10195)

SS-195......Ball Joint, Upper, With Hardware

GM PART #'S: 3875067, 9757826 (TRW 10197)

SS-197 Ball Joint, Lower, With Hardware





REPRODUCTION FACTORY END LINK SET A

PACKAGED IN A COLOR LOGO CHIPBOARD BOX. 67-92 CAMARO, 62-63 CHEVY II V8, 64-81 FULLSIZE CHEVY, 68-78 NOVA, 73-77 CHEVELLE, 71-80 VEGA 71-80 MONZA, 62-75 CHEVY TRUCK, 67-92 FIREBIRD.

Officially Licensed GM Restoration Parts.

GM PART #: 3888862, 487129, 464167

SS-39...... Reproduction Factory End Link Set

Over 40 Years of Manufacturing Excellence





REPRODUCTION TIE ROD ENDS

Features cast look plating inhibiting corrosion and ensuring a fresh cast look.

Each packaged in a color logo chipboard box.

Officially Licensed GM Restoration Parts.





67-69 CAMARO, 64-70 CHEVELLE, EL CAMINO, 70 MONTE CARLO, 68-74 NOVA, 76-80 VEGA, 76-80 MONZA, 64-70 CUTLASS, 73-74 OMEGA, 75-80 STARFIRE, 75-80 ASTRE, 75-80 SUNBIRD, 67-68 FIREBIRD, 69-70 GRAND PRIX, 64-65 PONTIAC TEMPEST/GTO, 71-72 PONTIAC VENTURA (EXC 350), 73-74 APOLLO, 75-80 SKYHAWK,

..... Outer Tie Rod

SS-333



REPRODUCTION IDLER ARM, TIE ROD SLEEVE & CLAMPA



Features cast look plating inhibiting corrosion and ensuring a fresh cast look.

Each packaged in a color logo chipboard box.

Officially Licensed GM Restoration Parts.





IDLER ARM ASSEMBLIES

67 CAMARO & FIREBIRD.

Officially Licensed GM Restoration Parts. GM PART #: 3908383 (TRW 18717)

SS-100 67 Idler Arm Assembly

68-69 CAMARO, 68-74 NOVA, 68 FIREBIRD, 71-72 VENTURA, 73-74 OMEGA, 73-74 APOLLO. Officially Licensed GM Restoration Parts. GM PART #: 3917579, 3989447 (TRW 18718)

SS-718 68-74 Idler Arm Assembly







TIE ROD SLEEVES

FAITHFUL, ACCURATE REPRODUCTION INCLUDING CLAMPS AND CORRECT HARDWARE. MANUFACTURED BY A QS-9000 AND ISO/TS16-944 CERTIFIED OE SUPPLIER TO MODERN TECHNICAL AND SAFETY SPECIFICATIONS WHILE OFFERING GMCLASSIC RESTORERS AN ORIGINAL APPEARANCE AND EXACT FIT REPLACEMENT OF THE ORIGINAL. FROM CLASSIC SUSPENSIONS. PACKAGED IN A COLOR LOGO BOX. 67-69 CAMARO, 68-74 NOVA, 65-70 FULLSIZE CHEVY, 67-70 CHEVY TRUCK, 67-68 FIREBIRD, 71-72 VENTURA, 73-74 OMEGA.

Officially Licensed GM Restoration Parts.

GM PART #: SLEEVE 3855946, CLAMP 3886435 (TRW ES350S)

SS-350 Tie Rod Sleeve Assembly

64-83 AMC AMERICAN, AMX, CONCORD, GREMLIN, HORNET, JAVELIN, RAMBLER, ROGUE, SPIRIT, 78-87 BUICK REGAL, 78-81 BUICK CENTURY, 75-80 BUICK SKYHAWK, 64-70 BUICK SKYLARK, 64-70 CHEVELLE, EL CAMINO, 70 MONTE CARLO, 78-88 MALIBU, MONTE CARLO, EL CAMINO, 71-80 VEGA, MONZA, 64-70 PONTIAC TEMPEST, GTO, 64-70 OLDSMOBILE CUTLASS, F85, 442, 78-88 OLDSMOBILE CUTLASS. 75-80 PONTIAC ASTRE, SUNBIRD, 69-70 GRAND PRIX, 64-70 PONTIAC LEMANS, TEMPEST, GTO, 78-81 PONTIAC LEMANS, GRAND AM.

Officially Licensed GM Restoration Parts.

GM PART #: 5678367 SLEEVE 3886435 CLAMP (TRW ES2032S)

SS-2032 Tie Rod Sleeve Assembly

Over 40 Years of Manufacturing Excellence



OE QUALITY REPRODUCTION BODY BUSHINGS

Restoration Parts

MANUFACTURED BY QS-9000 AND ISO/TS-16944 CERTIFIED
MANUFACTURERS TO ORIGINAL FACTORY APPEARANCE
WITH OE OR BETTER QUALITY MATERIALS. MANY ARE PACKAGED AS "Officially Licensed
GM Restoration Parts" WHILE STILL ACTIVE GM PART NUMBER PRODUCTS ARE
PACKAGED WITH COLOR LOGO PACKAGING.

OE QUALITY SUBFRAME & RADIATOR SUPPORT BUSHING SET A

WHAT MAKES THESE BUSHINGS A CUT ABOVE ALL THE OTHER REPRODUCTIONS? HOW ABOUT A LIFETIME WARRANTY TO THE ORIGINAL PURCHASER - BETTER THAN OE QUALITY MATERIALS - OE APPEARANCE - BUSHINGS BONDED TO SLEEVE CORES AS ORIGINAL FIRST TIME OFFERED AT ANY QUALITY LEVEL WITH 2" DIAMETER RADIATOR SUPPORT MOUNTING BUSHINGS AS ORIGINAL. MANUFACTURED BY A QS-9000 AND ISO/TS16-944 CERTIFIED OE SUPPLIER. NONE FINER AVAILABLE! COMPLETE SET OF SIX BUSHINGS AND SIX CUSHIONS. LIFETIME WARRANTY. 67-72 CAMARO, 68-72 NOVA. 67-72 FIREBIRD.



Officially Licensed GM Restoration Parts.

GM PART #: MOUNTS: RAD 3893159 SUBFRAME FRONT 3928380 REAR 3901361

CUSHIONS: RAD 3893156, SUBFRAME 3914802

SS-4 OE Quality Subframe & Radiator Support Bushing Set (12 pcs)

SS-4A OE Quality Subframe Bushing Set Only (8 pcs)

SS-4B..... OE Quality Radiator Bushing Set Only (4 pcs)

67-72 SUBFRAME & BODY MOUNT SET, REPLACEMENT ▲

COMPLETE SET OF EPDM MATERIAL MOUNTING BISCUITS AND SHOULDERED MOLDED BUSHINGS WITH PLATED STEEL SLEEVES. INSTALLATION DIAGRAM INCLUDED. 67-72 CAMARO, 68-72 NOVA, 67-72 FIREBIRD

GM PART #: MOUNTS: RAD 3893159 SUBFRAME FRONT 3928380 REAR 3901361 CUSHIONS: RAD 3893156, SUBFRAME 3914802

W-942 67-72 Replacement Subframe & Body Mount Set, (12 pcs)

67-72 CAMARO / NOVA REPLACEMENT RADIATOR SUPPORT MOUNT KITA

REPRODUCTION REPLACEMENT SIZE (2-1/2") BUSHING SET WITH FUNCTIONAL STYLE BOLTS, WASHERS AND HARDWARE NEEDED TO MOUNT RADIATOR CORE SUPPORT TO FRAME. PACKAGED WITH A COLOR LOGO HEADER CARD. 67-72 CAMARO, 68-72 NOVA.

GM PART #: MOUNTS: 3893159, CUSHIONS: 3893156

W-015 67-72 Camaro/Nova Radiator Support Mount Kit. (14 pcs)





OE QUALITY REPRODUCTION BUSHINGS & BUMPERS



MANUFACTURED BY QS-9000 AND ISO/TS-16944 CERTIFIED MANUFACTURERS TO ORIGINAL FACTORY APPEARANCE WITH OF OR BETTER QUALITY MATERIALS. MANY ARE PACKAGED AS Officially Licensed **GM Restoration Parts, WHILE STILL** ACTIVE GM PART NUMBER PRODUCTS ARE PACKAGED WITH COLOR LOGO PACKAGING.







SS-234 Restoration Parts



SS-237 Restoration Parts



SS-258

Restoration Parts

REPRODUCTION CONTROL ARM BUSHINGS 🗥

67-69 CAMARO, 55-70 CHEVY FULL-SIZE (EXC. POLICE, 427), 64-72 CHEVELLE, 68-74 NOVA, 70-72 MONTE CARLO, 63-81 CORVETTE, 65-72 OLDS CUTLASS, 73-74 OMEGA, 67-69 FIREBIRD, 69-72 GRAND PRIX, 64-72 TEMPEST/GTO, 71-74 VENTURA, 67-72 SKYLARK, 73-74 APOLLO.

GM PART #': 3711826, 401267 (TRW 12162)

Officially Licensed GM Restoration Parts.

SS-234 OE Quality Upper Control Arm Bushing (1-1/2" OD X 1-1/2" OL), Pair SS-8 OE Quality Upper A-arm Bushing Set (4 pcs)

67-69 CAMARO, 66-72 CHEVELLE, 68-74 NOVA, 67-69 FIREBIRD, 66-68 CUTLASS.

GM PART #: 392826 (TRW 12237)

Officially Licensed GM Restoration Parts.

SS-237...... OE Quality Lower Large A-Arm Bushing (2-3/64" OD X 2-13/32" OL)

67-69 CAMARO, 66-72 CHEVELLE, 68-74 NOVA, 67-69 FIREBIRD, 66-68 CUTLASS.

GM PART #: 391016 (TRW 12258)

Officially Licensed GM Restoration Parts.

SS-258 OE Quality Lower Small A-Arm Bushing (1-37/64" OD X 2-13/32" OL)

SS-9 OE Quality Lower A-Arm front & Rear Bushing Set (4 pcs)

REPRODUCTION SWAY BAR BUSHING SET 11/16"

ACCURATE REPRODUCTION, CORRECT SIZE MOUNTING BUSHINGS FOR STANDARD 11/16" FRONT SWAY BARS. 67-69 CAMARO. 63-69 NOVA, 60-67 CORVETTE, 67-69 FIREBIRD.

Officially Licensed GM Restoration Parts.

GM PART #: 3742254

SS-22 OE Quality Sway Bar Bushing Set



Over 40 Years of Manufacturing Excellence Over 40 Years of Manufacturing Excellence Over 40 Years of Manufacturing Excellence



REPRODUCTION OF QUALITY CONTROL ARM BUMPERSA

PACKAGED WITH A COLOR LOGO HEADER CARD.

67-69 CAMARO & FIREBIRD, 71 VEGA, 64-67 CHEVELLE (EXC SS, 396), 63-75 CORVETTE, 68-72 CHEVELLE, 61-70 OLDSMOBILE ALL (EXC TORONADO), 65-70 CHEVY FULL-SIZE, 68-74 NOVA.

Officially Licensed GM Restoration Parts.

GM PART #: 384220

SS-69...... OE Quality 67-75 Upper Control Arm Bumper

67 CAMARO & FIREBIRD, 62-67 CHEVY II.

Officially Licensed GM Restoration Parts.

GM PART #: 3939198

SS-18 OE Quality 62-67 Lower Control Arm Bumper

68-69 CAMARO & FIREBIRD, 68-72 NOVA, 64-72 CHEVELLE, 61-72 CUTLASS.

Officially Licensed GM Restoration Parts.

GM PART #: 3928362, 402410

SS-70 OE Quality 68-72 Lower Control Arm Bumper

REPRODUCTION OF QUALITY REAR SPRING SHACKLE SET & OF QUALITY BUSHINGSA

COMPETITORS BUSHINGS USE A LOW GRADE RUBBER, WHERE OUR OEM BUSHINGS USE A BLEND OF RUBBER COMPOUNDS FOUND IN TODAY'S HIGHER END WORLD CARS. THE RESULT - SUPERIOR HANDLING, OUTSTANDING RIDE QUALITY, LONG LIFE AND A PARTS THAT LOOKS EXACTLY LIKE FACTORY ORIGINAL. OE QUALITY SHACKLE SETS ARE MADE WITH PRECISION TOOLING, JUST LIKE ORIGINALS AND EXCEED GM MATERIAL SPECS. PLATES ARE PRECISION STAMPED FROM HIGH GRADE MEDIUM CARBON STEEL AND ZINC PLATED. SPECIAL SHACKLE BOLTS ARE ACCURATELY SHOULDERED, ALSO OF HIGH GRADE MEDIUM CARBON STEEL, THEN "THRU HARDENED" TO THE SAME ROCKWELL HARDNESS AS ORIGINAL. COMPETITORS USE A LOWER GRADE

STEEL, WITH POOR STAMPING TOOLING, AND THE BOLTS AS TESTED HAD "ZERO" HARDNESS! CORRECT MARSDEN STYLE NUTS INCLUDED.

SUITABLE FOR STREET AND SPORT APPLICATIONS.

67-69 CAMARO, 62-68 CHEVY II, 69 NOVA, 67-69 FIREBIRD.

Officially Licensed GM Restoration Parts.

GM PART #: 3849248

W-270 62-69 OE Quality Leaf Spring Shackle Set, Each

SET OF EIGHT OE QUALITY SHACKLE BUSHINGS. DOES BOTH SIDES.
PACKAGED IN A COLOR LOGO BOX. 67-69 CAMARO, 62-69 NOVA, 62-71 FULLSIZE CHEVY (STATION WAGON ONLY), 67-69 FIREBIRD.

Officially Licensed GM Restoration Parts.

GM PART #: 3790876, 3908370

SS-5 OE Quality 62-71 Rear Shackle Bushing Set (8 pcs)

67-81 CAMARO, 68-74 NOVA, 67-69 FIREBIRD.

Officially Licensed GM Restoration Parts.

GM PART #: 3892753, 483275

SS-6 OE Quality 67-81 Rear Leaf Spring Front Eye Bushing









ALL NEW TOOLINGS! BEST ON THE MARKET!



67-81 F-BODY TRUNK GUTTER SETS▲

ACCURATE REPRODUCTIONS OF ORIGINAL GUTTER EDGE MOLDING TO FINISH OUT BOTH QUARTERS AND REAR WINDOW TO TRUNK PANEL (67-69) ALLOWING THE INSTALLATION OF TRUNK WEATERSTRIP. NEEDED ON ORIGINAL AND ALL REPRODUCTION FULL AND 80% QUARTERS OR FOR REPAIR OF RUSTED ORIGINALS. UPPER MOLDING IS ZINC PLATED FOR CORROSION RESISTANCE, SIDE MOLDINGS ARE PAINTED BLACK. ALL NEW TOOLING, WHY PAY THE INSTALLER TO FIX OTHERS INFERIOR REPRODUCTION GUTTERS? THE UNIFORM EDGE ON THESE PANELS GIVES THE TRUNK A CORRECT FACTORY LOOK. PACKAGED IN A COLOR LOGO PLASTIC SLEEVE 67-69 CAMARO AND 67-69 FIREBIRD GM PART #: RH - 7638608, LH - 7638609

W-964 67-69 F-Body Trunk Gutter Set, 3 Pieces

70-81 CAMARO AND 70-81 FIREBIRD

GM PART #: RH - 8797256, LH - 8797257, RH - 20109028, LH - 20129029

W-965 70-81 F-Body Trunk Gutter Set, 2 Pieces



66-72 CHEVELLE TRUNK GUTTER SETS, 2 PIECESA

ACCURATE REPRODUCTIONS OF ORIGINAL GUTTER EDGE MOLDING TO FINISH OUT BOTH QUARTERS ALLOWING THE INSTALLATION OF TRUNK WEATERSTRIP. NEEDED ON ORIGINAL AND ALL REPRODUCTION FULL AND 80% QUARTERS OR FOR REPAIR OF RUSTED ORIGINALS. NEW PROPRIETARY TOOLING. WHY PAY THE INSTALLER TO FIX INFERIOR REPRODUCTION GUTTERS? PACKAGED IN BUBBLE WRAP

66-67 CHEVELLE EXC EL CAMINO & STATION WAGON

GM PART #: RH - 7667036, LH - 7667037

W-964A 66-67 Chevelle Trunk Gutter Set 2, Pieces

70-72 CHEVELLE EXC EL CAMINO & STATION WAGON, 70-72 MONTE CARLO, 70-72 BUICK A BODY. WITH SLIGHT MODIFICATION 70-72 SET WILL WORK ON 68-69 CHEVELLES.

GM PART #: RH - 7722162, LH - 7722163

W-965A 70-72 Chevelle Trunk Gutter Set 2, Pieces

Over 40 Years of Manufacturing Excellence Over 40 Years of Manufacturing Excellence Over 40 Years of Manufacturing Excellence



67-69 F-BODY TRUNK WEATHERSTRIP

EXACT PROFILE, DENSE FOAM STYLE REPLACEMENT. SOFT AND PLIABLE AS ORIGINAL. PACKAGED IN A COLOR LOGO BAG 67-69 CAMARO & FIREBIRD.

W-943 67-69 F-Body Trunk Weatherstrip, 151"



EXACT PROFILE, DENSE FOAM STYLE REPLACEMENT. SOFT AND PLIABLE AS ORIGINAL. PACKAGED IN A COLOR LOGO BAG 58-76 FULL SIZE.

W-944 58-76 Full Size Trunk Weatherstrip, 192"



PLATED SPRING STEEL CLIP ATTACHES TO TAIL PAN TRUNK GUTTER. WILL WORK ON MANY GM TRUNK GUTTERS KEEPING WIRING OUT OF HARMS WAY. ACCURATE REPRODUCTION.

PACKAGED WITH A COLOR LOGO HEADER CARD. 70-73 CAMARO, MANY GM CARS AFTER 70

GM PART #: 9870770

W-018 70-73 Trunk Wire Gutter Clip, Pair

59-72 TRUNK LATCH ASSEMBLY A

NOT A MASS MARKET GENERIC ITEM. ACCURATE REPRODUCTION STAMPED FROM OUR OWN TOOLING. SILVER CADMIUM PLATED. PACKAGED WITH A COLOR LOGO HEADER CARD. 67-69 CAMARO, 62-72 NOVA, 64-72 CHEVELLE (EXC. SW & EL CAMINO), 59-70 FULLSIZE CHEVY (EXC SW), 61-62 CORVETTE, 59-72 PONTIAC, 59-72 BUICK, 59-72 OLDSMOBILE, 59-70 CADILLAC (EXC. POWER). GM PART #: 4753019

W-029 59-72 Trunk Latch Assembly

TRUNK LATCH MOUNTING BOLT SET **A**

CORRECT MOUNTING BOLTS FOR TRUNK LATCH ASSEMBLY, WITH CORRECT INTEGRAL SERRATED WASHERS. 67-69 CAMARO, 64-72 CHEVELLE, 59-70 FULLSIZE CHEVY, 61-62 CORVETTE, 59-72 PONTIAC, 59-72 BUICK, 59-72 OLDSMOBILE, 59-70 CADILAC, 67-69 FIREBIRD.

GM PART #: FISHER BODY SUPPLIED

H-143 Trunk Latch Mounting Bolt Set, (3)

67-69 F-BODY COUPE PACKAGE TRAY CORNERS▲

ACCURATE DIE FORMED STEEL REPRODUCTIONS OF ORIGINAL CORNER TRIM SECTIONS FOR COUPE. PAINT TO MATCH. PACKAGED WITH A COLOR LOGO HEADER CARD. 67-69 CAMARO, 67-69 FIREBIRD

GM PART #: PART OF FISHER BODY

W-275 67-69 F-Body Coupe Package Tray Corners, Pair















Over 40 Years of Manufacturing Excellence





67-74 FLOOR SHIFTER REINFORCEMENT RING

HEAVY STAMPED STEEL RING REINFORCES FLOOR FOR MOUNTING AUTOMATIC SHIFTER OR 3&4 SPEED SHIFT BOOT RETAINER(THESE RINGS ARE NOT INSTALLED ON ANY MANUFACTURERS REPRODUCTION FLOOR PAN). RING WELDS TO BOTTOM SIDE OF FLOOR.

PACKAGED WITH A COLOR LOGO HEADER CARD.
67 CAMARO WITH FLOOR SHIFT, 67-68 CAMARO 4 SPEED, 68-74 NOVA
WITH FLOOR SHIFT, 67-69 FIREBIRD WITH FLOOR SHIFT.
GM PART #: N/A

W-48267-74 Floor Shifter Reinforcement Ring



68-74 NOVA CONSOLE FLOOR SHIFT HUMP A

NEW PROPRIETARY TOOLING. ACCURATE REPRODUCTION OF ORIGINAL. FOR FLOOR SHIFT CONVERSIONS. INCLUDES REINFORCEMENT RING(W-482) INSTALLED AS ORIGINAL. PACKAGED WITH A COLOR LOGO HEADER CARD. 68-74 NOVA, 71-74 VENTURA, 74 GTO.

GM PART #: N/A

W-481B..... 68-74 Nova Console Floor Shift Hump



67-69 F-BODY SHIFT TUNNEL REPAIR PANEL

DIE STAMPED REPAIR PANEL FOR COMMONLY DAMAGED FLOOR TUNNEL HUMP AT THE SHIFTER LOCATION. ORIGINAL GAUGE. ACCURATE STAMPING. EDP COATED.

OVERALL SIZE: 19 1/2" LENGTH 6" HEIGHT. PACKAGED BUBBLE WRAPPED IN A LOGO BOX.

67-69 CAMARO & FIREBIRD.

GM PART #: PART OF FISHER BODY ASSEMBLY

W-832 67-69 F-Body Shift Tunnel Repair Panel

67-72 ROOF DRIP CORNER CONNECTOR PAINTED, WITHOUT CHROME

ACCURATE REPRODUCTION IN STAMPED STEEL WITH BLACK PAINT FINISH. CONNECTS WINDSHIELD DRIP PILLAR TO ROOF DRIP, FOR CARS WITHOUT ROOF DRIP CHROME. TO BE PAINTED BODY COLOR.

PACKAGED IN PAIRS WITH A COLOR LOGO HEADER CARD. 67-69 CAMARO, 68-72 NOVA, 68-72 CHEVELLE, 68-72 EL CAMINO, 67-69 FIREBIRD, 68-72 TEMPEST/ GTO, 68-72 CUTLASS NEW! IN STOCK!



GM PART #: 7664482

W-422 67-72 Roof Drip Corner Connector, Without Chrome, Pair

Over 40 Years of Manufacturing Excellence



A "MUST" FOR QUARTER PANEL REPLACEMENT!





67-69 "F" BODY QUARTER WINDOW REAR CORNER FILLER PANEL

ACCURATE REPRODUCTIONS OF ORIGINAL QUARTER PANEL REINFORCEMENT. COMMONLY DESTROYED DURING 1/4 PANEL REMOVAL OR MISSING FROM PREVIOUS REPAIR. BRACE SUPPORTS THE EDGE OF THE QUARTER PANEL WHERE THE WINDOW FELT ATTACHES. IT IS VERY COMMON FOR THE QUARTER PANEL TO DEVOLOP A STRESS CRACK NEAR THE END OF THE DRIP RAIL WHEN THIS REINFORCEMENT IS MISSING. REINFORCEMENT MUST BE WELDED TO MAIN BODY PILLAR AND QUARTER PANEL. PACKAGED WITH A COLOR LOGO HEADER CARD. 67-69 CAMARO, 67-69 FIREBIRD GM PART #: RH - 7614908, LH - 7614909

W-654 67-69 F Body 1/4 Window Corner Reinforcements Coupe, Pair W-654L 67-69 F Body 1/4 Window Corner Reinforcement Coupe, LH



67-69 "F" BODY 1/4 TRUNK OPENING CORNER STIFFENER PLATE, COUPE 🗘

ACCURATE REPRODUCTIONS OF ORIGINAL QUARTER PANEL STIFFENER. COMMONLY DESTROYED DURING 1/4 PANEL REMOVAL OR MISSING FROM PREVIOUS REPAIR. STIFFENER IS WELDED TO QUARTER PANEL ON THE UNDERSIDE OF TRUNK LID OPENING. PACKAGED WITH A COLOR LOGO HEADER CARD. 67-69 CAMARO, 67-69 FIREBIRD

GM PART #: 67-68 RH - 7699078, 67-68 LH - 7699079, 69 RH - 7779486, 69 LH - 7779487

W-975L 67-68 F Body 1/4 Panel Trunk Opening Corner Stiffener Coupe, LH W-975R..... 67-68 F Body 1/4 Panel Trunk Opening Corner Stiffener Coupe, RH W-976L 69 F Body 1/4 Panel Trunk Opening Corner Stiffener Coupe, LH W-976R..... 69 F Body 1/4 Panel Trunk Opening Corner Stiffener Coupe, RH



Over 40 Years of Manufacturing Excellence





67-69 F-BODY INNER REAR QUARTER PATCH PANELSA

ACCURATELY STAMPED REPAIR PANEL FOR THE LOWER HALF OF THE INNER BODY PANEL THAT MOUNTS THE REAR WINDOW REGULATOR. EASILY AND PROFESSIONALLY REPAIRS COMMONLY RUSTED AREA AT FLOOR AND ROCKER PANEL AREA. BLACK EDP. 9-1/2" TALL. INCLUDES REAR ARM REST MOUNTING TABS FOR 67 DELUXE INTERIOR AND 67-69 FOLD DOWN REAR SEATS. 67-69 CAMARO, 67-69 FIREBIRD.

GM PART #: N/A

W-956..... 67-69 F-Body RH Rear Quarter Inner Lower Half **GM PART #: N/A**

W-957 67-69 F-Body LH Rear Quarter Inner Lower Half

69 F-BODY FRONT LOWER DOOR JAMB PATCH PANELS A

ACCURATELY STAMPED REPAIR PANEL FOR THE FRONT LOWER DOOR JAMB AREA AT THE LOWER DOOR HINGE. REPAIRS COMMONLY RUSTED AREA AT THE FRONT OF THE ROCKER PANEL AND BEHIND THE FENDER. INCLUDES FUNCTIONAL WELDED BLIND NUT. (JUST MODIFY HINGE BOLT HOLES FOR 67-68 USE). BLACK EDP COATED.

GM PART #: N/A

W-958 69 F-Body Front Lower Door Jamb Patch, RH **GM PART #: N/A**

W-959..... 69 F-Body Front Lower Door Jamb Patch, LH

W-959 **LH SIDE**

W-958

RH SIDE



67-69 F-BODY REAR SHOCK MOUNTING PLATES A

HEAVY STEEL PLATE DIE STAMPED (NOT LASER CUT). TWO PRE-THREADED HOLES ACCEPT SHOCK MOUNTING TO BODY AS ORIGINAL. BLACK EDP COATED. PACKAGED EACH WITH A COLOR LOGO HEADER CARD. 67-69 CAMARO, 67-69 FIREBIRD.

GM PART #: N/A PART OF FISHER BODY

W-953 67-69 Upper Rear Shock Mount Brace

FAITHFUL REPRODUCTION. STAMPED STEEL PLATE ASSEMBLY MOUNTS UPPER SHOCK ROD TO BODY. BLACK EPD COATED. PACKAGED EACH WITH A COLOR LOGO HEADER CARD. 67-69 CAMARO, 67-69 FIREBIRD.

GM PART #: 3892761

W-949 67-69 Upper Rear Shock Mount Plate

Over 40 Years of Manufacturing Excellence






F-BODY TRUNK DECK LID SPRINGS AND SLEEVES (WITH SPOILER)

67-69 CAMARO & FIREBIRD (WITH REAR SPOILER). CORRECT TENSION RODS USED ON ALL F-BODY WITH REAR SPOILER INSTALLED. RH SPRING HAS A HEAVIER SPRING RATE THAN WITHOUT SPOILER CARS. ALL LH SPRINGS ARE THE SAME. ROD HOLDS TRUNK LID OPEN AS ORIGINALLY EQUIPPED. ACCURATE REPRODUCTION INCLUDES HEAVY MOLDED RUBBER SLEEVES. (SPOILER SOLD SEPARATELY)

GM PART #: 7733799 - 7661532 RH - LH

W-693P..... Trunk Lid Springs & Sleeves (with rear spoiler RH), Pair W-693..... Trunk Lid Spring & Sleeve (with rear spoiler), RH Only



66-67 GM A-BODY / 66-72 CHEVELLE ROOF DRIP PANELS, PAIR

NEW PROPRIETARY TOOLING. ACCURATE STAMPED STEEL REPRODUCTION OF ORIGINAL ROOF SIDE PANELS. THIS IS THE METAL THE TRIM MOLDINGS ATTACH TO. REPLACE THOSE COMMONLY RUSTED AND DENTED GUTTERS FOR THAT SHOW CAR LOOK. ENSURES PROPER FIT FOR NEW STAINLESS MOLDINGS. PACKAGED IN A COLOR LOGO PLASTIC SLEEVE.

66-67 CHEVELLE 2 DOOR COUPE, 66-67 TEMPEST/GTO 2 DOOR COUPE, 66-67 OLDSMOBILE F-85 2 DOOR COUPE

GM PART #: RH- 4543285, LH - 4543286

R-330...... 66-67 A-Body Roof Drip, Pair

68-69 CHEVELLE 2 DOOR COUPE

GM PART #: RH- 7722330, LH - 7722331 R-333...... 68-69 Chevelle Roof Drip, Pair

70-72 CHEVELLE 2 DOOR COUPE

GM PART #: RH-8778770, LH-8778771

R-336...... 70-72 Chevelle Roof Drip, Pair

GM PART #: 7664482

W-422 68-72 A-Body Roof Drip Corner Connector, Without Chrome, Pair





Over 40 Years of Manufacturing Excellence

arters Inc.

W-160

FIREWALL WIRING GUTTER A

ACCURATE REPRODUCTION WITH

CORRECT EXTERIOR FINISH AND ELONGATED MOUNTING HOLES. INCLUDES CORRECT SIZE, PLATED MOUNTING SCREWS.

PACKAGED WITH A COLOR LOGO HEADER CARD. 67-69 CAMARO, 65-70 ALL.

GM PART #: 3884327

W-160 65-70 Firewall Gutter, Black, With Screws

PACKAGED WITH A COLOR LOGO HEADER CARD. 70-72 CAMARO ALL.

GM PART #: 6262621

R-190 70-72 Camaro Firewall Gutter, Black, With Screws



69 Z-28 LH REAR PLUG WIRE TOWER ▲

ACCURATE REPRODUCTION FINISHED IN CHEVY ORANGE. PACKAGED WITH A COLOR LOGO HEADER CARD. 69 CAMARO.

GM PART #: PART OF ENGINE ASSEMBLY

W-791 69 Chevy LH Rear Plug Wire Tower

67-69 F-BODY LOWER FRONT A-ARM BOLT SET 🗥

CORRECT GRADE 8 BOLTS WITH CORRECT HEAD MARKINGS. PACKAGED WITH A COLOR LOGO HEADER CARD. 67-69 CAMARO, 68-74 NOVA, 67-69 FIREBIRD, 71-74 VENTURA, 72-74 OMEGA.

GM PART #: 3892744

W-547..... 67-74 A-Arm Bolt Set, Packaged (4 pcs)

64-72 TH-400 SHIFT CABLE MOUNTING BRACKET 🗥

CORRECT SILVER CADMIUM PLATED SHIFT CABLE TRANSMISSION MOUNTING BRACKET FOR TH-400 AUTOMATIC FLOOR SHIFT CARS.

PACKAGED WITH A COLOR LOGO HEADER CARD. 68-69 CAMARO, 68-72 CHEVELLE, 68-69 FULL SIZE CHEVY.

GM PART #: 3945494

W-971..... 64-72 TH-400 Shift Cable Mount Bracket

12 BOLT DIFFERENTIAL COVER

HEAVY STAMPING REPRODUCTION OF ORIGINAL GM 12 BOLT COVER (WITHOUT THE EDGE NOTCH FOUND ON ALL GM SERVICE REPLACEMENTS), JUST AS ORIGINALLY EQUIPPED. BARE STEEL PACKAGED IN HEAVY BAG AND OIL TO PREVENT RUST.

Officially Licensed GM Restoration Parts.

67-70 CAMARO, 68-71 NOVA, 65-71 CHEVELLE, 65-70 FULL SIZE CHEVY.

GM PART #: 3852998 3976857

W-577 Cover, Differential, 12 Bolt Chevy



Over 40 Years of Manufacturing Excellence

Classic

WINDSHIELD WASHER SPRAY NOZZLEA

SUPERIOR REPRODUCTION WASHER NOZZLES WITH CORRECTLY POSITIONED MOUNTING TAB AND FINISH. PACKAGED AS A PAIR WITH A COLOR LOGO HEADER CARD. 67-69 CAMARO.

GM PART #: 3886973

W-199 67-69 Washer Spray Nozzle, Pair

RS WASHER BOTTLE BRACKET SUPPORTS

ACCURATE DIE STAMPED REPRODUCTION. BLACK EDP COATED. PACKAGED WITH A COLOR LOGO HEADER CARD.

GM PART #: 3929801

W-363 68 Camaro RS Bottle Bracket Support

GM PART #: 3948933

W-206 69 Camaro RS Bottle Bracket Support

WIPER MOTOR ARMS

CORRECT FOR LISTED APPLICATIONS. STAMPED STEEL ARM WITH HARDENED BALL STUD.

PACKAGED WITH A COLOR LOGO HEADER CARD.

67 CAMARO, 67 FIREBIRD.

GM PART #: 4917117

W-085 67 Wiper Motor Arm With Ball Stud

68-69 CAMARO, 68-74 NOVA, 68-69 FIREBIRD, 71-74 VENTURA, 74 GTO.

GM PART #: 4918326

W-086 68-74 Wiper Motor Arm With Ball Stud

67-68 WIPER SWITCH KNOB

SUPERIOR CHROME DIECAST REPRODUCTION WITH QUALITY STEEL SET SCREW. PACKAGED WITH A COLOR LOGO HEADER CARD. 67-68 CAMARO, 67 CHEVY II, 67 CHEVELLE, 67-68 CORVAIR, 67 FULLSIZE CHEVY. GM PART #: 3906147

W-214 67-68 Wiper Knob, Chrome

69-71 WIPER SWITCH KNOB▲

SUPERIOR QUALITY REPRODUCTION. POSITIONS WIPER KNOB CORRECTLY ON SWITCH SHAFT. PACKAGED WITH A COLOR LOGO HEADER CARD.

69 CAMARO, 69-71 NOVA, 69-71 CHEVELLE.

GM PART # PART OF ASSEMBLY 1993464

W-578 69-71 Wiper Knob

67-68 WIPER SWITCH NUT

HEAVY CHROME PLATED DIE CAST. PACKAGED EACH WITH A COLOR LOGO HEADER CARD. 67-68 CAMARO, 67 CHEVY II, 67 CHEVELLE, 67-68 CORVAIR, 67 FULLSIZE CHEVY

GM PART #: 3904859

W-079 67-68 Dash Wiper Nut









Over 40 Years of Manufacturing Excellence

rters Inc.





W-853



W-215



W-087







CORRECT RC-15 AC RADIATOR CAPA

SUPERIOR QUALITY, MANUFACTURED FROM ORIGINAL OE SPECIFICATION MATERIALS. OTHERS USE CHEAP, INFERIOR MATERIALS ENSURING PREMATURE FAILURE FROM CORRODED METALS. OUR REPRODUCTION ACTUALLY HOLDS RATED PRESSURE, OTHERS RELEASE AS LOW AS 5 PSI! FAITHFUL REPRODUCTION, INCLUDING CORRECT TEXT AND EXACT EAR SHAPE. PLASTIC BAGGED AND PACKAGED IN A COLOR LOGO BOX. 67-69 CAMARO, 65-72 CHEVY ALL (EXC CORVETTE, CORVAIR), 57-72 PONTIACALL (EXC COOLANT RECOVERY), 57-60 OLDSMOBILE WITH AC, 61-67 ALL OLDSMOBILE.

Officially Licensed GM Restoration Parts.

GM PART #: 3886273 1ST DESIGN - 6410456 2ND DESIGN

W-853 57-72 RC-15 AC Radiator Cap

BATTERY JUNCTION BLOCK WITH NUT

TECHNICALLY CORRECT REPRODUCTION WITH CORRECT STYLE NUT INCLUDED. PACKAGED WITH A COLOR LOGO HEADER CARD. 67-69 CAMARO, 65-69 CHEVELLE, 67 CHEVY II, 65 CHEVY FULL SIZE, 67-69 FIREBIRD. GM PART #: BLOCK 3905263, NUT 3759924

W-215 65-69 Battery Junction Block, With Nut

61-72 FRONT WHEEL BEARING DUST CAPS 🗥

FAITHFUL STAMPED STEEL REPRODUCTION OF ORIGINAL WHEEL BEARING BUTTON STYLE DUST CAP. CADMIUM PLATED. PACKAGED AS A PAIR WITH A COLOR LOGO HEADER CARD OR BULK. 67-69 CAMARO, 64-68 CHEVY II, 69-72 NOVA, 64-72 CHEVELLE, 61-68 FULLSIZE CHEVY, 65-69 CORVAIR, 63-68 CORVETTE, 62-69 CHEVY TRUCK 1/2 TON, 67-69 FIREBIRD, 62-69 ALL PONTIAC, 70-72 TEMPEST/GTO, 70-72 GRAND PRIX, 65-72 SKYLARK, 64-72 CUTLASS.

GM PART #: 3775190, 539153

W-087 Front Wheel Bearing Cap, Correct, Pair W-087A Front Wheel Bearing Cap, Each, Bulk

68-69 F-BODY FAN SHROUD BRACKET, OE▲

CORRECT EPOXY PAINTED BRACKET INCLUDES MOUNTING HARDWARE NUTS AND TWO PLATED REPLACEMENT STYLE (REPLACES GM 3899880) LOWER SHROUD CLIPS. PACKAGED WITH A COLOR LOGO HEADER CARD. 68-69 CAMARO, 67-69 FIREBIRD. GM PART #: (67) 3893831 (68-69) 3938612

W-112 68-69 Except 69 BB Camaro, With/J-Nuts, Clips

CORRECT 67 FAN SHROUD BRACKET PAGE 17

69 BIG BLOCK FAN SHROUD MOUNT BRACKET A

PACKAGED WITH A COLOR LOGO HEADER CARD. 69 CAMARO.

GM PART #: 3947622

W-142 69 BB Fan Shroud Mount Bracket, W/ Hardware

Over 40 Years of Manufacturing Excellence

nc.



LH REAR FRAME RAIL EXHAUST HANGER MOUNT PLATE

STAMPED STEEL PLATE WITH THREADED INSERTS REPRODUCES ORIGINAL FISHER BODY PLATE EXACTLY. USED WITH DUAL EXHAUST OPTION TO MOUNT THE LH TAILPIPE HANGER TO THE REAR FRAME RAIL. PACKAGED WITH A COLOR LOGO HEADER CARD. 69 CAMARO. 69 FIREBIRD.

GM PART #: PART OF FISHER BODY ASSEMBLY

W-673 69 F-Body LH Exhaust Hanger Mount Plate



STEERING COUPLER SHAFT BOLT & REPAIR KIT ...

MANUAL OR POWER STEERING PACKAGED WITH A COLOR LOGO HEADER CARD. 67-81 CAMARO, 68-74 NOVA, 68-72 CHEVELLE, 67-81 FIREBIRD, 68-72 TEMPEST/GTO, 71-74 VENTURA, 72-74 OMEGA.

GM PART #: TO REPAIR: 7828871 5692007 7806390-91 7808090 7813349-51

W-550 Universal Coupler Repair Set



POSITIVE BATTERY CABLE OIL PAN CLIPA

CORRECT REPRODUCTION POSITIVE CABLE OIL PAN CLIP (REQUIRES TWO). RUBBER COATED SPRING STEEL WITH CORRECT BOLT HOLE SIZE AND OIL PAN CLEARANCE BENDS AS ORIGINAL. PACKAGED WITH A COLOR LOGO HEADER CARD. 67-69 CAMARO, 65-68 CHEVY II, 68-74 NOVA, 65-72 CHEVELLE 65-72 FULL SIZE CHEVY, AND MANY OTHERS.



GM PART #: PART OF ENGINE ASSEMBLY

W-567 Battery Cable Oil Pan Clip, Each

SB VALVE COVER TWO SLOT PLUG WIRE RETAINER SETA

FIRST TIME AVAILABLE! HIGH QUALITY AUTHENTIC TWO SLOT PLUG WIRE RETAINER AS ORIGINAL. (LATER REPLACEMENTS ARE 3 SLOT). SET INCLUDES FOUR RETAINERS, WITH STAMPED "AR" TEXT, SILVER CAD PLATING WITH BLACK COATED ENDS AS ORIGINAL. PACKAGED WITH A COLOR LOGO HEADER CARD. 67 CAMARO, 64-67 CHEVELLE, AND OTHER EARLY SB CHEVY APPLICATIONS PRIOR TO 1969 GM PART #: 3900494



W-972 SB Valve Cover Plug Wire Retainer Set (4)

55-67 SMALL BLOCK CRANKCASE VENT TUBE ASSEMBLY A

EXACT REPRODUCTION. OEM THICKNESS STAMPED STEEL.
EXACT FIT, SUPERIOR WORKMANSHIP. CRANKCASE VENT ASSEMBLY
INCLUDES: VENT CAP WITH WASHER & SEAL, GASKET AND BOLT.
PACKAGED WITH A COLOR LOGO HEADER CARD.

GM PART #: PART OF ENGINE ASSEMBLY

R-140 55-67 SB Crankcase Vent Tube with Gasket and Bolt

HARD TO FIND CORRECT OIL RESISTANT FIBER CRANKCASE VENT ASSEMBLY GASKET. USED ON ALL SMALL BLOCK ENGINES 55-67. PACKAGED IN COLOR LOGO POLY BAG.

R-141..... 55-67 SB Crankcase Vent Tube Gasket Only





Over 40 Years of Manufacturing Excellence





67-69 REAR QUARTER WINDOW VERTICAL SEALS, OE STYLE▲

MOLDED RH AND LH WITH STEEL INSERT SPINES AS ORIGINAL. TECHNICALLY CORRECT. SUPERIOR QUALITY. PACKAGED WITH A COLOR LOGO HEADER CARD. 67-69 CAMARO, 67-69 FIREBIRD.

Officially Licensed GM Restoration Parts.

GM PART #: RH - 7707462, LH - 7707463

W-381 67-69 OE Style Vertical Seals With Steel Inserts, Pr.

67-69 REAR OUARTER WINDOW U-JAMB SEALS

MOLDED RH AND LH WITH STEEL INSERTS AS ORIGINAL. TECHNICALLY CORRECT OF PROFILE AND CONSTRUCTION. SUPERIOR QUALITY.

PACKAGED WITH A COLOR LOGO HEADER CARD. 67-69 CAMARO, 67-69 FIREBIRD.

Officially Licensed GM Restoration Parts.

GM PART #: RH - 7731446, LH - 7731447

W-129 67-69 OE Style U-Jamb, Pair, With Steel Inserts



REPRODUCTION REAR ROCKER DRAIN COVERA

FAITHFUL REPRODUCTION REAR INSIDE ROCKER PANEL DRAIN FLAP. ONE PAIR PER CAR.

PACKAGED WITH A COLOR LOGO

HEADER CARD. 67-73 CAMARO, 65-69 NOVA, 67-73 FIREBIRD.

GM PART #: 4615576

W-538 65-72 Cover Flap, Rear Rocker, Pair



66-75 EXACT REPRODUCTION LICENSE PLATE BUMPERS▲

67-68 CAMARO, 66-75 CHEVELLE, 66-73 NOVA, 67-74 PASS. PACKAGED FOR 67-68 CAMARO FRONT AND REAR.

GM PART #: 3938600

W-536..... 66-75 Plate Bumpers, Set Of Three



SUBFRAME BODY MOUNT CUSHION **A**

MOLDED EPDM RUBBER. 67-81 CAMARO, 68-72 NOVA, 67-81 FIREBIRD, 71-72 VENTURA.

GM PART #: 3914802

W-196 67-81 Cushion, Subframe Mount, Each, Bulk

W-196A..... 67-81 Cushion Set (4)

Over 40 Years of Manufacturing Excellence Uarters Inc.



67-69 F-BODY BUMPER (STOPPER) SETA

DOORS, HOOD, TRUNK, CONSOLE DOOR, ASH TRAY LID, AND GLOVE BOX. 16 PIECES PACKAGED WITH A COLOR LOGO HEADER CARD. 67-69 CAMARO, 67-69 FIREBIRD.

W-400..... 67-69 Body Stopper Set, 16 Pieces



67-69 F-BODY DOOR BUMPERS, CORRECT WITH TEXT, PAIR▲

ACCURATE REPRODUCTION. INJECTION MOLDED DOOR BUMPER, CORRECT HOLE DIAMETER, SIZE AND TEXT " **7192 DH** " .600" X 1.070", .800 TALL. VERY HARD TO FIND GOOD ORIGINALS, ADD THAT LAST LITTLE DETAIL TO MAKE THE CAR CONCOURSE CORRECT.

PACKAGED WITH A COLOR LOGO HEADER CARD.

GM PART #: 7637192

R-530...... 67-69 F-Body Door Bumpers, Correct with Text, Pair R-530-1..... 67-69 F-Body Door Bumper, Correct with Text, Bulk



G & B BODY HOOD SIDE BUMPERS, PAIR▲

ACCURATE REPRODUCTION. INJECTION MOLDED HOOD BUMPER, A MORE ECONOMICAL ALTERNATIVE TO OVER PRICED GM HOOD BUMPERS. 78-83 MALIBU, 78-87 EL CAMINO, 78-88 MONTE CARLO, 78-87 CAPRICE, 78-82 GMC CABALLERO, 78-88 CUTLASS, 78-88 REGAL/GRAND NATIONAL

GM PART #: 367493

W-223 78-88 GM G & B Body Hood Side Bumpers, Pair



HOOD ROUND STOP BUMPERS, PAIR

ACCURATE REPRODUCTION. INJECTION MOLDED HOOD ROUND BUMPER, CORRECT. 67-73 CAMARO, 63-73 NOVA, 64-73 CHEVELLE, 70-77 MONTE CARLO, 58,63-73 FULLSIZE CHEVY, 74-76 CORVETTE, 60-61 CHEVY TRUCK.

GM PART #: 3792828

W-532 67-77 Hood Round Stop Bumpers, Pair



CONSOLE DOOR AND ASH TRAY LID BUMPERS, PAIRA

ACCURATE REPRODUCTION. INJECTION MOLDED CONSOLE ROUND BUMPER, CORRECT. 67-72 CAMARO.

GM PART #: 3861640, 3919070

W-534 67-72 Console and Ash Tray Lid Bumpers, Pair



GM GLOVE BOX DOOR STOP BUMPER

ACCURATE REPRODUCTION OF ORIGINAL BUMPER ATTACHES TO END OF GLOVE BOX DOOR ARM. PACKAGED WITH A COLOR LOGO HEADER CARD. 67-69 CAMARO, 62-68 CHEVY II, 69-79 NOVA, 65-68 CORVAIR, 64-65 CHEVELLE, 67-76 FULLSIZE CHEVY, 70-77 VEGA, MONZA, 55-57 CHEVY, 61-63 CUTLASS, 70-77 ASTRE, 76-78 SUNBIRD, 67-69 FIREBIRD.

GM PART #: 4566397

R-280..... GM Glove Box Door Stop Bumper





Over 40 Years of Manufacturing Excellence

ters Inc.

PRO SHOP

Series

Restoration

Series

PRO SHOP



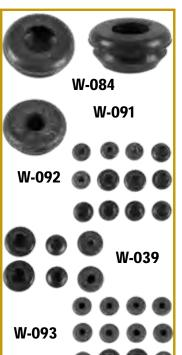
67-69 CONVERTIBLE REAR TOP FRAME TO BODY SEALS

SEALS PREVENT WATER DRAINAGE INTO REAR OF BODY AND TRUNK AREA. MOLDED RUBBER WITH STAMPED STEEL SPINE AS ORIGINAL. PACKAGED AS A PAIR WITH A COLOR LOGO HEADER CARD. 67-69 CAMARO, 67-69 FIREBIRD.

Officially Licensed GM Restoration Parts.

GM PART #: RH - 7645828, LH - 7645829

W-089 67-69 Convertible Frame To Body Seals, Pair



GM BODY PLUGS AND CAMARO & CHEVELLE SETSA

FAITHFUL REPRODUCTIONS INCLUDING CORRECT NUMERALS AND TEXT, HIGH QUALITY MATERIAL. PACKAGED WITH A COLOR LOGO HEADER CARD. 60-75 ALL. Officially Licensed GM Restoration Parts.

GM PART #: 4410574, 4802102

W-084 1" Rubber Body Plug, Pair

62-70 ALL. GM PART #: 4805844

W-091 3/4" Rubber Body Plug, Each W-091A 3/4" Rubber Body Plug, Bulk

12 PIECE BODY PLUG SET PACKAGED WITH A COLOR LOGO HEADER CARD FOR 67-68 F-BODY. TECHNICALLY CORRECT COMPONENTS.

W-092 67-68 F-Body Body Plug Set, 12 pcs

6 PIECE BODY PLUG SET PACKAGED WITH A COLOR LOGO HEADER CARD FOR 68-69 CHEVELLE. TECHNICALLY CORRECT COMPONENTS.

W-039..... 68-69 Chevelle Body Plug Set, 6 pcs

12 PIECE BODY PLUG SET PACKAGED WITH A COLOR LOGO HEADER CARD FOR 69 F-BODY. TECHNICALLY CORRECT COMPONENTS.

W-093 69 F-Body Body Plug Set, 12 pcs



VENT WINDOW RUN VERTICAL WEATHERSTRIP

SUPERIOR QUALITY MATERIALS AND WORKMANSHIP. TIPS MOLDED RHAND LH, ACCURATELY SIZED. EXACT FIT TO WINDOW CHANNEL. PACKAGED AS A RH AND LH PAIR WITH A COLOR LOGO HEADER CARD. 67 CAMARO, 67 FIREBIRD, 68 CHEVELLE. GM PART #: RH - 9708650, LH - 9708651

W-101...... Vent Window Run Vertical Weatherstrip, Pair

W-495R

QUARTER WINDOW MOLDING "U" CHANNEL SEAL

SEALS MAKE MOLDING ATTACHMENT TO QUARTER WINDOW GLASS EASY AND PROFESSIONAL. LENGTH SUPPLIED IS SUFFICIENT FOR BOTH RH & LH SIDE. PACKAGED WITH A COLOR LOGO HEADER CARD. 67-69 CAMARO, 67-69 FIREBIRD, 68-72 CHEVELLE, 68-72 TEMPEST/GTO, OTHERS. GM PART #: PART OF ASSEMBLY

W-495R..... 1/4 Window Molding "U" Channel Seal, 15.4" Length, Pair

Over 40 Years of Manufacturing Excellence Ualles Inc



69 CAMARO PACE CAR POSTERA

REPRODUCTION OF MAY 1969 ISSUE OF LIFE MAGAZINE CAMARO AD. FULL COLOR. 23" WIDE X 17 1/2" TALL. ROLLED AND PACKAGED IN TEMPLATE BOX.

W-159 69 Pace Car Poster







W-289C

69-72 CHEVY/GMC TRUCK CARGO LIGHT▲

HIGH QUALITY HEAVY CHROME PLATED DIE-CAST HOUSING, SOCKET/CONNECTOR, BULB, LENS, LENS GASKET AND SCREWS, CORRECT HOUSING TO CAB MOUNTING SPACERS. NEW REPRODUCTION CAB SEAL IS AN EXACT-FIT MOLDED REPRODUCTION OF ORIGINAL UNLIKE OTHERS. PACKAGED UNASSEMBLED IN A COLOR LOGO BOX. 69-72 CHEVY TRUCK.69-72 GMC TRUCK

Officially Licensed GM Restoration Parts.

W-289E Cargo Lamp Kit, Housing, Bulb, Lens,

Gasket, Screws, Cab Seal And Spacers

W-289B Cargo Lamp Lens Only

W-289A Cargo Lamp Housing With Socket Only

W-289G Cargo Lamp Housing To Cab Seal Only

W-289F Cargo Lamp Housing Mounting Spacers

W-289D Cargo Lamp Lens Screws Only, Pair

W-289C Cargo Lamp Lens Gasket Only









CORVETTE COWL INDUCTION HOOD SEALA

NEW REPRODUCTION OF ORIGINAL GM FACTORY SEALATA GREAT PRICE. WITH SOFTER. THICKER MATERIAL & CORRECT PROFILE AND ORIGINAL STYLE BLACK SEAM TAPE STRIP AS ORIGINAL. PACKAGED WITH A COLOR LOGO HEADER CARD.

73-75 CORVETTE. GM PART #: 3955231

W-267A 73-75 Corvette Hood to Flange Seal



61-72 FRONT WHEEL BEARING DUST CAPS

FAITHFUL STAMPED STEEL REPRODUCTION OF ORIGINAL WHEEL BEARING BUTTON STYLE DUST CAP. CADMIUM PLATED. PACKAGED AS A PAIR WITH A COLOR LOGO HEADER CARD OR BULK. 67-69 CAMARO, 64-68 CHEVY II, 69-72 NOVA, 64-72 CHEVELLE, 61-68 FULLSIZE CHEVY, 65-69 CORVAIR, 63-68 CORVETTE, 62-69 CHEVY TRUCK 1/2 TON, 67-69 FIREBIRD, 62-69 ALL PONTIAC, 70-72 TEMPEST/ GTO, 70-72 GRAND PRIX, 65-72 SKYLARK, 64-72 CUTLASS.

GM PART #: 3775190, 539153

W-087 Front Wheel Bearing Cap, Correct, Pair W-087A..... Front Wheel Bearing Cap, Each, Bulk



68-71 CORVETTE WIPER MOTOR RELAY

SUPERIOR REPRODUCTION. CORRECT STYLE ROUNDED CASE WITH STAMPED SCRIPT "DELCO REMY". MOUNTING BRACKET INCLUDES STAMPED "858" NUMERALS.

PACKAGED EACH IN A COLOR LOGO CHIPBOARD BOX. 68-71 CORVETTE.

Officially Licensed GM Restoration Parts.

GM PART #: 1115858

KV-858..... 68-71 Corvette Wiper Motor Relay





DEEP GROOVE ALTERNATOR PULLEYS

ACCURATE PLATED REPRODUCTION WITH STAMPED PART NUMBER.65-66 FULL SIZE CHEVY, 66 CHEVELLE, 67 CAMARO, 65-69 CORVETTE.

GM PART #: 3829387



W-644 65-69 Deep Groove Alternator Pulley

68-70 CAMARO, 68-70 CHEVELLE, AND 69-72 CORVETTE WITH SPECIAL/HI-PERF 396, 69 Z28 CAMARO, 69 FULL SIZE WITH SP/ HI-PERF 427, 71 Z-28, 68 FULL SIZE WITH 42 AMP ALT. ACCURATE PLATED REPRODUCTION WITHOUT A STAMPED PART NUMBER, AS ORIGINAL.

GM PART #: 1970831

W-645 68-72 Deep Groove Alternator Pulley

Over 40 Years of Manufacturing Excellence



CORVETTE WIPER DOOR ACTUATORS

EXACT REPRODUCTION VACUUM ACTUATOR WITH SHOW QUALITY, CORRECT PLATING. RUBBER END PLUG INCLUDED, ALSO AVAILABLE SEPARATELY. PACKAGED IN A COLOR LOGO BOX. 69 CORVETTE. Officially Licensed GM Restoration Parts.

GM PART #: 5638605

KV-597 69 Wiper Door Actuator, 5/16"

KV-597A.... Actuator Plug, Rubber

GM PART #: 5638483

KV-1051 Late 69 - Early 71 Corvette Wiper Door Actuator

GM PART #: 5638605

KV-1052 Late 71 - Early 72 Corvette Wiper Door Actuator



64-76 CORVETTE DOOR - SEAT KNOB

53-67 CORVETTE DOOR AND 65-76 SEAT KNOB SET. UNLIKE CHEAP PLASTIC KNOCK-OFFS, OURS ARE QUALITY DIE-CAST METAL WITH SHOW QUALITY TRIPLE CHROME PLATING AS ORIGINAL. PACKAGED WITH A COLOR LOGO HEADER CARD. GM PART #: 3846934

KV-007 Interior Knob, Chrome, Pair

TAIL LAMP HOUSING SEAL

PACKAGED WITH A COLOR LOGO HEADER CARD. IMPALA, CORVETTE.

KV-615 Molded Rubber Seal, Pair

58-59 & 61-67 TAIL LENS

PACKAGED WITH A COLOR LOGO HEADER CARD. IMPALA, CORVETTE. GM PART #: 5948772

KV-616 High Quality Red Lens, Each

58 & 63-66 BACK UP LENS A

PACKAGED WITH A COLOR LOGO HEADER CARD. 63-66 CORVETTE, 58 IMPALA.

KV-616C High Quality Clear Lens, Each

68-78 CORVETTE POWER WINDOW RELAY A

OE QUALITY POWER WINDOW RELAY. BRASS CONTACTS AND PHENOLIC STYLE INJECTION MOLDED BASE, UNLIKE OTHERS. PACKAGED IN A COLOR LOGO BOX.

68-78 CORVETTE

Officially Licensed GM Restoration Parts.

GM PART #: 7729602

KV-602 **68-78** Power Window Relay



PRO SHOP



NEW PARTS!	CONSOLE, ASSEMBLED127,129	G
NEW PARTS 2-19	CONVERTIBLE ONLY 114-119,242	GAS CAP
	CONVERTIBLE SEALS RR BODY 119,242	GAS PEDAL PAD
A	COOLING SYSTEM RELATED .17,175,238	GAS PEDAL SPRING & PIN
ACCELERATOR SUPPORT188	COVER, REAR AXLE	GASKETS, LAMP 44,46,49-50,54,245
ACCELERATOR LINKAGE185-188	COVER, CLUTCH ROD FIREWALL 183	
ACTUATOR, CAMARO RS70	COWL INDUCTION 190-193	GASKET, WINDOW HANDLE148
ACTUATOR, CORVETTE, WIPER245	CRANK CASE VENT ASSEMBLY 18,239	GAUGES8,120-125,168
AIR CLEANER		GLASS HARDWARE
	CROSSMEMBER, TRANS	14-15,21,82,84,86,91,94,96
AIR CLEANER DECAL	D	GLOVE BOX RELATED 161-162,170,241
AIR CONDITIONING RELAY	DASH BEZEL APPLIQUÉ 67,159	GM DOOR DECAL99,176
ALTERNATOR MOUNTING 210-212	DASH COMPONENTS 8-9,157, 159-173	GRAB BAR, DASH
ALTERNATOR PULLEY & NUT 220,244	DASH GRAB BAR RELATED166	GRILLE & MOLDINGS 20-22,25
ALTERNATOR FAN 18, 220	DASH PAD	GRILLE STIFFENER, 69 CAMARO27
AMP GAUGE, CONSOLE 121,123,124	DECALS	GUARDS, BUMPER
ARMREST BASE150-151		· · · · · · · · · · · · · · · · · · ·
ASHTRAY, REAR152	DIP STICKS & TUBES	Н
ASHTRAY, DASH	DISC BRAKE BACKING PLATES 221	HANDLE, DOOR INNER144-145
ASHTRAY, CONSOLE130,132	DOME LIGHT BASE, RELATED 154-155	HANDLE, VENT WINDOW
	DOOR PANEL EMBLEM150	HANDLE, WINDOW CRANK 146-148
ASTRO VENT 165, 167, 170	DOOR GLASS, HARDWARE 14-15,80-96	HEADER MOLDING, CONVERTIBLE 114
В	DOOR GLASS TRACKS 81-82,84-87-91	HEADLAMP BEZELS20-22,26-27
BACKUP LAMP HOUSINGS46	DOOR GLASS KIT89	HEADLAMP CAPSULE BUCKET28,70
BACKUP LENS 48,51	DOOR HANDLES, INNER144-145	
BALL, DASH VENT AIR165	DOOR HARDWARE .14-15,80,82-83,87-96,98	HEADLAMP HOUSINGS, RS70
BALL JOINT, OE STYLE224	DOOR HINGES 97,99-100	HEADLAMP SPRING & HARDWARE29
BATTERY JUNCTION BLOCK238		HEADLINER RELATED153-155
BELLCRANK ASSEMBLY200,202-203,206-207	DOOR JAMB VENT	HEATER BOX, FIREWALL COVER 174-175
· · · · · · · · · · · · · · · · · · ·	DOOR JAMB WELT RETAINERS 11,101	HEATER BOX,RELATED 13,174-175
BEZEL, DASH VENT165	DOOR LOCK STRIKER99	HEATER CONTROL 172-173
BEZEL, TAIL LAMP	DOOR OPEN MECHANISM 144-145	HEATER DELETE PLATES174
BEZEL, SIDE MARKER 52-53,109	DOOR PANEL TOP RAILS	HINGE ARM COVERS156
BLOW-OUT CLIPS, ROOFRAIL108, 113	DOOR RODS & LINKAGE . 83,90-91,93,96	HINGE PIN & BUSHING 96,99
BOLT, FRONT LOWER A-ARM236	DOOR STRIKER	HOOD CATCH & SUPPORT30-32
BOOT, SHIFTER 10,135,137-138	DUST CAP, WHEEL BEARING 238,244	HOOD HINGE
BRACKET, 67 DOOR PANEL	E	HOOD INSULATION CLIPS
BUMPER BRACE, TAILPAN41	ELBOW, VALVE COVER193	HOOD LOUVER34
BUMPER GUARDS42-43		HOOD RELEASE & SPRING
BUMPER RELATED35-43	EMBLEM, CONSOLE FORWARD 133	
BUMPERS, RUBBER 11,23,34-35,38,45,	EMBLEM, GLOVE BOX161	HOOD STOP BOLTS & BUMPERS34-35,241
	EMBLEMS, BODY58-63	HORN CAPS & MOUNT 140-143
BUSHING, TRANSMISION LINKAG 13,185	EMBLEMS, HORN140-141	HORN CONTACTS
DOUTHING, TRANSMICION EHVIRAC 15,105	EMBLEMS, SEAT156	HORSESHOE SHIFTERS182-183
	END LINK, SWAY BAR, OE STYLE224	HOSE KIT, RS
С	ENGINE BRACKETS210-213	HOUSING, CONSOLE 126,128
CABLE-A/T SHIFTER-REPRO 13,183	ENGINE CRANKCASE VENT ASSY.18,239	HOUSING SEALS 44,46,49-50,52-56
CABLE-A/T BRACKET 184,236	ENGINE LIFT BRACKETS	HOUSING, TAIL LAMP50
CAP, DISC CALIPER FITTING221	ENGINE FRAME MOUNTS 208-209	HOUSING, TAIL LAMP BACKING PLATE.51
CARGO LIGHT & SEAL, TRUCK243	ENGINE OIL DIP STICKS16	HOUSING, THERMOSTAT ALUMINUM 175
CARPET GUARD SCREWS157	EXHAUST HANGER PLATE	•
CENTER DASH PANEL 162-163		I
CHOKE COVER193	F	IDLER ARM, OE STYLE
CIRCUIT BOARD, INSTRUMENT 159	FAN SHROUD BRACKETS 17,238	IGNITION COIL BRACKET17,216
	FASTENER, FIREWALL PAD	IGNITION NUT160
CIRCUIT BREAKER	FENDER SUPPORT BARS	INNER DOOR HANDLE 144-145
CLIP, BATTERY CABLE	FERRULE, DASH KNOB165	INSTRUMENTS8,120-125,168
CLIP, CLUTCH PIVOT RETAINING200	FERRULE, INNER DOOR LOCK KNOB150	J
CLIP, CONVERTIBLE 116-117	FILLER PANELS-FRONT BUMPER35	JACK LOAD RESTS43
CLIP, DASH PAD 157,171	FILTER, IN-LINE VACUUM79	JUNCTION BLOCK
CLIP, HEADLINER BOW154	FIREWALL GUTTER31,236	
CLIP, PARKING BRAKE 222-223	FITTING, OIL LINE	K
CLIP, ROOFRAIL W/S BLOW-OUT 108,113	FLOOR BRACE, CONVERTIBLE119	KNOB, CORVETTE INNER245
CLIP, RS MOLDING 106-107	FORD	KNOB, HEADLAMP SWITCH 160,169
CLIP, SHOULDER BELT153		KNOB, HEATER CONTROL172
CLIP, WINDSHIELD, RR WINDOW 102-103	FORWARD CONSOLE PLATE 126,133	KNOB, SHIFTER
CLOCK, QUARTZ	FRAME SIDE BRACKET, CLUTCH15, 200-3, 206	KNOB, TURN SIGNAL
CLUTCH COMPONENTS 15,198-206	FUEL GAUGE, CENTER DASH168	KNOB, WIPER160,169,237
COIL BRACKET	FUEL GAUGE, CONSOLE 120-121,123-124	KNOBS, RADIO & DASH & VENT 160-161,
CONSOLE GAUGE	FUEL TANK ANTI-SQUEAK&STRAPS .179	
CONSOLE GAUGE	FUEL TANK FILLER NECK & CAP 178-179	164,169,172
GOINSOLE120-138	FUEL WARNING MODULE120	





L	Q	SPRING, HOOD
LENS, BACK-UP 48-51	QUARTER GLASS 84-85,108-109	SPRING, TRUNK L
LENS, CONSOLE 122,125,130-131,133-134	QUARTER PANEL MOLDING 2,6,109	STEERING COLUM
LENS, CORVETTE, IMPALA245	QUARTER PANEL RELATED. 230,233-234	STEERING COLUM
LENS, DOME	<u>_</u>	STEERING COUPL
	R	STRIKER, DOOR L
LENS, HEATER CONTROL 172-173	RADIATOR CAP238	STRIKER, 70-81 ST
LENS, PARK	RADIO RELATED 163-164,167,169	SUBFRAME BUSH
LENS SCREWS	REAR END COVER236	SUBFRAME CUSH
LENS, SHIFT PLATE 130-131,134	REAR VIEW MIRROR & SUPPORT 9	SUBFRAME REPAI
LENS, SIDE MARKER52-53	RELAY, COWL INDUCTION	SUPPORT, HOOD (
LENS TAIL LAMP51,54,245	RELAY, 67 RS	SUNVISOR SUPPO
LEVER, ACCELERATOR188	RELAY, AIR CONDITIONING	SUSPENSION, OE
LICENSE LAMP ASSEMBLY 55-56	RELAY, POWER WINDOW245	SWITCH, COWL IN
LICENSE PLATE BRACKET57	RETAINER, SEATBACK	SWITCH, HEADLAN
LID, AIR CLEANER 189,191	ROCKER DRAIN FLAP240	•
LIGHTER	ROD, GAS PEDAL	SWITCH, NEUTRAL
LINKAGE, NEUTRAL SAFETY198		SWITCH, POWER
LINKAGE, 4 SP BELLCRANK207	ROD, POWERGLIDE KICKDOWN 184	SWITCH RETAINER
LOUVER, HOOD	ROD, THROTTLE	
LOW FUEL WARNING MODULE120	ROD, LOCK OUT	TACHOMETER, 69
	ROOF DRIP MOLDING108,112	TAIL LAMP STUD A
M	ROOF DRIP CHANNEL 232, 235	TEMPERATURE GA
MOLDING FORD2-7	ROOF DRIP RELATED108,112-113,232,235	TEMPLATES
MOLDING, FRONT & REAR GLASS	ROOF PANEL MOLDING, 70-81112	TIE ROD, OE STYL
	ROSEWOOD DASH WOODGRAIN167	•
MOLDING, GRILLE 20-22,25	RS BODY MOLDINGS 106-107	TIMING CHAIN CO
MOLDING, LOWER BODY SPEAR 110	RS DOOR COVER, PLASTIC 23,71	TOOL, HANDLE RE
MOLDING, QTR WINDOW108-109	RS INNER DOOR, CHROME26,71	TOOL, HEADLINER
MOLDING, RALLYSPORT 106-107	RS DOOR MOLDING, 67-6823	TRANSMISION LIN
MOLDINGS, ROOFDRIP 108,112	RS PARK LAMP BRACKET & GROMMET47	TRUNK GUTTER
MOLDINGS, WHEEL WELL 18,110-111	RS RELAY BOARD	TRUNK SPRINGS.
MOUNTS, ENGINE FRAME208-209	RS RELAY VALVE, 68-69	TRUNK LATCH
·	RS SYSTEM COMPONENTS . 22-26,69-71	TRUNK WEATHER
N	RS SYSTEM KITS	TRUNK OPENING
NECK,FUEL FILLER		THROTTLE RODS.
NEUTRAL SAFETY SWITCH131,182	\$	
NUT, HEADLAMP SWITCH160	SCREWS, ARM REST 150-151	VACUUM ACTUATO
NUT,SCREW RADIO 163,167	SCREWS, LENS	VACUUM TANK, RS
NUT, WIPER SWITCH 160,237	SCREWS, STEERING WHEEL 143	VALVE, CHECK
0	SCREW SET, SUNVISOR155	·
OIL GAUGE, CONSOLE 120-121,123-124	SEAL, 68-72 SHIFTER	VALVE BODELAY
OIL UNIT FITTING	SEALS, CLUTCH FELT200	VALVE, RS RELAY
OIL LINE, FITTING	SEALS, CONV.REAR BODY 119,242	VENT, DASH AIR
ORNAMENT, SS HOOD	SEALS, QUARTER WINDOW "U" 240	VENT, DOOR JAME
OUTER DOOR HANDLE 93,98	SEAT BELT BOLTS	VENT WINDOW RE
P	SEAT EMBLEMS	VENT WINDOW HA
	SEAT PARTS	VOLT GAUGE
PACKAGE TRAY CORNERS	SEAT REPAIR SPRINGS	
	SHACKLE KIT, REAR LEAF SPRING229	WASHER BOTTLE
PARKING BRAKE CABLE & KIT223		WASHER NOZZLE.
PARKING BRAKE RELATED 222-223	SHIFT BALLS	WASHER NOZZLE,
PATCH, LOWER DOOR JAMB		WATER PUMP PULLY
PATCH, QUARTER PANEL INNER 234	SHIFT PLATES&EMBLEM 130,134,136-8	WEATHERSTRIP, 1
PEDAL PAD & TRIM 194-196	SHIFTER BOOT, MANUAL. 10,135,137-138	WEATHERSTRIP, T
PEDAL, AUTOMATIC197	SHIFTER BOOT RETAINER 10,135-138	·
PEDAL, BRAKE BUSHING197,199	SHIFTER CABLE A/T	WEATHERSTRIP,V
PEDAL, CLUTCH & BRAKE 198-199	SHIFTER CABLE BRACKET 184,236	WHEELWELL MOLI
PEDAL SUPPORT12	SHIFTER HANDLE, AUTOMATIC 183	WINDOW CRANK.
PISTON, 302 HYPEREUTECTIC 217	SHIFTER TUNNEL REPAIR PANEL182,232	WINDOW ROLLER
PLATE, CONSOLE FORWARD 126,133	SHIFTERS, AUTOMATIC	WINDOW RUN WE
PLUG, BODY	SHOCK, REAR MOUNTING PLATE234	WINDOW, SASH
PLUG, DOOR PANEL MOUNT151	SHOULDER BELT RETAINER SET153	WINDSHIELD MOL
PLUG WIRE, TOWER	SIDE MARKER BEZEL 52-53,109	WINDSHIELD SEA
POSTER	SIDE MARKER LENS & GASKET 52-53	WINDSHIELD STO
POWER STEERING BRACKETS . 211,213	SIDE PANEL BRACKET 12,152	WIPER KNOBS
P/STEERING DRIVE PULLEYS218-219	SOLENOID, COWL INDUCTION 192	WIPER MOTOR AR
PULLEYS, DEEP GROOVE 218-220, 244	SPEEDO CABLE & GROMMET181	WIPER NUT
PULLEYS, WITH AC	SPEEDOMETER	WIRING GUTTER,
1 OLLL 10, WIIII AO	-: === o= : = : : : : : : : : : : : : : : : :	

SPRING, HOOD. 30,32-33 SPRING, TRUNK LID .235 STEERING COLUMN COVER .170 STEERING COLUMN FLOOR BOOT .156 STEERING COUPLER REPAIR .239 STRIKER, DOOR LOCK .99 STRIKER, 70-81 STOP SWITCH .199 SUBFRAME BUSHINGS .227 SUBFRAME CUSHION .240 SUBFRAME REPAIR PLATES .221 SUPPORT, HOOD CATCH .32 SUNVISOR SUPPORTS .115,155 SUSPENSION, OE STYLE .224-229 SWITCH, COWL INDUCTION .192 SWITCH, HEADLAMP .79 SWITCH, NEUTRAL-BACK UP .131,182 SWITCH, POWER TOP .118 SWITCH RETAINERS .12,192
TACHOMETER, 69 CAMARO
V VACUUM ACTUATOR, RS
WASHER BOTTLE BRACKET, RS 237 WASHER NOZZLE, WINDSHIELD .15,237 WASHER NOZZLE, RS 78 WATER PUMP PULLY REINFORCEMENT .219 WEATHERSTRIP, 1/4 WINDOW 240 WEATHERSTRIP, TRUNK 231 WEATHERSTRIP, VENT WINDOW .80,,242 WHEELWELL MOLDINGS 110-111 WINDOW CRANK 146-148 WINDOW ROLLER81,84-85,87,92,98 WINDOW RUN WEATHER STRIP 242 WINDOW, SASH24,91 WINDSHIELD MOLDING CLIPS 102-103 WINDSHIELD SEAL101 WINDSHIELD STOPS101 WIPER KNOBS160,169,237 WIPER MOTOR ARM237 WIPER NOTOR ARM237 WIPER NOTOR ARM237 WIRING GUTTER, FIREWALL31,236 WOOD WHEEL MOUNT142-143

SPOILER, FRONT & REAR 176-177



Classic Headquarters - 99% of CHQ products are manufactured with our own proprietary tooling to ensure accurate, high quality products. All Classic Headquarters products are warranted for at least one year. Each is protectively and attractively packaged, most in our color logo boxes or bagged with photo quality color header cards. Each part is number and description labeled. Custom and logo labeling available. Authorized Dealers usually enjoy next day shipment of quality, high visibility products, competitive pricing, Volume Discounts and Free Freight on orders of \$2000 or more.

Classic Headquarters - supplying authentic, accurate reproductions to both the industries largest and the best local retailers for over 35 years.



A select line of high quality, accurate reproduction products for classic GM cars and trucks. Packaged in a logo box or with a high quality header card of distinctive design and colors. Nearly all Pro Shop Series products display the GM Restoration Parts emblem and carry at least a one year

manufacturer warranty from your customers date of purchase.





Numerous Classic Headquarters manufactured restoration products are Officially Licensed GM Restoration Parts. GM Restoration Parts logo is printed on all licensed product



WARNING - Products in this catalog can potentially expose you to chemicals including but not limited to lead, sulfer, nickel, chromium, vanadium, titainium, polyvinyl chloride and/or 4,4' - methylenebis, (2 chloroanaline) which are known to the State of California to cause cancer and birth defects or other reproductive harm.

For more information go to www.P65Warnings.ca.gov









800-441-3866

800-220-8340 Fax

----- Notes -----

800-441-3866	800-220-8340 Fax
No	tes

www.ClassicHQ.com



800-220-8340 Fax

----- Notes -----

800-441-3866	800-220-8340 Fax
No	tes